

Get Global FX Insights via email - click here



Global FX Insights

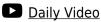
by LMAX Exchange Research & Analytics

Comprehensive daily market research and analytics, with insightful commentary and charts

Take this latest news out of China with a grain of salt • w wake-up call

he US Dollar is down across the board as the week gets set to wind down. Stocks are also down on the week, but have managed to recover a good chunk of the setbacks. Looking at the calendar for the day, we get German industrial production, monthly employment reports out of Canada and the US, and US Michigan confidence reads.

Technical highlights Daily Video

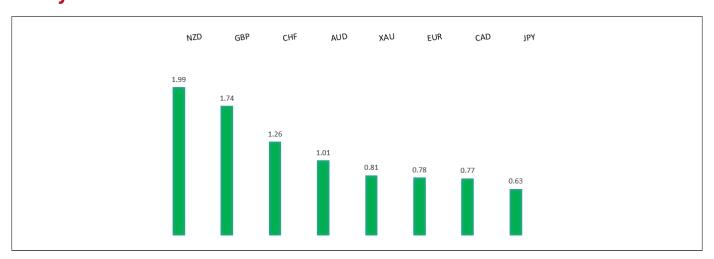


- EURUSD Next big move seen higher, not lower
- GBPUSD Pushes above weekly Ichimoku cloud
- <u>USDJPY</u> Bearish while below 110 barrier
- EURCHF Rallies should be well capped for now
- AUDUSD Signs of longer-term bottoming
- <u>USDCAD</u> Setbacks should find support into dips
- NZDUSD Making its way back to the topside
- <u>US SPX 500</u> Uptrend showing signs of exhaustion
- GOLD (spot) Room for another big push higher
- BTCUSD Constructive while above 6,000
- ETHUSD Solid support zone around 100

Fundamental highlights

- EURUSD German industrial production
- GBPUSD UK election positioning in the Pound
- <u>USDJPY</u> Yen continues to track sentiment flow
- EURCHF SNB faces tougher battle with Franc
- AUDUSD Aussie braces for US jobs data
- <u>USDCAD</u> Canada employment report on tap
- NZDUSD Kiwi outperforms on multiple boosts
- US SPX 500 Trade tension still expected to weigh
- GOLD (spot) Pick up in hard asset demand
- BTCUSD More institutional demand expected
- ETHUSD Ether exposed to traditional markets

5 Day Performance vs. US dollar



Suggested reading

- These Numbers Mean More to Markets Than U.S. Jobs, J. Authers, **Bloomberg** (December 6, 2019)
- Wild Swimming in the Outer Hebrides Waters, M. Dickie, **Financial Times** (December 6, 2019)

Page 1 of 13

EURUSD - technical overview

The downtrend off the 2018 high is looking exhausted and the prospect for a meaningful higher low is more compelling. A higher low is now sought out above the multi-year low from 2017, ahead of the next major upside extension. Only a weekly close back below 1.0800 would compromise this outlook. Back above 1.1412 will strengthen the view.



- R2 1.1180 21 October high Strong
- **R1 1.1117** 4 December high Medium
- **S1 1.0981** 29 November low Medium
- **S2 1.0941** 8 October low Strong

EURUSD - fundamental overview

Things have been quiet as far as Euro market drivers are concerned. Here are some of the latest developments out of the zone: Eurozone Q3 GDP came as expected at +0.2% QoQ, employment rose 0.1% vs +0.2% forecast, and October retail sales fell more than forecast. Germany October factory orders unexpectedly fell, and November Markit construction PMI came at 52.5 vs 51.5 in October. French labor unions in opposition to President Emmanuel Macron's 'top-to-bottom' pension system rebuilding plan extended transport and utilities strikes until Monday. Looking ahead, we get German industrial production, the monthly employment report out of the US, and Michigan sentiment.

EURUSD - Technical charts in detail

Watch now

GBPUSD - technical overview

The market has seen a recovery out from the lowest levels since 2016, with the price now pushing back above the weekly Ichimoku cloud to signal a bullish structural shift. Ultimately, only back below the 1.2500 handle would compromise the newly established constructive medium and longer-term outlook. Next key resistance comes in the form of the 2019 high from March around 1.3380.



- R2 1.3200 Figure Medium
- R1 1.3177 3 May high Strong
- **S1 1.3000** Psychological Medium
- **S2 1.2879** 29 November low Strong

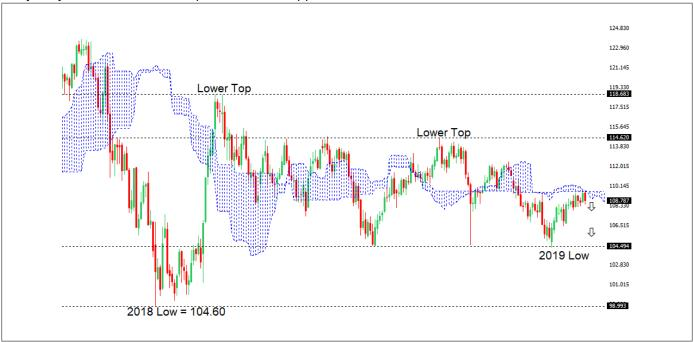
GBPUSD - fundamental overview

The Pound has continued to run higher, with the currency benefitting from growing market expectation for closure on Brexit, along with solid local data. Election polls have the ruling Conservatives well out in front with a commanding lead. UK PM Boris Johnson promised to deliver Brexit and a budget within 100 days of winning next week's election. Looking ahead, there's no first tier data out of the UK. The highlight of the day will be the monthly employment report out of the US.

Watch now

USDJPY - technical overview

Despite rally attempts, the longer-term downtrend remains firmly intact. Rallies should continue to be well capped below 110.00 on a monthly closes basis, with deeper setbacks anticipated towards a retest of the yearly low, below which exposes critical support in the form of the 2016 low at 99.00 further down.



- R2 110.00 Psychological Strong
- **R1 109.73** 2 December high Medium
- **S1 108.43** 4 December low Medium
- S2 108.24 14 November low Strong

USDJPY - fundamental overview

Japan PM Shinzo Abe announced a new YEN26 trillion stimulus package, which contains YEN13.2 trillion for fiscal measures and YEN9.4 trillion for 'actual fresh spending'. Finance Minister Taro Aso said he's 'hopeful the new stimulus package can boost GDP by 1.4%', and Economy Minister Yasutoshi Nishimura said the package 'is particularly focused on strengthening the country against natural disasters and speeding recovery from recent storms.' The BoJ's Harada said 'bold stimulus from the BoJ has improved Japan's economy and government finances', 'maintaining the current policy and waiting for inflation to pick up is the only choice,' and 'more easing could cause banks some problems.' Looking ahead, we get the monthly employment report out of the US, along with Michigan sentiment reads.

Watch now

EURCHF - technical overview

The market remains very well capped into offers and the medium-term picture continues to favour the downside. A break back above 1.1060 would be required to take the immediate pressure off the downside. Below 1.0800 exposes the 1.0600 area.



- R2 1.1173 2 July high Strong
- R1 1.1060 17 October high Medium
- **S1 1.0864** 14 November low Medium
- **S2 1.0811** 4 September/**2019 low** Strong

EURCHF - fundamental overview

The SNB remains uncomfortable with Franc appreciation and continues to remind the market it will need to be careful about any attempts at trying to force an appreciation in the currency. But the SNB will also need to be careful right now, as its strategy to weaken the Franc is facing headwinds from a less certain global outlook. Any signs of sustained risk liquidation, will likely invite a very large wave of demand for the Franc that will put the SNB in the more challenging position of needing to back up its talk with action, that ultimately, may not prove to be as effective as it once was, given where we're at in the monetary policy cycle.

AUDUSD - technical overview

The market has been under pressure over the past several months, but has also been well supported on dips. The price action suggests we could be seeing the formation of a major base, though it would take a clear break back above 0.7100 to strengthen this outlook. In the interim, look for setbacks to continue to be well supported above 0.6700 on a weekly close basis.



- **R2 0.6930** 31 October high Strong
- R1 0.6863 3 December high Medium
- **S1 0.6800** Figure Medium
- **S2 0.6754** 29 November low Strong

AUDUSD - fundamental overview

The Australian Dollar has stalled out, after initially being well bid in the aftermath of Tuesday's more upbeat communication from the RBA. But we've since seen softer Aussie GDP, trade data and retail sales, that are calling into question that outlook for RBA policy. Risk sentiment has also been compromised on account of trade tensions, yet another thorn at Aussie's side right now. Looking ahead, we get the monthly employment report out of the US, along with Michigan sentiment reads.

USDCAD - technical overview

The longer-term structure remains constructive, with dips expected to be well supported for renewed upside, eventually back above the 2018/multi-month high at 1.3665. At this point, only a weekly close below the psychological barrier at 1.3000 would compromise this outlook.



- R2 1.3328 20 November high Strong
- R1 1.3255 22 November low Medium
- **S1 1.3115** 5 November low Strong
- **S2 1.3000** Psychological Strong

USDCAD - fundamental overview

Thursday's Canada October trade deficit was less than forecast, and the November index came at 60.0 vs 48.2 in October. Bank of Canada Deputy Governor Timothy Lane said 'Fed expectations' are 'stabilizing' the Canadian Dollar, and the central bank didn't discuss an insurance interest rate cut at Wednesday's meeting since they'd 'already had that conversation' in prior meetings. WTI Crude Oil futures probed to a 2.5-month high before paring gains. Looking ahead, we get the monthly employment reports out of Canada and the US, along with Michigan sentiment reads.

NZDUSD - technical overview

Despite recent weakness, there's a case to be made for a meaningful bottom, with the market rallying out from longer-term cycle low area around 0.6200. As such, look for setbacks to be well supported in the days ahead, in anticipation of a continued recovery. Only a weekly close below 0.6200 would give reason for rethink. Back above 0.6500 strengthens the outlook and takes the immediate pressure off the downside.



- R2 0.6600 Figure Medium
- R1 0.6589 6 August high Strong
- **S1 0.6466** 4 November high Medium
- S2 0.6424 2 December low Strong

NZDUSD - fundamental overview

The New Zealand Dollar has been the standout outperformer over the past week, getting a boost from local data, government plans to spend more on infrastructure, and RBNZ Orr comments that the central bank is in a hold phase. We've also just heard from RBNZ Bascand who said the New Zealand economy looks close to a turning point. All of this demand comes despite added worry around the timing and prospect for a phase one trade deal between the US and China. Looking ahead, we get the monthly employment report out of the US, along with Michigan sentiment reads.

US SPX 500 - technical overview

There have been signs of a major longer term top, after an exceptional run over the past decade. Any rallies from here, are expected to be very well capped, in favour of renewed weakness targeting an eventual retest of strong longer-term previous resistance turned support in the form of the 2015 high at 2140. The initial level of major support comes in at 3070, with a break below to strengthen the outlook. A monthly close above 3200 would be required to compromise the outlook.



- R2 3200 Psychological Strong
- R1 3159 2 December/Record high Medium
- **S1 3070** 3 December low Medium
- **S2 3000** Psychological Strong

US SPX 500 - fundamental overview

Although we've seen the market extending to fresh record highs in 2019, with so little room for additional central bank accommodation, given an already depressed interest rate environment, the prospect for a meaningful extension of this record run, on easy money policy incentives, should no longer be as enticing to investors as it once was. Meanwhile, tension on the global trade front should continue to be a drag on investor sentiment despite any signs that would suggest otherwise. We recommend keeping a much closer eye on the equities to ten year yield comparative going forward, as the movement here is something that could be a major stress to the financial markets looking out.

GOLD (SPOT) - technical overview

The 2019 breakout above the 2016 high at 1375 was a significant development, and suggests the market is in the early stages of a bullish move that follows a multi-month consolidation. The next major level of resistance comes in around 1600, while in the interim, look for any setbacks to be well supported above 1400.



- R2 1558 4 September/2019 high Strong
- **R1 1536** 24 September high Medium
- **S1 1445** 12 November low Medium
- S2 1400 Psychological Strong

GOLD (SPOT) - fundamental overview

The yellow metal continues to be well supported on dips with solid demand from medium and longerterm accounts. These players are more concerned about exhausted monetary policy, extended global equities, political uncertainty, systemic risk and trade war threats. All of this should keep the commodity well supported, with many market participants also fleeing to the hard asset as the grand dichotomy of record high equities and record low yields comes to an unnerving climax.

BTCUSD - technical overview

The market continues to correct in the aftermath of a major surge in the second quarter of 2019. However, any setbacks should be very well supported in the 6,000 area, with an higher low sought out in favour of a bullish continuation back above the 2019 high and towards the record high from late 2017 further up. Ultimately, only a weekly close below 6,000 would compromise the constructive outlook.



- R2 10,468 26 October high Strong
- R1 8,806 11 October high Medium
- **S1 6,500** Psychological Strong
- **S2 5,755** Internal support/June 2018 Strong

BTCUSD - fundamental overview

Bitcoin is going through a period of technical adjustment after the fierce Q2 run up, though we anticipate continued demand from institutional players starved for yield in a world where global equities are increasingly vulnerable. Plenty of demand is reported on dips down towards \$6,000.

BTCUSD - Technical charts in detail

Watch now

ETHUSD - technical overview

The market is in the process of a major correction after a surge in the second quarter of 2019. Look for setbacks to be well supported above of previous resistance turned support at 100 on a weekly close basis, in favour of the next major higher low and bullish resumption back towards and through the 2019 high up at 363. Ultimately, only a weekly close below 100 would compromise the outlook.



- **R2 225** 19 September high Strong
- R1 200 Psychological Medium
- **S1 133** 25 November low Medium
- S2 102 6 February/2019 low Strong

ETHUSD - fundamental overview

Profit taking in the aftermath of the rapid Q2 appreciation has triggered a healthy period of correction and consolidation, while critique of the space from the likes of President Trump and Fed Chair Powell, along with worry associated with fallout in the global economy, are stories that could continue to keep the more risk correlated crypto asset weighed down into the end of the year. Risk off in the global economy is expected to result in ETH underperformance relative to Bitcoin.



Any opinions, news, research, analyses, prices or other information ("information") contained on this document, constitutes marketing communication and it has not been prepared in accordance with legal requirements designed to promote the independence of investment research. Further, the information contained within this Blog does not contain (and should not be construed as containing) investment advice or an investment recommendation, or an offer of, or solicitation for, a transaction in any financial instrument. LMAX Exchange has not verified the accuracy or basis-in-fact of any claim or statement made by any third parties as comments for every Blog entry.

LMAX Exchange will not accept liability for any loss or damage, including without limitation to, any loss of profit, which may arise directly or indirectly from use of or reliance on such information. No representation or warranty is given as to the accuracy or completeness of the above information. While the produced information was obtained from sources deemed to be reliable, LMAX Exchange does not provide any guarantees about the reliability of such sources. Consequently any person acting on it does so entirely at his or her own risk. It is not a place to slander, use unacceptable language or to promote LMAX Exchange or any other FX, Spread Betting and CFD provider and any such postings, excessive or unjust comments and attacks will not be allowed and will be removed from the site immediately.

LMAX Exchange will clearly identify and mark any content it publishes or that is approved by LMAX Exchange.

FX and CFDs are leveraged products that can result in losses exceeding your deposit. They are not suitable for everyone so please ensure you fully understand the risks involved. The information on this website is not directed at residents of the United States of America, Australia (we will only deal with Australian clients who are "wholesale clients" as defined under the Corporations Act 2001), Canada (although we may deal with Canadian residents who meet the "Permitted Client" criteria), Singapore or any other jurisdiction where FX trading and/or CFD trading is restricted or prohibited by local laws or regulations.