

24 January 2025

Weekly Focus

Sell the rumour, buy the fact?

It was a *sell the rumour, buy the fact* kind of week, apparently. The fears of Donald Trump imposing massive tariffs on his first day in office did not materialise, and markets cheered. With previous week's US inflation data also still providing solace, equity markets gained, S&P 500 made a new record-high, and the dollar retreated. Tech stocks got a fresh boost from Trump's announced Stargate AI venture, a USD 500 billion private-funded investment program aiming to ensure "the future of technology" in the US. A bit paradoxically, considering the massive number of components the projects will need, the program will further underpin US reliance on Taiwan for chips and other critical inputs.

With regards to Trump's economic policies – tariffs or taxes – we did not get much wiser this week. Thus far, Trump has announced a likely 10% increase to tariffs against China but added he would "rather not use it", and 25% tariffs for Canada and Mexico, in line with his campaign promises. We believe more tariff hikes are in the pipeline, but in the absence of tax cuts, we think the inflationary impact from tariffs alone in the US would be short-lived. Higher prices would dampen consumption, while structural growth is set to slow down in sync with lower immigration and decelerating labour force growth.

With this in mind and considering that lending data points to US interest rates being above neutral, we think the Fed can afford to resume cutting rates in March. However, next week we expect them to pause. As this is also what the market expects, and we expect no strong forward guidance from Powell, we think market reaction will be limited. All eyes remain on Trump, read more on *Research US: Fed preview – Not stealing the spotlight*, 23 January.

If December rate moves by the Fed and the ECB were essentially a coin-toss, this time around markets have a strong conviction on both. For the ECB meeting next week, we and the consensus expect a 25bp cut. But similar to our Fed call, our expected ECB rate path diverges from market expectations. Markets expect ECB policy rate to land at 2%, we expect two more cuts, and policy rate to reach 1.5% by September. Euro area PMIs provided some relief in December, and hard data from the labour market remains strong. However, soft indicators paint a weaker picture, and we expect wage growth to moderate further, leaving room for the ECB to adjust rates significantly lower. Read more on *Flash: ECB preview – No new signals*, 23 January.

This week's central bank meetings provided no surprises. Norges Bank kept rates unchanged at 4.5% and firmly guided towards a March cut. The Bank of Japan hiked its policy rate by 0.25% to 0.50% as expected. Recent USD depreciation has been a relief for Japanese authorities and enabled a long-anticipated cut.

Next week, central bank meetings aside, we get a flurry of interesting data releases from the euro area: German Ifo index on Monday, and GDP country data on Thursday. On Thursday, we get euro area Q4 flash GDP data and January flash inflation from Spain (ahead of German and French figures on Friday, and the EA release the week after). In the US, Tuesday brings January durable goods orders ahead of Q4 GDP release on Thursday and PCE inflation on Friday.

Key global views

- Outlook for slightly higher growth in Europe and China, slightly lower in the US
- Political uncertainty has limited short-term effect
- The Fed and the ECB to cut further but at different paces

Key market movers

- Monday: German Ifo index
- Tuesday: US durable goods and consumer confidence
- Wednesday: Riksbank, BoC and FOMC meetings
- Thursday: ECB meeting, EA and US GDP
- Friday: Japan CPI, US PCE inflation

Selected reading from Danske Bank

- Research US: Fed preview Not stealing the spotlight, 23 January
- Flash: ECB Preview No new signals, 23 January
- Reading the Markets USD Lukewarm inauguration, 21 January
- FX forecast update Room for a near-term USD setback, 17 January

Editor

Senior Analyst

Antti Ilvonen +358 445 180 297 antti.ilvonen@danskebank.com

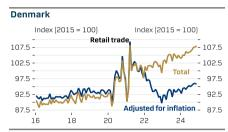
Scandi market movers

- In Denmark, we will receive <u>retail trade index</u> for December on Monday. According to our own Spending Monitor, retail spending increased by 0.3% in real terms in December compared to the same month last year. This marks a continuation of the spending increase observed in October and November, following a weak six months. See Spending Monitor Spending Monitor Pickup in spending continues, but lacklustre holiday spending in retail, 10 January.
- In Sweden, Riksbank is expected to cut the repo rate by 25bp to 2.25% on 29 January as most board members have expressed a willingness to "go early" rather than wait until the next meeting in March. The current Riksbank repo rate forecast suggests that this will be the final step to what it perceives as "neutral". Note that this is a small meeting without new forecasts but including a press conference. In our view, Riksbank is a tad too hawkish. We see a slight downside to the repo rate as we expect core inflation to undershoot Riksbank's forecast. Moreover, we believe the "neutral" repo rate is quite a bit lower than envisaged by the Riksbank. Hence, at this instance we expect Riksbank to cut by 25bp again in May. There should be no change to the current QT program.

There is a lot of data out this week, the most prominent being the $\underline{O3}$ GDP indicator. Note that this is often referred to as a "preliminary" estimate, however, it is an indicator based on a much smaller set of indicators than the National Accounts (NA) data. Throughout 2024 the quarterly GDP indicator showed a much weaker development than the actual GDP did (see chart), so we take it with a pinch of salt. We forecast the GDP indicator to print +0.3% q/q |1.2% y/y (however, in reality this is our forecast for NA GDP which is due by the end of February).

• As real wage growth is improving and the headwind from higher rates is fading, private consumption in Norway was expected to recover towards the end of last year. To be sure, the start to Q4 was solid but that came after a significant drop in June, so the level of retail sales in November was roughly in line with January. There have been mixed signals from the Christmas shopping, but our best guess is that retail sales dropped marginally, around -0.2% m/m. The labour market seems to have remained tight into 2025, and we expect the unemployment rate to be unchanged at 2.1%, seasonally adjusted. We will also keep an eye on the number of new vacancies as a signal of labour demand. For the last year, the Beveridge-curve seems to have shifted back inwards, which could signal that the worst mismatch problems are behind us.

Real retail trade has caught up to pre-Covid levels, but still lacks behind 2020 and 2021 levels



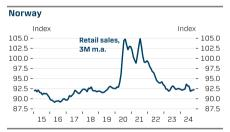
Source: Statistics Denmark, Macrobond, Danske Bank

The indicator has underestimated actual growth



Source: Statistics Sweden, Macrobond, Danske

Retail sales basically flat for more than a year



Source: Statistics Norway, Macrobond, Danske Bank

Scandi Update

Denmark - Small increase in consumer confidence in line with expectations

Danish consumer confidence increased from -13.3 in December to -11.7 in January, in line with our expectations. The increase was largely driven by an improvement in Danish consumers' assessment of their current economic situation, while the view of the Danish economy was largely unchanged. Despite the increase from December to January, weak consumer confidence still reflects that Danes consider both their own and Denmark's economic situation to be worse than a year ago and that they expect their situation to worsen a year from now. We do not share consumers' very bleak outlook for the Danish economy, as we see solid growth and a labour market where more and more people are getting jobs. and real wages continue to rise. However, there is uncertainty, particularly internationally, which is likely what Danes are reacting to.

Payrolls increased by 2,700 (+0.1%) in November after adjustment for seasonal effects. The increase was mainly driven by hirings in private businesses and organisations and was broadly based across sectors. Though the release also brings a downward revision of 800 employees in October, the indicator overall still tells the story of a robust labour market. With the release, the total number of wage earners increased by 29,600 (+1.0%) from November 2023 to November 2024. We expect the growth in payrolls to flatten in 2025.

The business sentiment indicator for January fell to its the lowest level since August 2024 but remains significantly higher compared to the same month last year. The decrease was driven primarily by a substantial decline in sentiment within retail businesses. Keep in mind that these figures are not seasonally adjusted, which could affect their interpretation. While overall sentiment dropped, sentiment within manufacturing increased, making it unlikely that the decrease stems from a reaction to recent comments made by President Donald Trump.

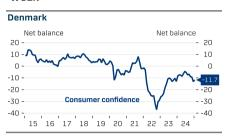
Sweden - Unemployment and PPI

Swedish unemployment for December was 8.5% (SA), which was expected (prior 8.3%). Swedish PPI increased to 2.0% y/y from 0.3% in November and declined monthly from 3.1% to 0.1%. This is the last data the Riksbank will receive before the decision next week.

Norway - Norges Bank on hold, signals a cut in March

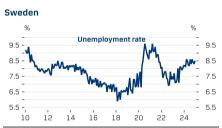
As expected, Norges Bank kept the policy rate unchanged at 4.5% and signaled that the rate will 'most likely' be reduced in March. From the press statement and the press conference we would highlight four points: (i) there is a need for lower interest rates in Norway (ii) housing price growth is not a factor for monetary policy right now (iii) it is uncertain how higher tariffs will affect price developments in Norway (iv) there have been both upside and downside contributions to the interest rate path since December. So, the message was clearly more balanced than most analysts seemed to expect.

Danish consumer confidence still weak



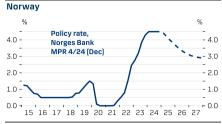
Source: Statistics Denmark, Macrobond, Danske Bank

Sweden's unemployment rate



Source: Statistics Sweden, Macrobond, Danske Bank

NB expects lower rates going forward



Source: Norges Bank, Macrobond, Danske Bank

Calendar - 27-31 January 2025

ionday, Ja	anuary	27, 2025		Period	Danske Bank	Consensus	Previous
	USD	Building permits, final	1000 (m/m)	Dec			1483.0 (-0.7
2:30	CNY	Industrial profits	y/y	Dec			-7.3%
2:30	CNY	Industrial profits	y/y	Dec			-7.3%
2:30	CNY	PMI manufacturing	Index	Jan		50.1	50.1
2:30	CNY	PMI non-manufacturing	Index	Jan		52.0	52.2
2:30	CNY	PMI manufacturing	Index	Jan		50.1	50.1
2:30	CNY	PMI non-manufacturing	Index	Jan		52.2	52.2
6:00	JPY	_	Index	Nov		JL.L	107.0
		Leading economic index, final					
8:00	SEK	Trade balance	SEK bn	Dec			7.2
8:00	DKK	Retail sales	m/m y/y	Dec			-0.2% 3.49
10:00	DEM	IFO - business climate	Index	Jan		84.6	84.7
10:00	DEM	IFO - current assessment	Index	Jan		85.2	85.1
10:00	DEM	IFO - expectations	Index	Jan		84.2	84.4
16:00	USD	New home sales	1000 (m/m)	Dec		670	664.0 (5.9%
Jesday, Ja	anuary	28, 2025		Period	Danske Bank	Consensus	Previous
8:00	NOK	Retail sales, s.a.	m/m	Dec	-0.2%		0.3%
8:45	FRF	Consumer confidence	Index	Jan		90.0	89.0
12:00	EUR	Ireland, GDP, preliminary	q/qly/y	4th quarter		56.6	3.5% 2.9%
14:00	HUF		4/ 41y/ y %	-til qual tel	6.5%	6.5%	6.5%
		Central Bank of Hungary rate decision		Des	6.5%	6.3%	
14:30	USD	Core capital goods orders, preliminary	%	Dec			0.4%
15:00	USD	FHFA house price index	m/m	Nov			0.4%
16:00	USD	Conference Board consumer confidence	Index	Jan		105.6	104.7
/ednesda	ay, Jan	uary 29, 2025		Period	Danske Bank	Consensus	Previous
1:30	AUD	CPI	q/qly/y	4th quarter		0.3% 2.5%	0.2% 2.89
6:00	JPY	Consumer confidence	Index	Jan		36.5	36.2
8:00	SEK	Household lending	y/y	Dec			1.6%
9:00	ESP	GDP, preliminary	q/q y/y	4th quarter		0.6% 3.2%	0.8% 3.3%
9:30	SEK	Riksbank, rate decision	4/ 419/ y %	-til qual tol	2.25%	2.25%	2.5%
				D	E.EJ%		
10:00	EUR	Money supply (M3)	y/y	Dec		4.0%	3.8%
10:00	EUR	Loans to households (adj. for sales and sec.)	%	Dec		4.0%	3.8%
10:00	EUR	Loans to NFCs (adj. for sales and sec.)	%	Dec		4.0%	3.8%
14:30	USD	Advance goods trade balance	USD bn	Dec		-105.5	-102.9
14.50		5					
15:45	CAD	Bank of Canada rate decision	%		3.0%	3.0%	3.25%
	CAD USD	-	% K		3.0%	3.0%	3.25% -1017
15:45		Bank of Canada rate decision			3.0% 4.5%	3.0% 4.5%	
15:45 16:30 20:00	USD USD	Bank of Canada rate decision DOE U.S. crude oil inventories	К	Period			-1017
15:45 16:30 20:00 nursday,	usd usd Januar	Bank of Canada rate decision DOE U.S. crude oil inventories FOMC meeting y 30, 2025	K %		4.5%	4.5% Consensus	-1017 4.5% Previous
15:45 16:30 20:00 nursday, c	USD USD Janua r FRF	Bank of Canada rate decision DOE U.S. crude oil inventories FOMC meeting y 30, 2025 Household consumption	K % m/m y/y	Dec	4.5%	4.5% Consensus 0.1% 0.2%	-1017 4.5% Previous 0.3% 0.3%
15:45 16:30 20:00 nursday, • 7:30 7:30	USD USD Janua r FRF FRF	Bank of Canada rate decision DOE U.S. crude oil inventories FOMC meeting y 30, 2025 Household consumption GDP, preliminary	K % m/m y/y q/qly/y	Dec 4th quarter	4.5%	4.5% Consensus	-1017 4.5% Previous 0.3% 0.3% 0.4% 1.29
15:45 16:30 20:00 nursday, c 7:30 7:30 8:00	USD USD Januar FRF FRF SEK	Bank of Canada rate decision DOE U.S. crude oil inventories FOMC meeting y 30, 2025 Household consumption GDP, preliminary Retail sales s.a.	K % m/mly/y q/qly/y m/mly/y	Dec 4th quarter Dec	4.5%	4.5% Consensus 0.1% 0.2%	-1017 4.5% Previous 0.3% 0.3% 0.4% 1.2% -0.2% 1.6%
15:45 16:30 20:00 nursday, 2 7:30 7:30 8:00	USD USD Januar FRF FRF SEK SEK	Bank of Canada rate decision DOE U.S. crude oil inventories FOMC meeting y 30, 2025 Household consumption GDP, preliminary Retail sales s.a. Wages (blue collars/white collars)	K % m/mly/y q/qly/y m/mly/y y/y	Dec 4th quarter Dec Nov	4.5%	4.5% Consensus 0.1% 0.2%	-1017 4.5% Previous 0.3% 0.39 0.4% 1.29 -0.2% 1.69 4.3%
15:45 16:30 20:00 nursday, 2 7:30 7:30 8:00 8:00	USD USD Januar FRF FRF SEK SEK NOK	Bank of Canada rate decision DOE U.S. crude oil inventories FOMC meeting y 30, 2025 Household consumption GDP, preliminary Retail sales s.a.	K % m/mly/y q/qly/y m/mly/y y/y y/y	Dec 4th quarter Dec	4.5%	4.5% Consensus 0.1% 0.2%	-1017 4.5% Previous 0.3% 0.3% 0.4% 1.29 -0.2% 1.60 4.3% 3.6%
15:45 16:30 20:00 nursday, 2 7:30 7:30 8:00	USD USD Januar FRF FRF SEK SEK	Bank of Canada rate decision DOE U.S. crude oil inventories FOMC meeting y 30, 2025 Household consumption GDP, preliminary Retail sales s.a. Wages (blue collars/white collars)	K % m/mly/y q/qly/y m/mly/y y/y	Dec 4th quarter Dec Nov	4.5%	4.5% Consensus 0.1% 0.2%	-1017 4.5% Previous 0.3% 0.39 0.4% 1.29 -0.2% 1.69 4.3%
15:45 16:30 20:00 nursday, 2 7:30 7:30 8:00 8:00	USD USD Januar FRF FRF SEK SEK NOK	Bank of Canada rate decision DOE U.S. crude oil inventories FOMC meeting y 30, 2025 Household consumption GDP, preliminary Retail sales s.a. Wages (blue collars/white collars) Credit indicator (C2)	K % m/mly/y q/qly/y m/mly/y y/y y/y	Dec 4th quarter Dec Nov Dec	4.5%	4.5% Consensus 0.1% 0.2%	-1017 4.5% Previous 0.3% 0.3% 0.4% 1.29 -0.2% 1.69 4.3% 3.6%
15:45 16:30 20:00 nursday, 2 7:30 7:30 8:00 8:00 8:00	USD USD Januar FRF FRF SEK SEK NOK DKK	Bank of Canada rate decision DOE U.S. crude oil inventories FOMC meeting y 30, 2025 Household consumption GDP, preliminary Retail sales s.a. Wages (blue collars/white collars) Credit indicator (C2) Gross unemployment s.a.	K % m/mly/y q/qly/y m/mly/y y/y y/y K [%]	Dec 4th quarter Dec Nov Dec	4.5%	4.5% Consensus 0.1% 0.2%	-1017 4.5% Previous 0.3% 0.3% 0.4% 1.29 -0.2% 1.69 4.3% 3.6% 2.9%
15:45 16:30 20:00 nursday, c 7:30 7:30 8:00 8:00 8:00 8:00 9:00	USD USD Januar FRF FRF SEK SEK NOK DKK SEK	Bank of Canada rate decision DOE U.S. crude oil inventories FOMC meeting y 30, 2025 Household consumption GDP, preliminary Retail sales s.a. Wages (blue collars/white collars) Credit indicator (C2) Gross unemployment s.a. Consumer confidence	K % m/mly/y q/qly/y m/mly/y y/y y/y K [%] Index	Dec 4th quarter Dec Nov Dec Dec Jan	4.5%	4.5% Consensus 0.1% 0.2%	-1017 4.5% Previous 0.3%[0.39 0.4%]1.29 -0.2%[1.69 4.3% 3.6% 2.9% 96.7
15:45 16:30 20:00 nursday, c 7:30 7:30 8:00 8:00 8:00 8:00 9:00 9:00	USD USD Januar FRF FRF SEK SEK NOK DKK SEK SEK	Bank of Canada rate decision DOE U.S. crude oil inventories FOMC meeting y 30, 2025 Household consumption GDP, preliminary Retail sales s.a. Wages (blue collars/white collars) Credit indicator (C2) Gross unemployment s.a. Consumer confidence Economic Tendency Survey	K % m/mly/y q/qly/y m/mly/y y/y K [%] Index Index	Dec 4th quarter Dec Nov Dec Dec Jan Jan	4.5%	4.5% Consensus 0.1% 0.2%	-1017 4.5% Previous 0.3% 0.39 0.4% 1.29 -0.2% 1.61 4.3% 3.6% 2.9% 96.7 97.5 96.5
15:45 16:30 20:00 nursday, v 7:30 7:30 8:00 8:00 8:00 9:00 9:00 9:00	USD USD Januar FRF FRF SEK SEK NOK DKK SEK SEK SEK SEK SEK	Bank of Canada rate decision DOE U.S. crude oil inventories FOMC meeting y 30, 2025 Household consumption GDP, preliminary Retail sales s.a. Wages (blue collars/white collars) Credit indicator (C2) Gross unemployment s.a. Consumer confidence Economic Tendency Survey Manufacturing confidence HICP, preliminary	K % m/mly/y q/qly/y m/mly/y y/y y/y K [%] Index Index Index m/mly/y	Dec 4th quarter Dec Nov Dec Dec Jan Jan Jan Jan	4.5%	4.5% Consensus 0.1% 0.2% 0.0% 0.7%	-1017 4.5% Previous 0.3% 0.39 0.4% 1.29 -0.2% 1.6* 4.3% 3.6% 2.9% 96.7 97.5 96.5 0.4% 2.8%
15:45 16:30 20:00 10ursday, 2 7:30 7:30 8:00 8:00 8:00 8:00 9:00 9:00 9:00 9:0	USD USD Januar FRF FRF SEK SEK NOK DKK SEK SEK SEK SEK SEK CHF	Bank of Canada rate decision DOE U.S. crude oil inventories FOMC meeting y 30, 2025 Household consumption GDP, preliminary Retail sales s.a. Wages (blue collars/white collars) Credit indicator (C2) Gross unemployment s.a. Consumer confidence Economic Tendency Survey Manufacturing confidence HICP, preliminary KOF leading indicator	K % m/mly/y q/qly/y m/mly/y y/y y/y K [%] Index Index Index m/mly/y Index	Dec 4th quarter Dec Nov Dec Dec Jan Jan Jan Jan Jan	4.5%	4.5% Consensus 0.1% 0.2% 0.0% 0.7% -0.5% 2.7% 100.4	-1017 4.5% Previous 0.3% 0.39 0.4% 1.29 -0.2% 1.69 4.3% 3.6% 2.9% 96.7 97.5 96.5 0.4% 2.89 99.5
15:45 16:30 20:00 TURSDAY, 2 7:30 8:00 8:00 8:00 8:00 9:00 9:00 9:00 9:00 9:00 9:00	USD USD Januar FRF FRF SEK SEK NOK DKK SEK SEK SEK CHF DEM	Bank of Canada rate decision DOE U.S. crude oil inventories FOMC meeting y 30, 2025 Household consumption GDP, preliminary Retail sales s.a. Wages (blue collars/white collars) Credit indicator (C2) Gross unemployment s.a. Consumer confidence Economic Tendency Survey Manufacturing confidence HICP, preliminary KOF leading indicator GDP, preliminary	K % m/mly/y q/qly/y m/mly/y y/y y/y K [%] Index Index Index m/mly/y Index q/qly/y	Dec 4th quarter Dec Nov Dec Dec Jan Jan Jan Jan Jan Ath quarter	4.5%	4.5% Consensus 0.1% 0.2% 0.0% 0.7% -0.5% 2.7% 100.4 -0.1% -0.1%	-1017 4.5% Previous 0.3% 0.39 0.4% 1.29 -0.2% 1.6* 4.3% 3.6% 2.9% 96.7 97.5 96.5 0.4% 2.8% 99.5 0.1% -0.38
15:45 16:30 20:00 nursday, 7:30 7:30 8:00 8:00 8:00 8:00 9:00 9:00 9:00 9:00 9:00 10:00	USD USD Januar FRF FRF SEK SEK NOK DKK SEK SEK SEK SEK CHF DEM	Bank of Canada rate decision DOE U.S. crude oil inventories FOMC meeting y 30, 2025 Household consumption GDP, preliminary Retail sales s.a. Wages (blue collars/white collars) Credit indicator (C2) Gross unemployment s.a. Consumer confidence Economic Tendency Survey Manufacturing confidence HICP, preliminary KOF leading indicator GDP, preliminary GDP, preliminary	K % m/mly/y q/qly/y m/mly/y y/y y/y K [%] Index Index Index q/qly/y	Dec 4th quarter Dec Nov Dec Dec Jan Jan Jan Jan Jah Ath quarter 4th quarter	4.5%	4.5% Consensus 0.1% 0.2% 0.0% 0.7% -0.5% 2.7% 100.4	-1017 4.5% Previous 0.3% 0.39 0.4% 1.29 -0.2% 1.69 4.3% 3.6% 2.9% 96.7 97.5 96.5 0.4% 2.89 99.5 0.1% -0.39
15:45 16:30 20:00 nursday, c 7:30 8:00 8:00 8:00 9:00 9:00 9:00 9:00 9:00 9:00 10:00 10:00	USD USD USD Januar FRF FRF SEK SEK NOK DKK SEK SEK SEK SEK SEK SEK ITL EUR	Bank of Canada rate decision DOE U.S. crude oil inventories FOMC meeting y 30, 2025 Household consumption GDP, preliminary Retail sales s.a. Wages (blue collars/white collars) Credit indicator (C2) Gross unemployment s.a. Consumer confidence Economic Tendency Survey Manufacturing confidence HICP, preliminary KOF leading indicator GDP, preliminary GDP, preliminary Portugal, GDP, preliminary	K % m/mly/y q/qly/y m/mly/y y/y K [%] Index Index Index q/qly/y q/qly/y	Dec 4th quarter Dec Nov Dec Dec Jan Jan Jan Jan Jan 4th quarter 4th quarter	4.5% Danske Bank	4.5% Consensus 0.1% 0.2% 0.0% 0.7% -0.5% 2.7% 100.4 -0.1% -0.1% 0.2% 0.6%	-1017 4.5% Previous 0.3%[0.39 0.4%[1.29 -0.2%[1.65] 4.3% 3.6% 2.9% 96.7 97.5 96.5 0.4%[2.89 99.5 0.1%[-0.35] 0.0%[0.49 0.2%[1.99]
15:45 16:30 20:00 nursday, c 7:30 8:00 8:00 8:00 9:00 9:00 9:00 9:00 9:00 10:00 10:00 11:00	USD USD Janual FRF FRF SEK SEK NOK DKK SEK SEK SEK CHF DEM ITL EUR EUR	Bank of Canada rate decision DOE U.S. crude oil inventories FOMC meeting y 30, 2025 Household consumption GDP, preliminary Retail sales s.a. Wages (blue collars/white collars) Credit indicator (C2) Gross unemployment s.a. Consumer confidence Economic Tendency Survey Manufacturing confidence HICP, preliminary KOF leading indicator GDP, preliminary GDP, preliminary Portugal, GDP, preliminary Unemployment	K % m/mly/y q/qly/y m/mly/y y/y y/y K [%] Index Index Index q/qly/y q/qly/y q/qly/y %	Dec 4th quarter Dec Nov Dec Dec Jan Jan Jan Jan Jan 4th quarter 4th quarter 4th quarter	4.5%	4.5% Consensus 0.1% 0.2% 0.0% 0.7% -0.5% 2.7% 100.4 -0.1% -0.1% 0.2% 0.6% 6.3%	-1017 4.5% Previous 0.3% 0.3° 0.4% 1.2° -0.2% 1.6° 4.3% 3.6% 2.9% 96.7 97.5 96.5 0.4% 2.8° 99.5 0.1% -0.3° 0.0% 0.4° 0.2% 1.9° 6.3%
15:45 16:30 20:00 nursday, c 7:30 7:30 8:00 8:00 8:00 9:00 9:00 9:00 9:00 9:00 10:00 10:00 11:00 11:00	USD USD USD FRF FRF SEK SEK NOK DKK SEK SEK CHF DEM ITL EUR EUR EUR	Bank of Canada rate decision DOE U.S. crude oil inventories FOMC meeting y 30, 2025 Household consumption GDP, preliminary Retail sales s.a. Wages (blue collars/white collars) Credit indicator (C2) Gross unemployment s.a. Consumer confidence Economic Tendency Survey Manufacturing confidence HICP, preliminary KOF leading indicator GDP, preliminary GDP, preliminary Portugal, GDP, preliminary Unemployment Industrial confidence	K % m/mly/y q/qly/y m/mly/y y/y K [%] Index Index Index q/qly/y q/qly/y q/qly/y q/qly/y % Net bal.	Dec 4th quarter Dec Nov Dec Dec Jan Jan Jan Jan 4th quarter 4th quarter 4th quarter Dec Jan	4.5% Danske Bank	4.5% Consensus 0.1% 0.2% 0.0% 0.7% -0.5% 2.7% 100.4 -0.1% -0.1% 0.2% 0.6% 6.3% -13.5	-1017 4.5% Previous 0.3% 0.39 0.4% 1.29 -0.2% 1.6' 4.3% 3.6% 96.7 97.5 96.5 0.4% 2.89 99.5 0.1% -0.3' 0.0% 0.49 0.2% 1.99 6.3%
15:45 16:30 20:00 nursday. • 7:30 8:00 8:00 8:00 9:00 9:00 9:00 9:00 9:00 10:00 10:30 11:00 11:00	USD USD USD Januar FRF FRF SEK SEK DKK SEK SEK SEK SEK ESP CHF DEM ITL EUR EUR EUR EUR	Bank of Canada rate decision DOE U.S. crude oil inventories FOMC meeting y 30, 2025 Household consumption GDP, preliminary Retail sales s.a. Wages (blue collars/white collars) Credit indicator (C2) Gross unemployment s.a. Consumer confidence Economic Tendency Survey Manufacturing confidence HICP, preliminary KOF leading indicator GDP, preliminary GDP, preliminary Portugal, GDP, preliminary Unemployment	K % m/mly/y q/qly/y m/mly/y y/y K [%] Index Index Index q/qly/y q/qly/y q/qly/y % Net bal.	Dec 4th quarter Dec Nov Dec Dec Jan Jan Jan Jan Jan 4th quarter 4th quarter 4th quarter	4.5% Danske Bank	4.5% Consensus 0.1% 0.2% 0.0% 0.7% -0.5% 2.7% 100.4 -0.1% -0.1% 0.2% 0.6% 6.3%	-1017 4.5% Previous 0.3% 0.39 0.4% 1.29 -0.2% 1.61 4.3% 3.6% 96.7 97.5 96.5 0.4% 2.89 99.5 0.1% -0.33 0.0% 0.49 0.2% 1.99 6.3% -14.1
15:45 16:30 20:00 nursday, c 7:30 7:30 8:00 8:00 8:00 9:00 9:00 9:00 9:00 9:00 10:00 10:00 11:00 11:00	USD USD USD FRF FRF SEK SEK NOK DKK SEK SEK CHF DEM ITL EUR EUR EUR	Bank of Canada rate decision DOE U.S. crude oil inventories FOMC meeting y 30, 2025 Household consumption GDP, preliminary Retail sales s.a. Wages (blue collars/white collars) Credit indicator (C2) Gross unemployment s.a. Consumer confidence Economic Tendency Survey Manufacturing confidence HICP, preliminary KOF leading indicator GDP, preliminary GDP, preliminary Portugal, GDP, preliminary Unemployment Industrial confidence	K % m/mly/y q/qly/y m/mly/y y/y K [%] Index Index Index q/qly/y q/qly/y q/qly/y q/qly/y % Net bal.	Dec 4th quarter Dec Nov Dec Dec Jan Jan Jan Jan 4th quarter 4th quarter 4th quarter Dec Jan	4.5% Danske Bank	4.5% Consensus 0.1% 0.2% 0.0% 0.7% -0.5% 2.7% 100.4 -0.1% -0.1% 0.2% 0.6% 6.3% -13.5	-1017 4.5% Previous 0.3% 0.39 0.4% 1.29 -0.2% 1.63 4.3% 3.6% 96.7 97.5 96.5 0.4% 2.89 99.5 0.1% -0.39 0.0% 0.49 0.2% 1.99 6.3% -14.1
15:45 16:30 20:00 nursday. • 7:30 8:00 8:00 8:00 9:00 9:00 9:00 9:00 9:00 10:00 10:30 11:00 11:00	USD USD USD Januar FRF FRF SEK SEK DKK SEK SEK SEK SEK ESP CHF DEM ITL EUR EUR EUR EUR	Bank of Canada rate decision DOE U.S. crude oil inventories FOMC meeting y 30, 2025 Household consumption GDP, preliminary Retail sales s.a. Wages (blue collars/white collars) Credit indicator (C2) Gross unemployment s.a. Consumer confidence Economic Tendency Survey Manufacturing confidence HICP, preliminary KOF leading indicator GDP, preliminary Portugal, GDP, preliminary Unemployment Industrial confidence Economic confidence Economic confidence	K % m/mly/y q/qly/y m/mly/y y/y K [%] Index Index Index q/qly/y q/qly/y q/qly/y % Net bal.	Dec 4th quarter Dec Nov Dec Dec Jan Jan Jan Jan 4th quarter 4th quarter 4th quarter Dec Jan	4.5% Danske Bank	4.5% Consensus 0.1% 0.2% 0.0% 0.7% -0.5% 2.7% 100.4 -0.1% -0.1% 0.2% 0.6% 6.3% -13.5	-1017 -4.5% Previous 0.3% 0.39 0.4% 1.29 -0.2% 1.63 4.3% 3.6% 2.9% 96.7 97.5 96.5 0.4% 2.89 99.5 0.1% -0.39 0.0% 0.49 0.2% 1.99 6.3% -14.1 93.7
15:45 16:30 20:00 nursday, 7:30 8:00 8:00 8:00 9:00 9:00 9:00 9:00 10:00 10:00 11:00 11:00 11:00 11:00	USD USD USD Januar FRF FRF SEK SEK DKK SEK SEK SEK GEN ITL EUR EUR EUR EUR EUR	Bank of Canada rate decision DOE U.S. crude oil inventories FOMC meeting y 30, 2025 Household consumption GDP, preliminary Retail sales s.a. Wages (blue collars/white collars) Credit indicator (C2) Gross unemployment s.a. Consumer confidence Economic Tendency Survey Manufacturing confidence HICP, preliminary KOF leading indicator GDP, preliminary GDP, preliminary Unemployment Industrial confidence Economic confidence Economic Tendency Survey Industrial confidence Economic COF, preliminary Unemployment Industrial confidence Economic confidence Consumer confidence, final	m/mly/y q/qly/y m/mly/y y/y y/y K [%] Index Index Index q/qly/y q/qly/y q/qly/y q/qly/y % Net bal. Index Net bal.	Dec 4th quarter Dec Nov Dec Dec Jan Jan Jan Jan 4th quarter 4th quarter 4th quarter Dec Jan Jan Jan	4.5% Danske Bank	4.5% Consensus 0.1% 0.2% 0.0% 0.7% -0.5% 2.7% 100.4 -0.1% -0.1% 0.2% 0.6% 6.3% -13.5 94.0	-1017 -4.5% Previous 0.3% 0.39 0.4% 1.29 -0.2% 1.63 -4.3% -3.6% -2.9% -96.7 -97.5 -96.5 0.4% 2.89 -99.5 0.1% -0.39 -0.0% 0.4% 0.2% 1.99 -6.3% -14.1 -93.7 -14.2 -5.9
15:45 16:30 20:00 nursday, c 7:30 8:00 8:00 8:00 8:00 9:00 9:00 9:00 10:00 10:00 11:00 11:00 11:00 11:00 11:00	USD USD USD Januar FRF FRF SEK SEK NOK SEK SEK SEK SEK SEK ESP CHF DEM ITL EUR EUR EUR EUR EUR EUR	Bank of Canada rate decision DOE U.S. crude oil inventories FOMC meeting y 30, 2025 Household consumption GDP, preliminary Retail sales s.a. Wages (blue collars/white collars) Credit indicator (C2) Gross unemployment s.a. Consumer confidence Economic Tendency Survey Manufacturing confidence HICP, preliminary KOF leading indicator GDP, preliminary GDP, preliminary Portugal, GDP, preliminary Unemployment Industrial confidence Economic confidence Consumer confidence Consumer confidence Consumer confidence GDP, preliminary	K % m/mly/y q/qly/y m/mly/y y/y K [%] Index Index Index q/qly/y q/qly/y q/qly/y q/qly/y % Net bal. Index Net bal.	Dec 4th quarter Dec Nov Dec Dec Jan Jan Jan Jan 4th quarter 4th quarter 4th quarter Dec Jan	4.5% Denske Bank	4.5% Consensus 0.1% 0.2% 0.0% 0.7% -0.5% 2.7% 100.4 -0.1% -0.1% 0.2% 0.6% 6.3% -13.5 94.0	-1017 -4.5% Previous 0.3% 0.39 0.4% 1.29 -0.2% 1.63 -4.3% -3.6% -2.9% -96.7 -97.5 -96.5 0.4% 2.89 -99.5 0.1% -0.39 -0.0% 0.4% 0.2% 1.99 -6.3% -14.1 -93.7 -14.2 -5.9
15:45 16:30 20:00 10:30 7:30 8:00 8:00 8:00 9:00 9:00 9:00 9:00 10:00 10:00 11:00 11:00 11:00 11:00 11:00 11:00 11:00 11:00 11:00 11:00 11:00	USD USD USD Januar FRF FRF SEK SEK SEK SEK SEK SEK ESP CHF DEM ITL EUR	Bank of Canada rate decision DOE U.S. crude oil inventories FOMC meeting y 30, 2025 Household consumption GDP, preliminary Retail sales s.a. Wages (blue collars/white collars) Credit indicator (C2) Gross unemployment s.a. Consumer confidence Economic Tendency Survey Manufacturing confidence HICP, preliminary KOF leading indicator GDP, preliminary GDP, preliminary Unemployment Industrial confidence Economic confidence Economic confidence Consumer confidence Consumer confidence Consumer confidence Consumer confidence Consumer confidence Consumer confidence GDP, preliminary ECB's Lagarde speaks at press conference	K % m/mly/y q/qly/y m/mly/y y/y y/y K [%] Index Index Index q/qly/y q/qly/y q/qly/y q/qly/y % Net bal. Index Net bal. q/qly/y	Dec 4th quarter Dec Nov Dec Dec Jan Jan Jan Jan 4th quarter 4th quarter 4th quarter Dec Jan	4.5% Danske Bank 6.3% 0.1% 1.0%	4.5% Consensus 0.1% 0.2% 0.0% 0.7% -0.5% 2.7% 100.4 -0.1% -0.1% 0.2% 0.6% 6.3% -13.5 94.0 6.0 0.1% 1.0%	-1017 -4.5% Previous 0.3% 0.39 0.4% 1.29 -0.2% 1.6% -4.3% -3.6% -2.9% -96.7 -97.5 -96.5 -0.4% 2.89 -99.5 -0.1% -0.3% -0.0% 0.4% -0.2% 1.99 -6.3% -14.1 -93.7 -14.2 -5.9 -0.4% 0.9%
15:45 16:30 20:00 10:30 7:30 8:00 8:00 8:00 9:00 9:00 9:00 9:00 10:00 10:00 11:00 11:00 11:00 11:00 11:00 11:00 11:00 11:00 11:00 11:00 11:00 11:00 11:00	USD USD USD Januar FRF FRF SEK	Bank of Canada rate decision DOE U.S. crude oil inventories FOMC meeting y 30, 2025 Household consumption GDP, preliminary Retail sales s.a. Wages (blue collars/white collars) Credit indicator (C2) Gross unemployment s.a. Consumer confidence Economic Tendency Survey Manufacturing confidence HICP, preliminary KOF leading indicator GDP, preliminary GDP, preliminary Unemployment Industrial confidence Economic confidence Economic confidence Consumer confidence Consumer confidence Consumer confidence Consumer confidence Consumer confidence Consumer confidence GDP, preliminary ECB's Lagarde speaks at press conference ECB announces deposit rate	K % m/mly/y q/qly/y m/mly/y y/y y/y K [%] Index Index Index q/qly/y q/qly/y q/qly/y q/qly/y % Net bal. Index Net bal. q/qly/y	Dec 4th quarter Dec Nov Dec Dec Jan Jan Jan Jan 4th quarter 4th quarter Dec Jan Jan Jan 4th quarter	4.5% Danske Bank 6.3% 0.1% 1.0% 2.75%	4.5% Consensus 0.1% 0.2% 0.0% 0.7% -0.5% 2.7% 100.4 -0.1% -0.1% 0.2% 0.6% 6.3% -13.5 94.0 6.0 0.1% 1.0% 2.75%	-1017 -4.5% Previous 0.3% 0.39 0.4% 1.29 -0.2% 1.6% -4.3% -3.6% -2.9% -96.7 -97.5 -96.5 0.4% 2.8% -99.5 0.1% -0.3% -14.1 -14.2 -5.9 0.4% 0.9% -14.2 -5.9 0.4% 0.9% -14.2 -5.9 0.4% 0.9% -14.2 -5.9 0.4% 0.9% -14.2
15:45 16:30 20:00 10:30 7:30 8:00 8:00 8:00 9:00 9:00 9:00 10:00 10:00 11:00 11:00 11:00 11:00 11:00 11:00 11:00 11:00 11:00 11:00 11:01 11:01	USD USD USD USD Januar FRF FRF SEK SEK SEK SEK SEK SEK SEK SEK SER ESP CHF DEM ITL EUR	Bank of Canada rate decision DOE U.S. crude oil inventories FOMC meeting y 30, 2025 Household consumption GDP, preliminary Retail sales s.a. Wages (blue collars/white collars) Credit indicator (C2) Gross unemployment s.a. Consumer confidence Economic Tendency Survey Manufacturing confidence HICP, preliminary KOF leading indicator GDP, preliminary GDP, preliminary Unemployment Industrial confidence Economic Tendence Economic Tendency Survey Manufacturing confidence HICP, preliminary GDP, preliminary GDP, preliminary ECT (ST (ST (ST (ST (ST (ST (ST (ST (ST (S	K % m/mly/y q/qly/y m/mly/y y/y y/y K [%] Index Index Index q/qly/y q/qly/y q/qly/y % Net bal. Index Net bal. q/qly/y % q/qly/y	Dec 4th quarter Dec Nov Dec Dec Jan Jan Jan Jan 4th quarter 4th quarter 4th quarter Dec Jan	4.5% Danske Bank 6.3% 0.1% 1.0%	4.5% Consensus 0.1% 0.2% 0.0% 0.7% -0.5% 2.7% 100.4 -0.1% -0.1% 0.2% 0.6% 6.3% -13.5 94.0 6.0 0.1% 1.0%	-1017 -4.5% Previous 0.3% 0.39 0.4% 1.29 -0.2% 1.63 -3.6% -2.9% -96.7 -97.5 -96.5 0.4% 2.89 -99.5 0.1% -0.39 -14.1 -93.7 -14.2 -5.9 0.4% 0.99 3.00% -3.1%
15:45 16:30 20:00 nursday, 7:30 8:00 8:00 8:00 9:00 9:00 9:00 9:00 10:00 10:00 11:00	USD USD USD USD Januar FRF FRF SEK SEK SEK SEK SEK SEK ESP CHF DEM ITL EUR	Bank of Canada rate decision DOE U.S. crude oil inventories FOMC meeting y 30, 2025 Household consumption GDP, preliminary Retail sales s.a. Wages (blue collars/white collars) Credit indicator (C2) Gross unemployment s.a. Consumer confidence Economic Tendency Survey Manufacturing confidence HICP, preliminary KOF leading indicator GDP, preliminary GDP, preliminary Portugal, GDP, preliminary Unemployment Industrial confidence Economic confidence Consumer confidence Consumer confidence Economic GDP, preliminary Unemployment Industrial confidence Economic confidence Economic confidence Economic confidence Consumer confidence Consumer confidence ECB's Lagarde speaks at press conference ECB's Lagarde speaks at press conference ECB announces deposit rate GDP, 1st release, preliminary Initial jobless claims	K % m/mly/y q/qly/y m/mly/y y/y K [%] Index Index Index q/qly/y q/qly/y q/qly/y % Net bal. Index Net bal. q/qly/y % q/qly/y	Dec 4th quarter Dec Nov Dec Dec Jan Jan Jan Jan 4th quarter 4th quarter Dec Jan Jan Jan Ath quarter Ath quarter	4.5% Danske Bank 6.3% 0.1% 1.0% 2.75%	4.5% Consensus 0.1% 0.2% 0.0% 0.7% -0.5% 2.7% 100.4 -0.1% -0.1% 0.2% 0.6% 6.3% -13.5 94.0 6.0 0.1% 1.0% 2.75%	-1017 -4.5% Previous 0.3% 0.39 0.4% 1.29 -0.2% 1.61 4.3% -96.7 97.5 96.5 0.4% 2.89 99.5 0.1% -0.39 0.0% 0.49 0.2% 1.99 6.3% -14.1 93.7 -14.2 5.9 0.4% 0.99
15:45 16:30 20:00 nursday. 7:30 8:00 8:00 8:00 9:00 9:00 9:00 9:00 10:00 10:30 11:00 11:00 11:00 11:00 11:00 11:00 11:00 11:01	USD USD USD USD Januar FRF FRF SEK SEK SEK SEK SEK SEK ESP CHF DEM ITL EUR	Bank of Canada rate decision DOE U.S. crude oil inventories FOMC meeting y 30, 2025 Household consumption GDP, preliminary Retail sales s.a. Wages (blue collars/white collars) Credit indicator (C2) Gross unemployment s.a. Consumer confidence Economic Tendency Survey Manufacturing confidence HICP, preliminary KOF leading indicator GDP, preliminary Fortugal, GDP, preliminary Unemployment Industrial confidence Economic confidence Consumer confidence Consumer confidence Economic confidence Economic confidence Economic confidence Economic confidence Consumer confidence, final Service confidence GDP, preliminary Initial jobless claims PCE core, preliminary	K % m/mly/y q/qly/y m/mly/y y/y y/y K [%] Index Index Index q/qly/y q/qly/y q/qly/y % Net bal. Index Net bal. q/qly/y % q/qly/y	Dec 4th quarter Dec Nov Dec Dec Jan Jan Jan Jan 4th quarter 4th quarter Dec Jan Jan Jan 4th quarter	4.5% Danske Bank 6.3% 0.1% 1.0% 2.75%	4.5% Consensus 0.1% 0.2% 0.0% 0.7% -0.5% 2.7% 100.4 -0.1% -0.1% 0.2% 0.6% 6.3% -13.5 94.0 6.0 0.1% 1.0% 2.75%	-1017 -4.5% Previous 0.3% 0.39 0.4% 1.29 -0.2% 1.63 -4.3% -3.6% -2.9% -96.7 -97.5 -96.5 0.4% 2.89 -99.5 0.1% -0.33 0.0% 0.49 0.2% 1.99 -14.1 -93.7 -14.2 -5.9 0.4% 0.99 3.00% -3.1%
15:45 16:30 20:00 nursday, 7:30 8:00 8:00 8:00 9:00 9:00 9:00 9:00 10:00 10:00 11:00	USD USD USD USD Januar FRF FRF SEK SEK SEK SEK SEK SEK ESP CHF DEM ITL EUR	Bank of Canada rate decision DOE U.S. crude oil inventories FOMC meeting y 30, 2025 Household consumption GDP, preliminary Retail sales s.a. Wages (blue collars/white collars) Credit indicator (C2) Gross unemployment s.a. Consumer confidence Economic Tendency Survey Manufacturing confidence HICP, preliminary KOF leading indicator GDP, preliminary GDP, preliminary Portugal, GDP, preliminary Unemployment Industrial confidence Economic confidence Consumer confidence Consumer confidence Economic GDP, preliminary Unemployment Industrial confidence Economic confidence Economic confidence Economic confidence Consumer confidence Consumer confidence ECB's Lagarde speaks at press conference ECB's Lagarde speaks at press conference ECB announces deposit rate GDP, 1st release, preliminary Initial jobless claims	K % m/mly/y q/qly/y m/mly/y y/y K [%] Index Index Index q/qly/y q/qly/y q/qly/y % Net bal. Index Net bal. q/qly/y % q/qly/y	Dec 4th quarter Dec Nov Dec Dec Jan Jan Jan Jan 4th quarter 4th quarter Dec Jan Jan Jan Ath quarter Ath quarter	4.5% Danske Bank 6.3% 0.1% 1.0% 2.75%	4.5% Consensus 0.1% 0.2% 0.0% 0.7% -0.5% 2.7% 100.4 -0.1% -0.1% 0.2% 0.6% 6.3% -13.5 94.0 6.0 0.1% 1.0% 2.75%	-1017 -4.5% Previous 0.3% 0.39 0.4% 1.29 -0.2% 1.63 4.3% 3.6% 2.9% 96.7 97.5 96.5 0.4% 2.89 99.5 0.1% -0.39 0.0% 0.49 0.2% 1.99 6.3% -14.1 93.7 -14.2 5.9 0.4% 0.99 3.00% 3.1% 223

Calendar - 27-31 January 2025

Friday, Ja	nuary 3	1,2025		Period	Danske Bank	Consensus	Previous
0:30	JPY	Tokyo CPI Ex-Fresh Food YoY	y/y	Jan		2.5%	2.4%
0:30	JPY	Tokyo CPI Ex-Fresh Food, Energy YoY	y/y	Jan		1.9%	1.8%
0:30	JPY	Unemployment rate	%	Dec		2.5%	2.5%
0:30	JPY	Job-to-applicant ratio		Dec		1.25	1.25
0:30	JPY	Tokyo CPI Ex-Fresh Food YoY	y/y	Jan		2.5%	2.4%
0:30	JPY	Tokyo CPI Ex-Fresh Food, Energy YoY	y/y	Jan		1.9%	1.8%
0:50	JPY	Retail trade	m/m y/y	Dec		-0.1% 3.5%	1.9% 2.8%
0:50	JPY	Industrial production, preliminary	m/m y/y	Dec		-0.1% -3.0%	-2.2% -2.7%
8:00	NOK	Unemployment	%	Jan	2.1%		2.0%
8:00	DEM	Retail sales	m/m y/y	Dec		-0.2% 2.8%	-0.1% 2.9%
8:45	FRF	HICP, preliminary	m/m y/y	Jan		0.0% 1.9%	0.2% 1.8%
9:55	DEM	Unemployment	%	Jan		6.2%	6.1%
10:00	EUR	ECB's survey of professional forecasters					
10:00	NOK	Norges Bank's daily FX purchases	m	Feb			250
14:00	DEM	HICP, preliminary	m/m y/y	Jan		-0.3% 2.7%	0.7% 2.8%
14:30	USD	Personal spending	m/m	Dec		0.5%	0.4%
14:30	CAD	GDP	m/m y/y	Nov			0.3% 1.9%
14:30	USD	PCE core	m/m y/y	Dec		0.2% 2.8%	0.1% 2.8%
14:30	USD	PCE headline	m/m y/y	Dec		0.3% 2.5%	0.1% 2.4%
14:30	USD	Employment cost index	m/m	4th quarter		1.0%	0.8%
15:45	USD	Chicago PMI	Index	Jan		<i>39.7</i>	36.9

Source: Danske Bank

Macroeconomic forecast

Viao		-	011110	1010	-								
Macro f	orecas	st Scar	ndinavia										
	Year	GDP ¹	Private cons. ¹	Public cons. ¹	Fixed inv. ¹	Ex- ports ¹	lm- ports ¹	Infla- tion ¹	Wage growth ¹	Unem- ploym ²	Public budget ³	Public debt ³	Current
Denmark	2024 2025 2026	3.0 2.5 2.3	0.2 1.9 2.3	1.4 2.6 2.0	-1.2 3.0 3.6	6.3 2.7 3.1	1.2 2.4 3.7	1.4 1.8 1.7	5.2 3.6 3.2	2.9 3.1 3.1	2.7 1.5 0.9	31.8 29.7 28.0	12.5 12.8 12.8
Sweden	2024 2025 2026	0.7 2.5 2.2	0.3 2.5 2.8	1.1 2.1 1.1	-1.4 2.1 2.8	2.3 3.8 3.2	2.2 3.8 3.6	3.0 1.7 1.2	3.5 3.5 3.2	8.4 8.2 7.7	-1.2 -0.8 -0.2	33.0 33.0 32.0	4.9 4.9 4.7
Norway	2024 2025 2026	0.9 1.9 1.7	1.3 3.0 2.5	2.2 2.0 2.0	4.0 1.4 1.5	5.0 2.0 1.0	1.8 2.0 1.8	3.1 2.3 2.0	5.1 3.8 3.3	2.0 2.4 2.4	- - -	- - -	- - -
Macro f	orecas	st. Eurc	oland										
	Year	GDP 1	Private cons.1	Public cons. ¹	Fixed inv.1	Ex- ports ¹	lm- ports ¹	Infla- tion ¹	Wage growth ¹	Unem- ploym ²	Public budget ³	Public debt ³	Curren acc. ³
Euro area	2024 2025 2026	0.7 0.9 1.4	0.7 1.1 1.5	1.9 1.0 0.8	-2.2 0.7 1.8	1.8 1.8 2.5	-0.2 2.1 2.6	2.4 2.0 2.0	4.5 3.4 3.1	6.4 6.7 6.6	-3.0 -3.1 -2.8	89.1 89.9 90.0	3.0 3.0 2.8
Finland	2024 2025 2026	-0.3 1.8 1.6	-0.2 1.5 1.5	1.0 0.2 0.5	-5.5 4.5 5.5	1.0 3.5 3.0	-0.8 4.0 4.5	1.6 1.2 1.8	2.9 3.1 3.0	8.4 8.1 7.3	-3.9 -3.6 -2.6	80.5 82.2 82.6	0.2 -0.2 -0.2
Macro f	orecas	st. Glob	al										
	Year	GDP 1	Private cons.1	Public cons. ¹	Fixed inv.1	Ex- ports ¹	lm- ports ¹	Infla- tion ¹	Wage growth ¹	Unem- ploym ²	Public budget ³	Public debt ³	Curren
USA	2024 2025 2026	2.8 1.9 2.1	2.7 2.2 1.8	3.4 3.0 1.8	3.9 1.8 4.3	3.4 2.5 3.5	5.8 5.3 4.4	3.0 2.8 2.4	3.9 3.5 3.5	4.0 4.4 4.3	-6.7 -6.5 7.0	123.1 125.1 128.0	-3.3 -3.1 -3.0
China	2024 2025 2026	4.7 4.7 4.8	4.5 5.6 5.8	-	5.0 5.5 5.5	- - -	- - -	0.2 1.5 1.5	- - -	5.1 5.2 5.2	-7.4 -8.1 -8.2	90.1 94.3 98.2	1.4 1.4 1.3
UK	2024 2025	0.9 1.3	-	-	-	-	-	2.5 2.5	-	4.3 4.7	-	-	-

Source: OECD and Danske Bank. 1) % y/y. 2) % of labour force. 3) % of GDP.

Financial forecast

Bond a	and money	markets								
		Key interest	3m interest	2-yr swap	10-yr swap	Currency	Currency	Currency	Currency	Currency
		rate	rate	yield	yield	vs EUR	vs USD	vs DKK	vs NOK	vs SEK
USD*	23-Jan	4.50	-	4.13	4.16	0.96	-	7.18	11.28	11.03
	+3m	4.25	-	3.95	4.10	0.96	-	7.17	11.54	10.96
	+6m	4.00	-	3.75	3.95	0.98	-	7.31	11.96	11.37
	+12m	3.50	-	3.50	3.70	1.00	-	7.46	12.40	11.70
EUR	23-Jan	3.00	2.67	2.36	2.49	-	1.04	7.4608	11.73	11.46
	+3m	2.50	2.05	2.25	2.45	-	1.04	7.4575	12.00	11.40
	+6m	2.00	1.64	1.94	2.30	-	1.02	7.4550	12.20	11.60
	+12m	1.50	1.55	1.65	2.15	-	1.00	7.4550	12.40	11.70
JPY	23-Jan	0.25	-	-	-	0.006	0.006	4.59	7.22	7.06
	+3m	0.50	-	-	-	0.006	0.007	4.85	7.80	7.41
	+6m	0.75	-	-	-	0.007	0.007	5.11	8.36	7.95
	+12m	1.00	-	-	-	0.007	0.007	5.33	8.86	8.36
GBP*	23-Jan	4.75	-	4.20	4.10	1.19	1.14	8.84	13.91	13.59
	+3m	4.50	-	4.25	4.20	1.20	1.25	8.98	14.46	13.73
	+6m	4.25	-	4.04	3.99	1.22	1.24	9.09	14.88	14.15
	+12m	3.75	-	3.65	3.80	1.22	1.22	9.09	15.12	14.27
CHF	23-Jan	0.50	-	-	-	1.06	1.10	7.89	12.41	12.13
	+3m	0.25	-	-	-	1.09	1.13	8.11	13.04	12.39
	+6m	0.00	-	-	-	1.10	1.12	8.19	13.41	12.75
	+12m	0.00	-	-	-	1.11	1.11	8.28	13.78	13.00
DKK	23-Jan	2.60	2.59	2.43	2.63	0.134	0.139	-	1.57	1.54
	+3m	2.10	1.95	2.30	2.55	0.134	0.139	-	1.61	1.53
	+6m	1.60	1.54	1.99	2.40	0.134	0.137	-	1.64	1.56
	+12m	1.10	1.45	1.70	2.25	0.134	0.134	-	1.66	1.57
SEK	23-Jan	2.50	2.41	2.30	2.63	0.087	0.091	0.65	1.02	-
	+3m	2.25	2.28	2.20	2.65	0.088	0.091	0.65	1.05	-
	+6m	2.00	2.08	2.15	2.65	0.086	0.088	0.64	1.05	-
	+12m	2.00	2.10	2.15	2.75	0.085	0.085	0.64	1.06	-
NOK	23-Jan	4.50	4.60	4.28	3.99	0.085	0.089	0.64	-	0.98
	+3m	4.25	4.45	4.20	3.95	0.083	0.087	0.62	-	0.95
	+6m	4.00	4.14	3.94	3.85	0.082	0.084	0.61	-	0.95
	+12m	3.50	3.70	3.55	3.65	0.081	0.081	0.60	-	0.94

*Notes: GBP swaps are SONIA, USD swaps are SOFR

Commodities											
			20	24			20	25		Ave	rage
	23-Jan	Q1	02	Ω3	Q4	Q1	02	Ω3	04	2024	2025
ICE Brent	77	82	85	79	80	80	80	85	85	80	81

Source Danske Bank

Disclosures

This research report has been prepared by Danske Bank A/S ('Danske Bank').

Analyst certification

Each research analyst responsible for the content of this research report certifies that the views expressed in the research report accurately reflect the research analyst's personal view about the financial instruments and issues covered by the research report. Each responsible research analyst further certifies that no part of the compensation of the research analyst was, is or will be, directly or indirectly, related to the specific recommendations expressed in the research report.

Regulation

Danske Bank is authorised and regulated by the Danish Financial Services Authority (Finanstilsynet). Danske Bank is authorised by the Prudential Regulation Authority in the UK. Subject to regulation by the Financial Conduct Authority and limited regulation by the Prudential Regulation Authority. Details about the extent of our regulation by the Prudential Regulation Authority are available from us on request.

Danske Bank's research reports are prepared in accordance with the recommendations of Capital Market Denmark.

Conflicts of interest

Danske Bank has established procedures to prevent conflicts of interest and to ensure the provision of high-quality research based on research objectivity and independence. These procedures are documented in Danske Bank's research policies. Employees within Danske Bank's Research Departments have been instructed that any request that might impair the objectivity and independence of research shall be referred to Research Management and the Compliance Department. Danske Bank's Research Departments are organised independently from, and do not report to, other business areas within Danske Bank.

Research analysts are remunerated in part based on the overall profitability of Danske Bank, which includes investment banking revenues, but do not receive bonuses or other remuneration linked to specific corporate finance or debt capital transactions.

Financial models and/or methodology used in this research report

Calculations and presentations in this research report are based on standard econometric tools and methodology as well as publicly available statistics for each individual security, issuer and/or country. Documentation can be obtained from the authors on request.

Risk warning

Major risks connected with recommendations or opinions in this research report, including as sensitivity analysis of relevant assumptions, are stated throughout the text.

Expected updates

Weekly

Date of first publication

See the front page of this research report for the date of first publication.

General disclaimer

This research has been prepared by Danske Bank A/S. It is provided for informational purposes only and should not be considered investment, legal or tax advice. It does not constitute or form part of, and shall under no circumstances be considered as, an offer to sell or a solicitation of an offer to purchase or sell any relevant financial instruments (i.e. financial instruments mentioned herein or other financial instruments of any issuer mentioned herein and/or options, warrants, rights or other interests with respect to any such financial instruments) ('Relevant Financial Instruments').

This research report has been prepared independently and solely on the basis of publicly available information that Danske Bank A/S considers to be reliable but Danske Bank A/S has not independently verified the contents hereof. While reasonable care has been taken to ensure that its contents are not untrue or misleading, no representationor warranty, express or implied, is made as to, and no reliance should be placed on, the fairness, accuracy, completeness or reasonableness of the information, opinions and projections contained in this research report and Danske Bank A/S, its affiliates and subsidiaries accept no liability whatsoever for any direct or consequential loss, including without limitation any loss of profits, arising from reliance on this research report.

The opinions expressed herein are the opinions of the research analysts and reflect their opinion as of the date hereof. These opinions are subject to change and Danske Bank A/S does not undertake to notify any recipient of this research report of any such change nor of any other changes related to the information provided in this research report.

This research report is not intended for, and may not be redistributed to, retail customers in the United Kingdom (see separate disclaimer below) and retail customers in the European Economic Area as defined by Directive 2014/65/EU.

This research report is protected by copyright and is intended solely for the designated addressee. It may not be reproduced or distributed, in whole or in part, by any recipient for any purpose without Danske Bank A/S's prior written consent.

Disclaimer related to distribution in the United States

This research report was created by Danske Bank A/S and is distributed in the United States by Danske Markets Inc., a U.S. registered broker-dealer and subsidiary of Danske Bank A/S, pursuant to SEC Rule 15a-6 and related interpretations issued by the U.S. Securities and Exchange Commission. The research report is intended for distribution in the United States solely to 'U.S. institutional investors' as defined in SEC Rule 15a-6. Danske Markets Inc. accepts responsibility for this research report in connection with distribution in the United States solely to 'U.S. institutional investors'.

Danske Bank A/S is not subject to U.S. rules with regard to the preparation of research reports and the independence of research analysts. In addition, the research analysts of Danske Bank A/S who have prepared this research report are not registered or qualified as research analysts with the New York Stock Exchange or Financial Industry Regulatory Authority but satisfy the applicable requirements of a non-U.S. jurisdiction.

Any U.S. investor recipient of this research report who wishes to purchase or sell any Relevant Financial Instrument may do so only by contacting Danske Markets Inc. directly and should be aware that investing in non-U.S. financial instruments may entail certain risks. Financial instruments of non-U.S. issuers may not be registered with the U.S. Securities and Exchange Commission and may not be subject to the reporting and auditing standards of the U.S. Securities and Exchange Commission.

Disclaimer related to distribution in the United Kingdom

In the United Kingdom, this document is for distribution only to (I) persons who have professional experience in matters relating to investments falling within article 19(5) of the Financial Services and Markets Act 2000 (Financial Promotion) Order 2005 (the 'Order'); (II) high net worth entities falling within article 49(2)(a) to (d) of the Order; or (III) persons who are an elective professional client or a per se professional client under Chapter 3 of the FCA Conduct of Business Sourcebook (all such persons together being referred to as 'Relevant Persons'). In the United Kingdom, this document is directed only at Relevant Persons, and other persons should not act or rely on this document or any of its contents.

Disclaimer related to distribution in the European Economic Area

This document is being distributed to and is directed only at persons in member states of the European Economic Area ('EEA') who are 'Qualified Investors' within the meaning of Article 2(e) of the Prospectus Regulation (Regulation (EU) 2017/1129) ('Qualified Investors'). Any person in the EEA who receives this document will be deemed to have represented and agreed that it is a Qualified Investor. Any such recipient will also be deemed to have represented and agreed that it has not received this document on behalf of persons in the EEA other than Qualified Investors or persons in the UK and member states (where equivalent legislation exists) for whom the investor has authority to make decisions on a wholly discretionary basis. Danske Bank A/S will rely on the truth and accuracy of the foregoing representations and agreements. Any person in the EEA who is not a Qualified Investor should not act or rely on this document or any of its contents.

Report completed: 24 January 2025, 15.00 CET Report first disseminated: 24 January 2025, 15.15 CET