r0 © 2022 Norm Winski

JUNE 2022

Norm Winski

6457 Autumn Woods Blvd. Naples, Florida 34109

[239] 594-3939 Skype: nwinski_1

nwinski@embargmail.com

All of the material contained herein is the sole opinion of Norm Winski, the publisher of Astro-Trend Publication. Norm Winski will not be held responsible for accidental oversights, typos, or incorrect information from any sources that generate any of the opinions and comments found in this publication. Futures, Options on futures, and Forex trading carry significant risk, and is not for every investor..Only risk capital should be used. Past performance is not necessarily indicative of future results. Any person who chooses to use this information as a basis for any of their trading assumes all the liability and risk for themselves and hereby and absolutely agrees to indemnify and hold harmless Norm Winski. Risk may be more than the funds deposited in a trading account.

May 27, 2022 DJIA Close: 33,212.96

JUNE 2022



MARKET WATCH

This month's letter covers May 31ST through July 4th.

The June major planetary events can be sorted into five segments.

Editor's Note: Please assume Stocks are affected by all listed events, unless stated otherwise.

1. A. 5/27 AC – Mercury Aphelion. Major change in trend Corn, Oats, Soybeans, Wheat.

B. 5/27 AC – Jupiter 45 US Moon. Moderate change in trend US Stocks, T-Bonds, US Dollar.

C. 5/27 AC – Jupiter Parallel Latitude Neptune. Major change in trend Commodity Index, Oats, Oil.

D. 5/27 AC- Helio Saturn Contra-Parallel Uranus. Major change in trend Cattle, Coffee, Copper, Cotton.

E. 5/27 AC – New Moon in Gemini. Major change in trend Financials, Grains, Precious Metals.

2. A. 6/02 AC – Mercury in Taurus turns Direct. Major change in trend Cattle, Corn, Cotton, Oats, Soybeans, Wheat.

B. 6/03 PM – Uranus Contra-Parallel US Moon. Major change in trend US Stocks, T-Bonds, US Dollar.

C. 6/03 AC – Saturn in Aquarius turns Retrograde. Major change in trend Coffee & Copper.

D. 6/03 AC – Helio Jupiter 0 Neptune in Pisces. MAJOR change in trend Commodity Index & Oil.

D. 6/07 AC - Helio Jupiter Parallel Neptune in Pisces. MAJOR change in trend Commodity Index & Oil.

F. 6/10 AC – Helio Mars enters Pisces. Important change in trend Commodity Index & Oil.

- 3. A. 6/13 AC Full Moon in Sagittarius at Perigee. Major change in trend Financials, Grains, Precious Metals, Oats.
 - B. 6/14 AC Moon's North Node 45 US Jupiter. Moderate change in trend US Stocks, T-Bonds, US Dollar.
 - C. 6/14 AC Jupiter 45 Moon's North Node. Moderate change in trend Cattle, Cotton, Oats, Silver.
- D. 6/14 AC Jupiter 90 US Jupiter. Major change in trend US Stocks, T-Bonds, US Dollar.

4. A. 6/16 AM – Mercury Maximum Elongation West. Major change in trend Corn, Oats, Soybeans, Wheat.

B. 6/17 AC – Saturn Parallel Neptune. Major change in trend Coffee, Copper, Commodity Index, OIL.

C. 6/17 AC – Mars Perihelion. Major change in trend Corn, Gold, Oj.

- D. 6/17 AC Jupiter Contra-Parallel Latitude US Neptune. Major change in trend US Stocks, T-Bonds, US Dollar, Oil.
- 5. A. 6/21 PM Uranus 45 US Venus. Moderate change in trend US Stocks, T-Bonds, US Dollar.
 - B. 6/23 AM Jupiter 60 US Ascendant. Moderate change in trend US Stocks, T-Bonds, US Dollar.
 - C. 6/27 AC Neptune in Pisces turns Retrograde. MAJOR change in trend Commodity Index & Oil.
 - D. 6/28 AC New Moon in Cancer Apogee. Major change in trend Financials, Grains, Precious Metals, Silver.

MAJOR EVENTS					
_Date	Events	Markets Effected			
5/27 AC	Mercury Aphelion	Corn, Oats, Soybeans, Wheat			
5/27 AC	Jupiter 45 US Moon	Stocks, T-Bonds, US \$			
5/27 AC	Jupiter Lat. Neptune	C.I., Oats, OIL			
5/27 AC	Helio Saturn # Uranus	Cattle, Coffee, COPPER, Cotton			
5/27 AC	New Moon/Gemini	Financials, Grains, Prcious Metals			
6/02 AC	Mercury/Taurus Direct	Cattle, Corn, Cotton, Oats,			
		Soybeans, Wheat			
6/03 PM	Uranus # US Moon	Stocks, T-Bonds, US \$			
6/03 AC	Saturn/Aquarius Retrograde	Coffee, Copper			
6/03 AC	Helio Jup.0 Neptune/Pisces	C.I., Oats, OIL			
6/07 AC	Helio Jup. Neptune/Pisces	C.I., Oats, OIL			
6/10 AC	Helio Mars > Pisces	C.I., OIL			
6/13 AC	Full Moon/Sag. Perigee	Financ'ls, Grains, Prec.Metals, Oats			
6/14 AC	N. Node 45 US Jupiter	Stocks, T-Bonds, US \$, Oil			
6/14 AC	Jupiter 45 North Node	Cattle, Cotton, Oats, Silver			
6/14 AC	Jupiter 90 US Jupiter	Stocks, T-Bonds, US \$			
6/16 AM	Mercury Max. Elong. West	Corn, Oats, Soybeans, Wheat			
6/17 AC	Saturn Neptune	Coffee, Copper, C.I., OIL			
6/17 AC	Mars Perihelion	Corn, Gold, Oj			
6/17 AC	Jupiter # Lat. US Neptune	Stocks, T-Bonds, US \$, Oil			
6/21 PM	Uranus 45 US Venus	Stocks, T-Bonds, US \$			
6/23 AM	Jupiter 60 US Asc.	Stocks, T-Bonds, US \$			
6/27 AC	Neptune/Pisces Retrograde	C.I., OIL			
6/28 AC	New Moon/Cancer Apogee	Financials, Grains, Precious Metals, SILVER			
7/01 AC	Jupiter 120 US N. Node	Stocks, T-Bonds, US \$			

JUNE 2022 MARKET MONITOR LIST

The June planetary analysis indicates that the best areas to monitor this month are: 1) Stocks; 2) C.I./CRB; 3) Oil; 4) Oats; 5) Corn: 6) T-Bonds; 7 tie) Soybeans & US \$: 8) Silver; 9 tie) Cattle & Cotton; 10) Wheat; 11) Copper; 12) Gold & OJ; 13) Coffee; 14) *DJIA and 15) *Nasdaq.

STOCKS

Page 3

4/29 SPX CL 4131.93

5/27 SPX CL 4158.24

May Review – "The end of April had a huge cluster, with Pluto turning Retrograde and a Solar Eclipse over the 4/29 weekend. This coincided with a huge day down 4/29, which was the 15th biggest point drop for the DJIA on record. 4/29, the S&P 500 low of the day was only about 10 handles above the low of the year, which was at the 4115 level, and that is the current support level. There is no doubt that currently the Stock Market is in a down trend. Astrologically, the coming month looks like another big month. The top Astro events for May are: 5/9 AC - Mercury turns retrograde; 5/10 AC – Geo Jupiter enters Aries; 5/12 AC – Saturn Parallel Latitude US Moon; 5/13 AC – Moon's North Node Parallel US North Node; 5/13 AC – Venus Aphelion; 5/13 AC – Full Moon – Lunar Eclipse; 5/16 AC Mercury 0 South Latitude; 5/27 AC Mercury Aphelion; 5/27 AC – Jupiter Parallel Latitude Neptune; 5/27 AC - Helio Saturn Contra-Parallel Uranus; and 5/27 – New Moon in Gemini. Please note that the two biggest clusters are 5/13 AC and 5/27 AC. Those dates are supported below by the Market Math and Fibonacci dates."

Results -

Market Math -

5/12 = 813 Music Math days > 2/19/2020 Major Top 5/14 (Sat.) = 5,329 (73^2) days > 10/11/2007 Major Top 5/14 (Sat.) = 33,856 (184^2) days > 9/03/1929 MAJOR TOP 5/19 = 29,241 (171^2) days > 4/28/1942 Major Low

5/12 was a very good low. 5/14 (Saturday = $5/16 \ge 2$) was close in price and one day ahead of a a good high. 5/19 was close in price and one day ahead of the low of the month. Score – 4 out of 4 good dates = 100%.

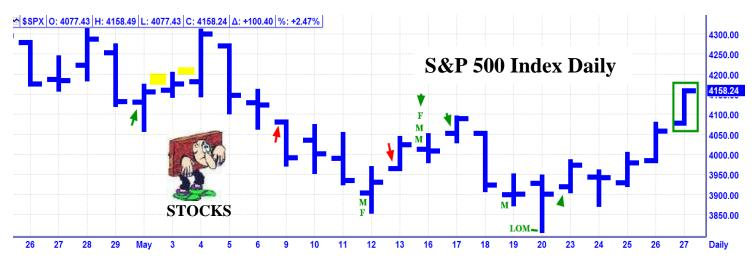
Fibonacci - 5/3, 5/12, 5/16. 5/28

5/3 was a pass. 5/12 was a very good low. 5/16 was close in price and one day ahead of a very good high. Score -3 out of 3 good days = 100%.

Astro - 5/2, 5/4, 5/9, 5/13, *5/16*, 5/17, 5/23, *5/27*

5/2 was a very good short term low. 5/4 was a pass. 5/9 and 5/13 were not effective. 5/16 was close in price and one day ahead of a very good high. 5/17 was a very good high. 5/23 was close in price and one day past the low of the month. Score – 4 out of 6 good dates = 66.67%.

Total Score - 11 out of 13 good dates = 84.62%.



LEGEND: If it is Green it is a winner. If it is Red it is a miss. A Green encircled bar at the end of the month, is still open to evaluation due to a lack of time. A Yellow Bar is a Pass. Astro Date = Arrow. D = DJIA. F = Fibonacci. M = Market Math. N = NYSE. S = S&P. U = US Fed. B = BankEn/Fed. LOM = Low of the Month. HOM = High of the Month.

Stocks Continued -

June Update – The S&P 500 had a strong downtrend for the first three weeks of May. From the 5/20 low, the market rallied strongly into the 5/27 three day weekend.

The top Astro events for June are: 5/27 AC Mercury Aphelion; 5/27 AC – Jupiter Parallel Latitude Neptune; 5/27 AC - Helio Saturn Contra-Parallel Uranus; 5/27 AC – New Moon in Gemini; 6/02 AC – Mercury Direct; 6/03 PM – Uranus Contra-Parallel US Moon; 6/03 AC – Saturn Retrograde; and 6/03 AC – Helio Jupiter 0 Neptune; 6/07 AC – Helio Jupiter Parallel Neptune; 6/13 AC – Full Moon at Perigee; 6/14 AC – Jupiter 90 US Jupiter; 6/16 AM – Mercury Maximum Elongation West; 6/17 AC – Saturn Parallel Neptune; 6/17 AC Mars Perihelion; 6'/17 AC – Jupiter Contra-Parallel Latitude US Neptune; 6/27 AC – Neptune Retrograde; 6/28 AC New Moon Apogee; and 7/01 AC – Jupiter 120 US North Node.

Short Term – The S&P 500 rallied very strongly into the 5/27 three day weekend to close at 4158.32, very near the high of the day. This was more than a 9% recovery from the 5/20 low at 3810.32. The 5/27 weekend has a huge cluster of Astro and Market Math points for a high probability for a change in trend, when the market resumes on 5/31. An ideal scenario is for the S&P 500 to rally to the 4193 area, which would be a Fibonacci .382 retracement from the 5/20 low. Watch for a possible peak at that level. If that level doesn't hold, the potential is for the rally to continue higher into the 4314 area.

Market Math -

5/28 (Sat.) = 8,100 (90^2) days > 3/24/2000 MAJOR TOP 6/09 = 841 (29^2) days > 2/19/2020 MAJOR TOP 6/18 (Sat.) = 17,358 Music days > 12/09/1974 MAJOR LOW

*DJIA – <u>6/6</u>, 6/13, 6/27

*NASD - <u>5/31</u>

Fibonacci – 5/31, 6/6, 6/8, 6/16, 6/21, 6/27

Astro - 5/31, 6/6, 6/14, 6/15, 6/16, 6/21, 6/28, 6/29, 7/1 AC

4/29 ZB U22 CL 139-23

T-BONDS

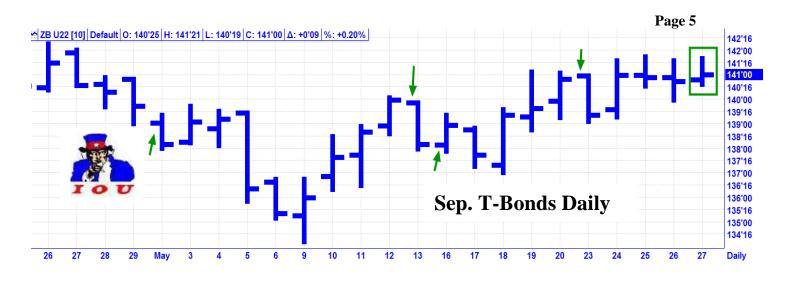
5/27 ZB U22 CL 141-00

May Review – "T-Bonds had a sharp decline for most of the past month. The top Astro events for T-Bonds in the coming month are: 5/12 AC – Saturn Parallel Latitude US Moon; 5/13 AC – Moon's North Node Parallel US North Node; 5/13 AC – Moon's North Node 120 US Neptune; 5/13 AC – Full Moon – Lunar Eclipse; 5/23 AM – Jupiter 90 US Venus; and 5/27 – New Moon in Gemini. Key Dates – 5/2, 5/13, <u>*5/16*</u>, 5/23, 5/27 AC"

Results -5/2 was a short term low. 5/13 was very close in price and one day past a good high. 5/16 was a short term low. 5/23 was a short term high. Score -4 out of 4 good dates = 100%.

June Update – T-Bonds declined sharply into a 5/9 low with 30 year US Treasury Rates getting back to a level not seen since 2018. Since that low, T-Bonds have had a 7 handle recovery. The top Astro events for T-Bonds this month are: 5/31 – New Moon; 6/03 PM – Uranus Contra-Parallel US Moon; 6/13 AC – Full Moon at Perigee; 6/14 AC – Jupiter 90 US Jupiter; 6/17 AC – Jupiter Contra-Parallel US Neptune; 6/28 AC – New Moon Apogee; and 7/01 AC – Jupiter 120 US Moon's North Node.

Key Dates - 5/31, 5/14, 5/21, 5/29, 7/1 AC



<u>US DOLLAR</u>

5/27 DX M22 CL 101.650

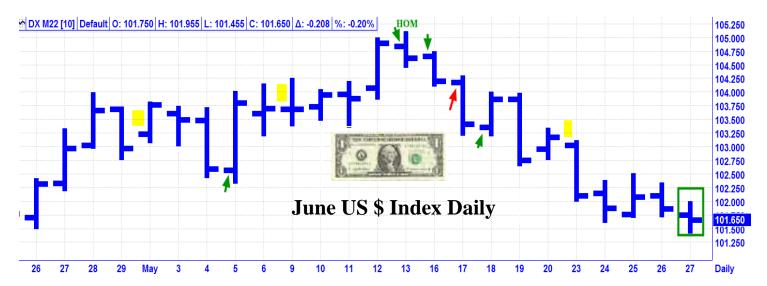
May Review – "The US Dollar Index has been in a strong uptrend for most of the past month. The top Astro events for the coming month are: 5/12 AC – Saturn Parallel Latitude US Moon; 5/13 AC – Moon's North Node Parallel US North Node; 5/13 AC – Moon's North Node 120 US Neptune; 5/13 AC – Full Moon – Lunar Eclipse; 5/23 AM – Jupiter 90 US Venus; and 5/27 – New Moon in Gemini. Key Dates – <u>5/2</u>, 5/5, 5/9, 513, <u>*5/16*</u>, 5/17-18, 5/23, <u>5/27 AC</u>"

Results -5/2 was a pass. 5/5 was a very good low. 5/9 was a pass. 5/13 was the exact high of the month. 5/16 was very close in price and one day past the high of the month. 5/17 was not effective. 5/18 was a short term low. 5/23 was a pass. Score -4 out of 5 good dates = 80%.

June Update – It looks like the US Dollar rallied to a major high on 5/13 and then declined into the end of the month. The top Astro events for the US Dollar this month are: 5/31 – New Moon; 6/03 PM – Uranus Contra-Parallel US Moon; 6/13 AC – Full Moon at Perigee; 6/14 AC – Jupiter 90 US Jupiter; 6/17 AC – Jupiter Contra-Parallel US Neptune; 6/28 AC – New Moon Apogee; and 7/01 AC – Jupiter 120 US Moon's North Node.

Key Dates - 5/31, 6/6, 6/14, 6/15, 6/21, 6/22, 6/29, 7/1 AC

4/29 DX M22 CL 103.250



4/29 SI N22 CL 22.785

5/27 SI N22 CL 22.135

May Review – "Despite the inflation news, Silver finished the past month significantly lower. This confirms the old adage, "trade the news and you will lose". LOL! Technically, Silver closed on it's low of the month going into the 4/29 weekend with a Solar Eclipse. That means there is a good chance for a low on Monday, 5/2. Key Dates – 5/2, 5/16, 5/27 AC"

Results -5/2 was a short term low. 5/16 was close in price and one day past the low of the month. Score -2 out of 2 good dates = 100%.

June Update – Silver declined in the first half of May into a 5/13 low, near the 5/16 Full Moon Lunar Eclipse. The top Astro events for Silver this month are: 5/27 AC – New Moon; 6/13 AC – Full Moon at Perigee: 6/14 AC – Jupiter 45 Moon's North Node; and 6/28 AC – New Moon in Cancer at Apogee.



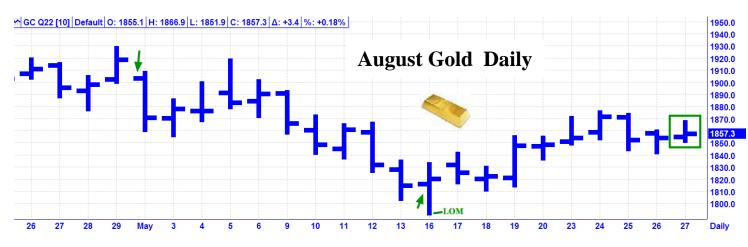
Key Dates - 5/31, 6/14, 6/15, 6/29

May Review – "The past month, Gold traded in a wide trading range and finished April near its lows. Key Dates – 5/2, 5/16, 5/27 AC"

Results -5/2 was close in price and one day past a short term high. 5/16 was the exact low of the month and a very good low. Score -2 out of 2 good dates = 100%.

June Update – During May, Gold had a large decline into mid month with a low near the 5/16 Lunar Eclipse. The top Astro events for this month are: 5/27 AC – New Moon; 6/13 AC – Full Moon at Perigee: 6/17 AC – Mars Perihelion; and 6/28 AC – New Moon at Apogee.

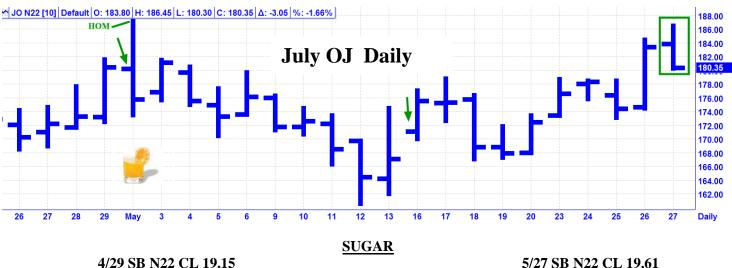
Key Dates - 5/31, 6/14, 6/21, 6/29



May Review - "OJ had a strong uptrend for much of the past month, hitting multi-year highs. Key Dates – 5/2, 5/16, 5/27 AC"

Results -5/2 was the exact high of the month. 5/16 was close in price and one day ahead of a short term high. Score -2 out of 2 good dates = 100%.

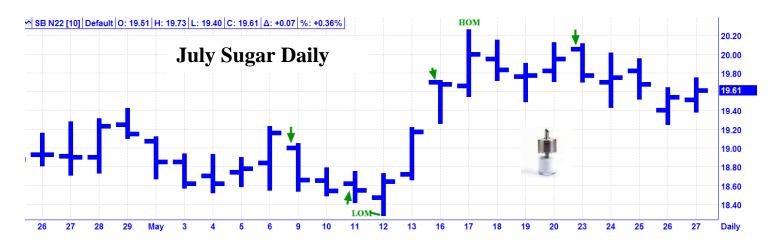
June Update – OJ made a 5/2 high, declined into mid-month, and then rallied into the end of the month. The top Astro events for OJ this month are: 5/27 AC – New Moon; 6/13 AC – Full Moon at Perigee: 6/17 AC – Mars Perihelion; and 6/28 AC – New Moon at Apogee.



Key Dates - 5/31, 6/14, 6/21, 6/29

May Review Only – "Sugar had a roller coaster month in April, with a good rally into mid month and then back to the lows at month's end. The top Astro event for Sugar in May is 5/13 AC – Venus Aphelion. Key Dates - 5/9, 5/11, 5/16, 5/23"

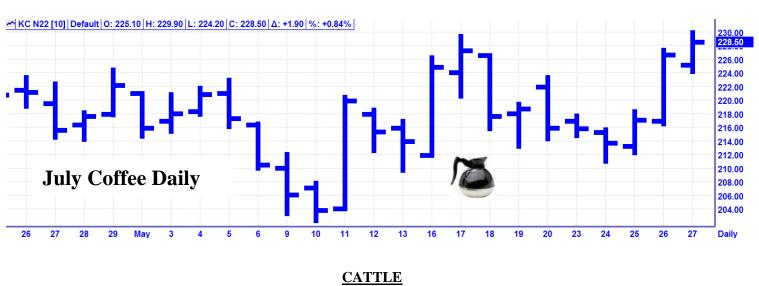
Results -5/9 was very close in price and one day past a very good high. 5/11 was very close in price and one day ahead of a very good low and the low of the month. 5/16 was close in price and one day ahead of the high of the month. 5/23 was a good high. Score – 4 out of 4 good dates = 100%.



COFFEE

5/27 KC N22 CL 228.50

June New – Following a large mid May decline. Coffee rallied strongly into the end of the month. The top Astro events for Coffee this month are: 5/27 AC – Helio Saturn Contra-Parallel Uranus; 6/8 AC – Saturn Retrograde; and 6/17 AC – Saturn Parallel Neptune.



Key Dates - 5/31, <u>6/6</u>, 6/10, <u>6/21</u>, 7/1

4/29 KC N22 CL 222.10

4/29 LE Q22 CL 135.275

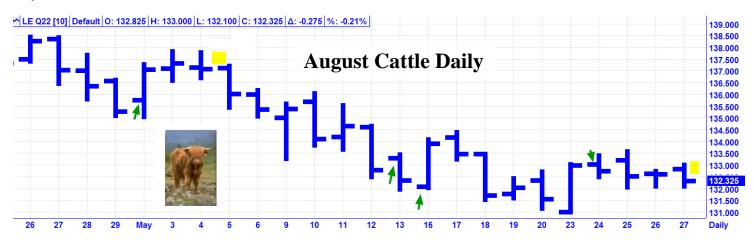
5/27 LE Q22 CL 132.325

May Review – "Following a roller coaster month, Cattle finished near it's low of the month going into the 4/29 weekend with a Solar Eclipse in Taurus. That means there is a good chance for a low on Monday, 5/2. The top Astro event for May is 5/13 AC with Venus Aphelion. Venus is the ruling planet for Cattle. Key Dates – 5/2, 5/5, 5/13, 5/16, 5/24, 5/27 AC"

Results -5/2 was a good low. 5/5 was a pass. 5/13 was close in price and one day ahead of a short term low. 5/16 was a good short term low. 5/24 was a short term high. 5/27 AC is a pass. Score -4 out of 4 good dates = 100%.

June Update – Cattle declined into mid-May and then traded in a mostly sideways trading range into the end of the month. The top Astro events for Cattle this month are: 5/27 AC - Helio Saturn Contra-Parallel Uranus in Taurus; and 6/2 AC – Mercury in Taurus turns Direct.

Key Dates - 5/31, 6/3, 6/13, 6/15, 6/16, 7/1 AC



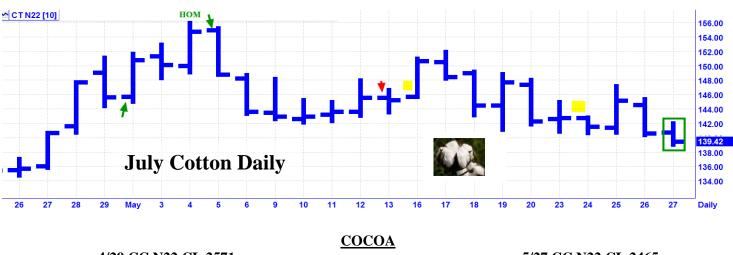
COTTON

4/29 CT N22 CL 145.63

May Review – "Cotton finished April near it's high of the month going into the 4/29 weekend with a Solar Eclipse in Taurus, it's ruling sign. That means there is a good chance for a high on Monday, 5/2. The top Astro event for May is 5/13 AC with Venus Aphelion. Venus is the ruling planet for Cotton. Key Dates - 5/2, 5/5, 5/13, 5/16, 5/24, 5/27 AC"

Results -5/2 was a good pullback low. 5/5 was very close in price and one day past a very good high, which was the high of the month. 5/13 was not effective. 5/16 and 5/24 were passes. Score – 2 out 3 good dates = 66.67%.

June Update – Following a 5/4 high of the month, Cotton had a zig zag decline into the end of the month. The top Astro events for June are: 5/27 AC - Helio Saturn Contra-Parallel Uranus in Taurus; and 6/2 AC – Mercury in Taurus turns Direct.



Key Dates - 5/31, 6/3, 6/13, 6/15, 6/16, 7/1 AC

4/29 CC N22 CL 2571

5/27 CC N22 CL 2465

May Review Only- "Cocoa is back on our Astro radar. During the past month, Cocoa traded in a wide trading range with a downward bias. The top Astro event of the month is that 5/13 AC, there will be a Lunar Eclipse in Scorpio, which is the ruling sign for Cocoa. Key Date -5/4, 512, 5/16, 5/20, 5/23"

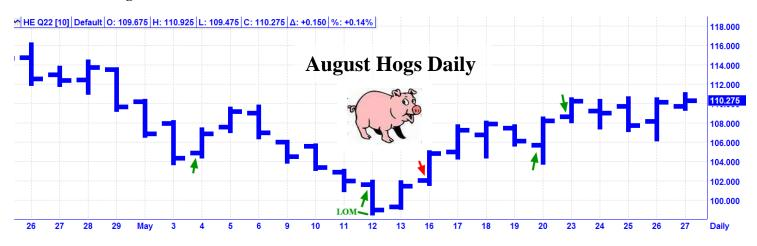
Results -5/4 was close in price and one day past the high of the month. 5/12 was close in price and one day ahead of a good low. 5/16 was close in price and one day ahead of a good high. 5/20 was not effective. 5/23 was a short term low. Score – 4 out of 5 good dates = 80%.



4/29 HE Q22 CL 109.650

May Review Only – "Hogs are back on our Astro radar. Hogs were in a downtrend for much of the past month. The top Astro event of the month is that 5/13 AC, there will be a Lunar Eclipse in Scorpio, which is the ruling sign for Hogs. Key Date – 5/4, 512, 5/16, 5/20, 5/23"

Results -5/4 was very close in price and one day past a good short term low. 5/12 was a very good low and the exact low of the month. 5/16 was not effective. 5/20 was a short term low. 5/23 was a short term high. Score -4 out of 5 good dates = 80%.



GRAINS

The historical short term key to the grains, especially Corn and Soybeans, has been a combination of the lunar cycle and the movements of Mercury. These markets tend to make short term reversals on New Moons and Full Moons. Historically, Full Moons have been lows and New Moons have usually been highs. However, recently this pattern has been inverted. Mercury turns retrograde approximately every 120 days, for a period of about 21 days. Grains tend to make highs at Mercury Retrograde and lows when it turns Direct. For example, Mercury turned Retrograde in Gemini 5/09 AC and will turn Direct in Taurus 6/2 AC.

An ideal lunar cycle setup is when a market has a sizeable move into a Full Moon or a New Moon.

June Key Dates:

- 5/27 AC Mercury Aphelion Corn, Oats, Soybeans, Wheat.
- 5/27 AC Jupiter Parallel Latitude Neptune Oats.
- 5/27 AC New Moon in Gemini Corn, Oats, Soybeans, Wheat.
- 6/02 AC Mercury in Taurus turns Direct Corn, Oats, Soybeans, Wheat.
- 6/13 AC Full Moon/Sagittarius Perigee Corn, OATS, Soybeans, Wheat.
- 6/14 AC Jupiter 45 North Node Oats.
- 6/16 AM Mercury Max. Elongation West Corn, Oats, Soybeans, Wheat.
- 6/17 AC Mars Perihelion Corn.
- 6/28 AC New Moon/Cancer Apogee Corn, Oats, Soybeans, Wheat.

HOGS

Page 11

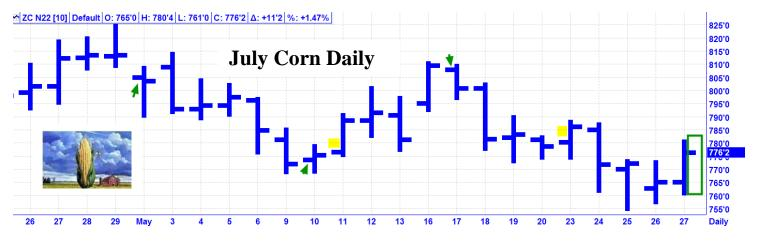
May Review – "Corn has been moving higher for the past month. 4/29 AC was a Solar Eclipse. Corn finished April near its high of the month. That means there is a good chance for a high on 5/2. The top Astro events for May are: 5/9 AC – Mercury turns Retrograde; 5/13 AC – Lunar Eclipse; 5/16 AC – Mercury 0 South Latitude; and 5/27 AC – Mercury Aphelion & New Moon in Gemini. Key Dates – 5/2, 5/10, 5/11, 5/17, 5/23, 5/27 AC"

Results -5/2 was a one day low. 5/10 was very close in price and one day past a very good low. 5/11 was a pass. 5/17 was very close in price and one day past a very good high. 5/23 was a pass. Score -3 out of 3 good dates = 100%.

June Update – During May, Corn traded mostly in a wide trading range with a downward bias. The top Astro events for this month are: 5/27 AC – Mercury Aphelion; 5/27 AC – New Moon; 6/02 AC – Mercury turns Direct; 6/13 AC – Full Moon Perigee; 6/16 AM – Mercury Max. Elong. West; 6/17 AC – Mars Perihelion; and 6/28 AC – New Moon Apogee.

Key Dates - 5/31, 6/3, 6/13, 6/14, 6/16, 6/21, 6/29, 7/1 AC

4/29 ZO N22 CL 6592



OATS

5/27 ZO N22 CL 7056

May Review – "Oats had a big rally into mid April and then a big decline into the end of the month. Given that Oats are often a leading indicator for the Grain complex, this may be an indication that the Grain complex will soon be topping and turning down. Keep in mind that Oats, on average lead the Grains by about 2 -3 months. The top Astro events for Oats this month are: 4/29 AC – Solar Eclipse; 5/9 AC – Mercury turns Retrograde; 5/13 AC – Full Moon – Lunar Eclipse; 5/16 AC – Mercury 0 South Latitude; and 5/27 AC – Mercury Aphelion; Jupiter Parallel Latitude Neptune; & New Moon in Gemini. Key Dates – 5/2, 5/10, 5/11, 5/16, 5/17, 5/23, 5/27 AC"

Results -5/2 was a short term low. 5/10 was close in price and one day past the low of the month. 5/11 was a very good low. 5/16 was close in price and one day ahead of a good high. 5/17 was a good high. 5/23 was very close in price and one day past a very good low. Score -6 out of 6 good dates = 100%.

June Update – Oats prices declined into mid month and then rallied strongly into the end of the month. The top Astro events for the coming month are: 5/27 AC – Mercury Aphelion; 5/27 AC – Jupiter Parallel Latitude Neptune: 5/27 AC – New Moon: 6/02 AC – Mercury turns Direct; 6/13 AC – Full Moon/Sagittarius Perigee; 6/14 AC – Jupiter 45 North Node; 6/16 AM – Mercury Max. Elongation West; and 6/28 AC – New Moon/Cancer Apogee.

Key Dates - <u>*5/31*</u>, 6/3, 6/8, <u>6/14</u>, 6/16, 6/29, 6/30, 7/1 AC

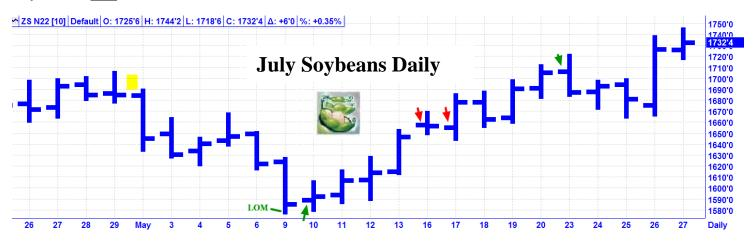


May Review – "Following a decline into a 4/4 low, Soybeans had a good rally into the 3rd week of the month. During the last week of April, Soybeans mostly traded sideways, which makes it difficult to forecast a trend reversal. Given that, here are the top Astro events: 4/29 AC – Solar Eclipse; 5/9 AC – Mercury turns Retrograde; 5/13 AC – Lunar Eclipse; 5/16 AC – Mercury 0 South Latitude; and 5/27 AC – Mercury Aphelion & New Moon in Gemini. Key Dates – 5/2, 5/10, 5/16, 5/17, 5/23, 5/27 AC"

Results -5/2 was a pass. 5/10 was very close in price and one day past a very good low, which was the low of the month. 5/16 and 5/17 were not effective. 5/23 was a good short term high. Score -2 out of 4 good dates = 50%.

June Update – Soybeans had a strong downtrend into a 5/9 low of the month and then an even stronger up trend into the end of the month. The top Astro events for the coming month are: 5/27 AC – Mercury Aphelion; 5/27 AC – New Moon; 6/02 AC – Mercury turns Direct; 6/13 AC – Full Moon Perigee; 6/16 AM – Mercury Maximum Elongation West; and 6/28 AC – New Moon Apogee.

Key Dates – <u>5/31</u>, 6/14, 6/16, 6/29, 6/30, 7/1 AC



WHEAT

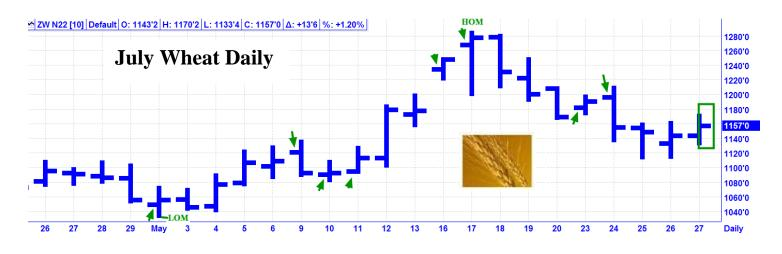
4/29 ZW N22 CL 10550

5/27 ZW N22 CL 11570

May Review – "4/29 AC was a Solar Eclipse. Wheat finished April with a good drop on 4/29. That means there is a good chance for a low on 5/2. The top Astro events for May are: 5/9 AC – Mercury turns Retrograde; 5/13 AC – Venus Aphelion & a Lunar Eclipse; 5/16 AC – Mercury 0 South Latitude; and 5/27 AC – Mercury Aphelion & New Moon in Gemini. Key Dates – 5/2, 5/9, 5/10, 5/11, 5/16, 5/17, 5/23, 5/24, 5/27AC"

Results -5/2 was the exact low of the month and a very good low. 5/9 was a short term high. 5/10 was a very good low. 5/11 was very close in price and one day past the 5/10 low. 5/16 was close in price and one day ahead of the high of the month. 5/17 was the exact high of the month. 5/23 was very close in price and one day past a short term low. 5/24 was a short term high. Score -8 out of 8 good dates = 100%.

June Update – Wheat had a shallow pullback into the 5/2 low of the month and then a strong rally into a 5/17 high of the month. From that high, Wheat declined into a 5/26 low. The top Astro events for Wheat this month are: 5/27 AC – Mercury Aphelion; 5/27 AC – New Moon; 6/02 AC – Mercury turns Direct; 6/13 AC – Full Moon Perigee; 6/16 AM – Mercury Maximum Elongation West; and 6/28 AC – New Moon Apogee.



Key Dates - 5/31, 6/3, 6/14, 6/16, 6/29, 7/1 AC

MARTIAN MARKETS OF THE MONTH REVIEW

4/25 AC – Helio Mars entered Aquarius. Aquarius is the ruling sign for Copper. Secondarily, Aquarius is harmonically related to Taurus – Cattle & Cotton; Leo – Corn, Gold & OJ; Libra – Sugar & Wheat; and Scorpio – Cocoa, Hogs, T-Bonds.

5/24 AC – Geo Mars entered Aries –Aries is the ruling sign for Iron & Steel. Unfortunately, there aren't any liquid futures markets for this sign. Secondarily, the following are harmonically related – Cancer - Silver; Leo _ Corn, Gold, OJ; Libra – Sugar & Wheat; Sagittarius – Oats; and Capricorn – Coffee

<u>COPPER</u>

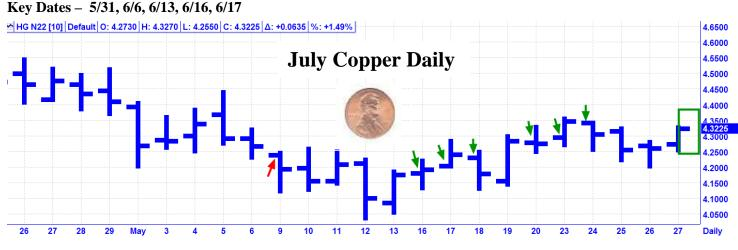
4/29 HG N22 CL 4.3865

5/27 HG N22 CL 4.3225

May Review – "Copper traded mostly sideway for the first three weeks of last month and then broke sharply to the downside. The top Astro events for May are: 5/11 AC – Geo Jupiter 45 Uranus; 5/13 AC – Venus Aphelion; & 5/27 AC Helio Saturn in Aquarius Contra-Parallel Uranus. Aquarius is the ruling sign and Uranus is a ruling planet for Copper. Key Dates – 5/9, 5/16, 5/17, 5/18, 5/20, 5/23, 5/24, 5/27 AC"

Results -5/9 was not effective. 5/16 was close in price and one day ahead of a short term high. 5/17 was a short term high. 5/18 was very close in price and one day past the 5/17 short term high. 5/20 was close in price and one day ahead of a short term high. 5/23 was a short term high. 5/24 was very close in price and one day past the 5/23 short term high. Score -6 out of 7 good dates = 85.71%.

June Update – During the past month, Copper had a large decline into a 5/12 low of the month. From that low, Copper rebounded about half way back into the end of the month. The top Astro events for the coming month are: 5/27 AC – Helio Saturn in Aquarius Contra-Parallel Uranus: 6/3 – Saturn in Aquarius turns Retrograde; and 6/17 AC – Saturn in Aquarius Parallel Neptune.



MARTIAN MARKETS OF THE MONTH NEW

6/10 AC – Helio Mars enters Pisces –Pisces is the ruling sign for the Commodity Index, Inflation, and Oil. Secondarily, the following are harmonically related – Cancer - Silver; Virgo – Soybeans; Scorpio – Cocoa, Hogs, & T-Bonds; and Sagittarius – Oats.

COMMODITY INDEX - CRB

4/29 CRB CL 308.27

5/27 CRB CL 320.52

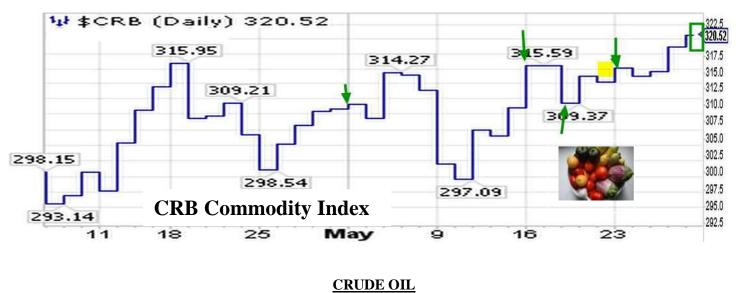
May Review – "The CRB had a slight uptrend into the 4/29 weekend when there was a Solar Eclipse. This leans toward a possible high on 5/2. The top Astro events for May are: 5/13 AC – Full Moon Lunar Eclipse: & 5/27 AC – Jupiter Parallel Latitude Neptune and New Moon in Gemini. Key Dates – 5/2, 5/16, 5/18, 5/20, 5/23, <u>5/27 AC</u>"

Results -5/2 was a short term high. 5/16 was a good high. 5/18 was a good low. 5/20 was a pass. 5/23 was a short term high. Score -4 out of 4 good date = 100%.

June Update – During the past month, the CRB traded in a wide trading range with an upward bias, reaching an 11 year high. That may reflect that about 11 years ago, Jupiter was in Pisces, which is the inflation sign. Jupiter is an 11 $\frac{1}{2}$ year cycle. Geo Jupiter was recently in Pisces and Helio Jupiter is still in Pisces. The top Astro events for the Commodity Index/CRB are: 5/27 AC New Moon; 5/27 AC - Jupiter Parallel Latitude Neptune in Pisces; 6/3 AC – Helio Jupiter in Pisces 0 Neptune in Pisces; 6/7 AC – Helio Jupiter in Pisces Parallel Neptune in Pisces; 6/10 AC Helio Mars enters Pisces: 6/13 AC – Full Moon – Perigee; 6/17 AC – Saturn Parallel Neptune in Pisces; Jupiter Contra-Parallel Latitude US Neptune; 6/27 AC - Neptune in Pisces turns Retrograde; and 6/28 AC – New Moon at Apogee.

Key Dates - <u>5/31</u>, <u>6/6</u>, <u>6/8</u>, <u>6/13</u>, <u>6/14</u>, <u>6/21</u>, <u>6/28</u>, <u>6/29</u>





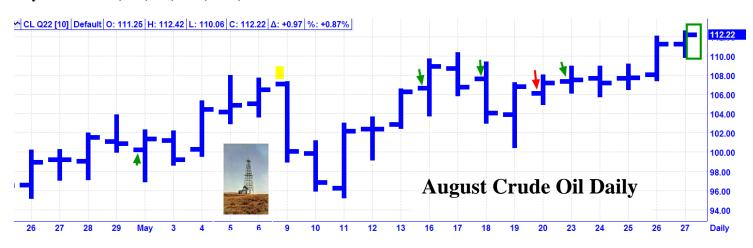
4/29 CL O22 CL 100.88

5/27 CL Q22 CL 112.22

May Review – "Last month we featured Oil as one of the top markets and we got some great swings and big moves. One of the top featured dates for Oil was the 4/12 AM – Jupiter in Pisces 0 Neptune in Pisces. As you can see below, this was very close to the low of the month. Looking ahead, the top Astro events for May are: 5/13 AC – Full Moon Lunar Eclipse: & 5/27 AC – Jupiter Parallel Latitude Neptune and New Moon in Gemini. Key Dates – 5/2, 5/9, 5/16, 5/18, 5/20, <u>5/23, 5/27 AC</u>"

Results -5/2 was a short term low. 5/9 was a pass. 5/16 was close in price and one day ahead of a good short term high. 5/18 was very close in price and one day past the 5/17 short term high. 5/20 was not effective. 5/23 was a short term high. Score -4 out of 5 good dates = 80%.

June Update – Crude Oil has been in a strong uptrend. However, following a 5/5 peak, there was a large and quick decline into a 5/11 low of the month. From that low, Crude Oil zig zagged into a month end high of the month. The top Astro events for the coming month are: 5/27 AC New Moon; 5/27 AC - Jupiter Parallel Latitude Neptune in Pisces; 6/3 AC – Helio Jupiter in Pisces 0 Neptune in Pisces; 6/7 AC – Helio Jupiter in Pisces Parallel Neptune in Pisces; 6/10 AC Helio Mars enters Pisces; 6/13 AC – Full Moon – Perigee; 6/17 AC – Saturn Parallel Neptune in Pisces; Jupiter Contra-Parallel Latitude US Neptune; 6/27 AC - Neptune in Pisces turns Retrograde; and 6/28 AC – New Moon at Apogee.



Key Dates - 5/31, 6/6, 6/8, 6/14, 6/21, 6/28

SPECIAL ANNOUNCEMENTS

GET THE FRACTAL FUTURES FORECAST NOW!

FREE! - The 2021 Fractal Futures Forecasts Results are available now FREE, just for asking! This covers approximately 27 major futures markets. You can also get a free 10 minute class to explain how you can use these charts. Many of these charts are amazingly accurate. It's educational! It's simple! It's free! It comes with a money back guarantee. Call Today!

The 2022 Fractal Forecast is available now! Subscribers can get this for 50% off = \$120 for 27 markets for the rest of 2022. You can get a free 10 minute class on how to use this. Contact me today!

Time Zone – As of March 13, 2022, 2:00 AM, we are observing Eastern Daylight Time (GMT -4).

Holiday Schedule – Monday, June 20th is a US market holiday. Also, Monday, July 4th is a US market holiday.

Publishing Schedule – The July letters will be published the late night of Monday, July 4th.

Contact - Please note that our direct telephone number is 239-594-3939. International clients can call me for free on Skype at nwinski_1. You can reach me during market hours, or leave a message any time and I will call you back as soon as possible. I look forward to helping you.

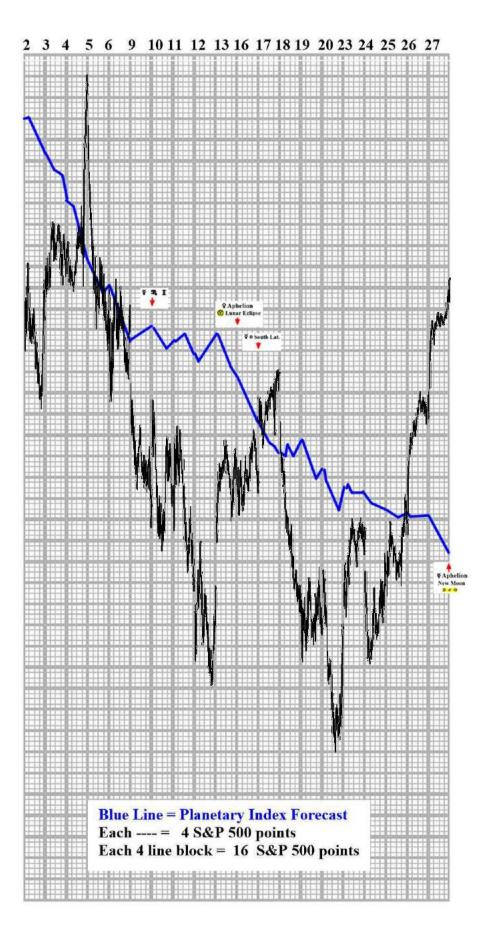
Thank You!

GOOD TRADING!

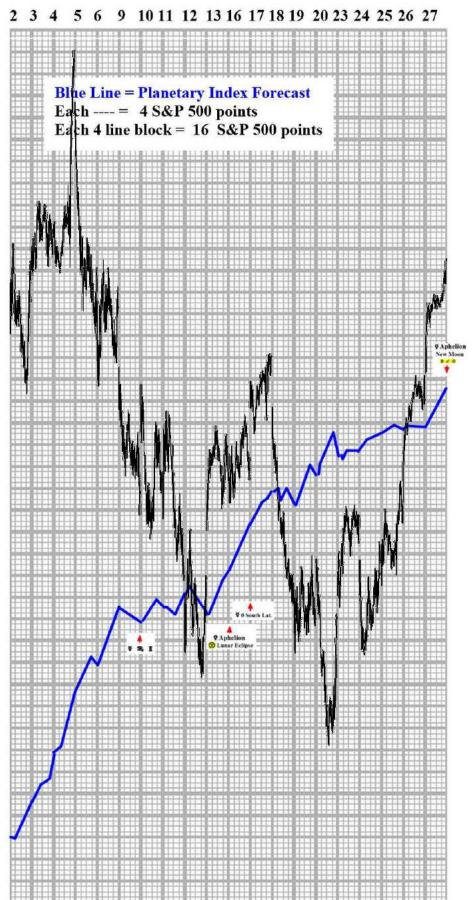
All of the material contained herein is the sole opinion of Norm Winski, the publisher of Astro-Trend Publication. Norm Winski will not be held responsible for accidental oversights, typos, or incorrect information from any sources that generate any of the opinions and comments found in this publication. Futures, Options on futures, and Forex trading carry significant risk, and is not for every investor. Only risk capital should be used. Past performance is not necessarily indicative of future results. Any person who chooses to use this information as a basis for any of their trading assumes all the liability and risk for themselves and hereby and absolutely agrees to indemnify and hold harmless Norm Winski. Risk may be more than the funds deposited in a trading account.



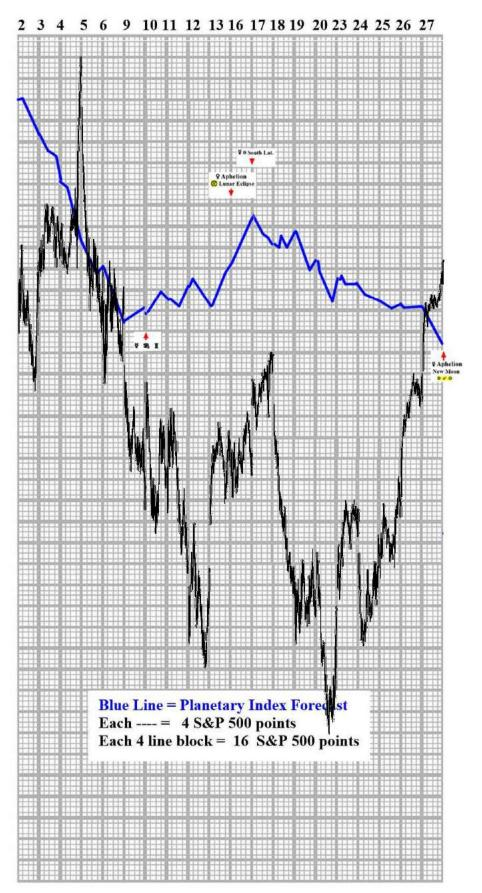
ASTRO-TREND MAY 2022 STOCK MARKET FORECAST PLANETARY INDEX



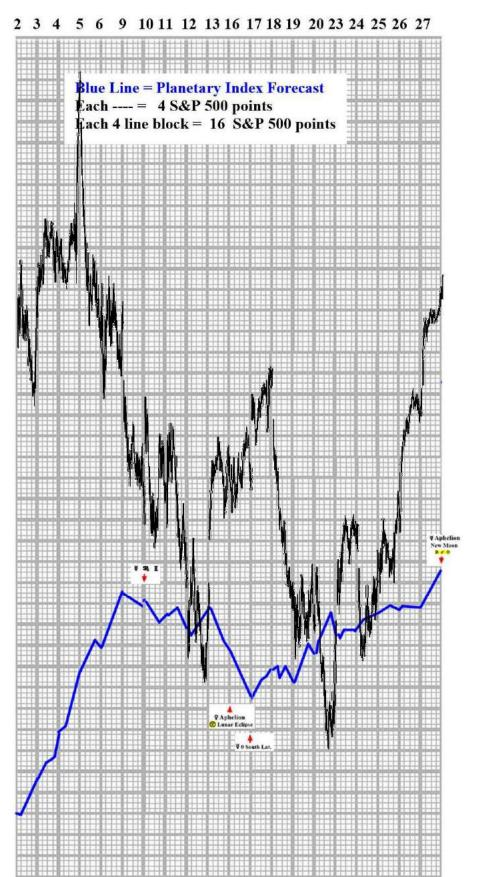
ASTRO-TREND MAY 2022 STOCK MARKET FORECAST PLANETARY INDEX INVERTED



ASTRO-TREND MAY 2022 STOCK MARKET FORECAST POLARITY ADJUSTED PLANETARY INDEX



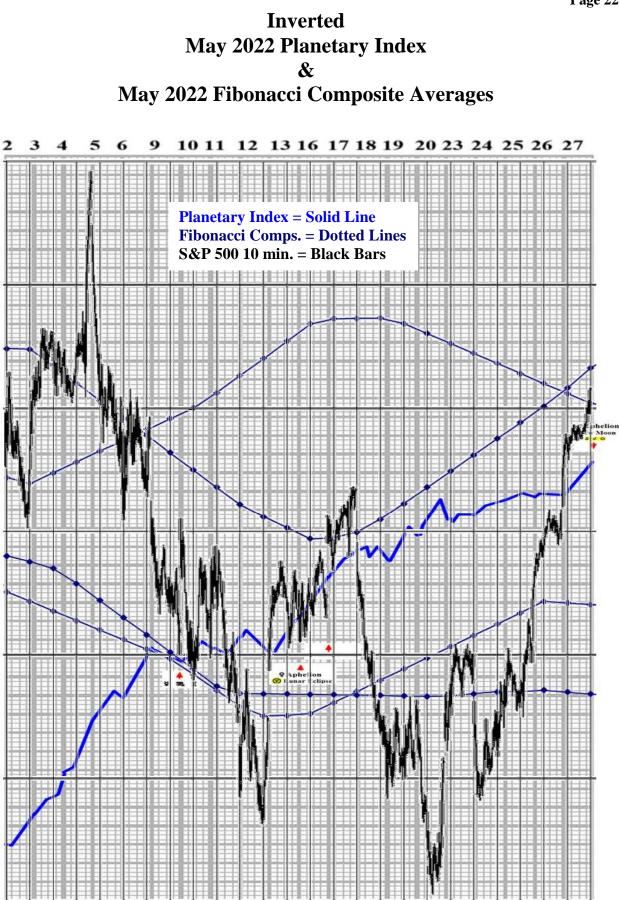




May 2022 Planetary Index







FUTURES AND OPTIONS TRADING IS NOT SUITABLE FOR ALL INVESTORS. THE RISK OF LOSS IS SUBSTANTIAL. AN INVESTOR COULD LOSE MORE THAN THE INITIAL INVESTMENT. PAST PERFORMANCE IS NOT NECESSARILY INDICATIVE OF FUTURE RESULTS.

Page 23

June 2022 ASTRO-TREND KEY DATE ACTIVITY CALENDAR

31 1	2 3 6 7 8 9 10 13 14 15 16 17 21 22 23 24 27 28 29 30 1	
$\begin{array}{c c} \hline \\ \hline \\ CATTLE & \underline{x} \\ 20 \\ \hline \end{array}$	$\begin{array}{ $	
 COFFEE <u>X x</u> 8	$\begin{vmatrix} & & - \\ & & & - \\ & & & & & - \\ & & \frac{x}{x} x & & \frac{x}{x} & \frac{x}{x} x & & & & & & 10 \\ & & \frac{x}{x} x & & x & \frac{x}{x} & \frac{x}{x} x & & & \frac{x}{x} & & \frac{x}{x} & \frac{x}{x} \\ & & 18 & & & & 8 & & & & 22 & & x & & & & & 10 \\ \end{vmatrix}$	
COPPER <u>X</u> $\underline{\mathbf{x}}$		
28 CORN <u>X</u> 38	X x x x x x x x x x x x x x x x x	
COTTON <u>x</u>		
20 CI/CRB <u>X X</u>		
48 8 GOLD <u>X</u> 18		
18 HOGS x	$\begin{vmatrix} & & & & & & \overline{16} & \overline{1} & & \overline{18} & & & \overline{18} & & & \overline{18} & & \\ & & \mathbf{x} \mathbf{x} & & & \mathbf{xx} & \mathbf{x} \mathbf{x} \mathbf{x} & & \mathbf{x} & & & & \\ & & & & & $	
LUNAR \underline{x}		
Mars	8	
 Mercury <u>x</u>	$ \begin{array}{c c c c c c c c c c c c c c c c c c c $	
 <u>31 1</u>		
NEPTUNE		
OATS <u>x</u> x 62	$\begin{vmatrix} & & & & & & & & & & $	
OIL <u>X X</u> 58 8	$\begin{vmatrix} x & x & x & x \\ & 48 & 10 & 56 & 8 \\ & 26 & 46 & & 28 \\ & 14 & 28 & & & & & & & & & & $	
OPEC X X		
18 SATURN	$ 16 \overline{16} \overline{18} \overline{18} \overline{18} \overline{18} 18 $	
SILVER X	$\begin{array}{ c c c c c c c c c c c c c c c c c c c$	
18 SOYBNS. <u>x</u>		
38 STOCKS <u>X X x</u> 98 10		
SUGAR x	$\begin{array}{ c c c c c c c c c c c c c c c c c c c$	
SUN	128888 18 $ $	
T-BNDS <u>X</u> <u>x</u> 34		
VENUS x	22 10 30 22 22 10 0 10 0 20 10 30 X X X X X	
WHEAT X	$\begin{vmatrix} & & & & & & & & & & $	
20 31 1	16 14 20 8 28 10 8 20 14 36 2 3 6 7 8 9 10 13 14 15 16 17 21 22 23 24 27 28 29 30 1	
	x = CIT; \underline{x} = Important CIT; X = Very Important CIT; \underline{X} = Major CI	т

June 2022 ASTRO-TREND KEY DATE ACTIVITY CALENDAR

31 1 2 3 6 7 8	9 10 13 14 15 16	17 21 22 23 24 27	28 29 30 1
AUSTRL. x $ $ $ $ $ $ $ $ $ $ $ $ $ $ $ $ $ $			
AUSSIE\$ \underline{x} \underline{X} I \underline{X}		8 8 X <u>x</u> 	
CANADA $\underline{\mathbf{x}}$ $ $ $\underline{\mathbf{X}}$ $ $ $ $ $ $ $ $			8 <u>xx x</u>
10 C-BANK	$\begin{array}{c c c c c c c c c c c c c c c c c c c $		8 X
GERMNY	8 X	10 x <u>X</u>	<u>x</u> <u>x</u> 8
EURO		8 <u>x</u> x 8	$\begin{vmatrix} & & & & 8\\ & & & & \frac{x}{12} \end{vmatrix}$
EURBNK 10 EURBNK <u>X</u> X 16 8		8 X	12 x x
16 8 JAPAN <u>x</u> X X			
$J-BANK \xrightarrow{X} X \times \xrightarrow{X}$	<u>x</u> X	<u>×</u> ×	$ \\ x X X X X 10$
$ \begin{array}{c ccccccccccccccccccccccccccccccccccc$			$ 10$ $ \underline{x} \underline{x}$ $ \underline{x}$
14	<u>x</u> <u>x</u> <u>x</u> <u>x</u>		
	<u>x</u> <u>x</u> <u>x</u>		$\begin{vmatrix} & & & & \\ & & & & \frac{x}{8} \end{vmatrix}$
14 8 8 8 8 SF <u>x</u> X	8 <u>×</u>	$ \begin{array}{c c c c c c c c c c c c c c c c c c c $	
$\begin{array}{c ccccccccccccccccccccccccccccccccccc$	 9 10 13 14 15 16		28 29 30 1
UK <u>x</u> x X		$\begin{array}{c c c c c c c c c c c c c c c c c c c $	
BNK.EN. X X XX		$\begin{vmatrix} & & & & & 10 \\ & \mathbf{x} & & \mathbf{x} & \mathbf{x} & & \\ & & & & 8 & & \\ \end{vmatrix}$	$\begin{vmatrix} & & & & \\ & & & & \frac{x}{8} \end{vmatrix}$
BnkE/Fd X x x		x	<u>x</u> x x
14 US <u>x</u> X			2 X
	10 x x		
10 8 POWELL <u>X</u> 12 1		18 X <u>x</u> 	 <u>× ×</u> X X
us\$ <u>x xx xx x</u> x	$ \begin{vmatrix} & & & & \\ Xx & & Xx & Xx & Xx Xx \\ & & 14 & 30 & 22 & 8 \end{vmatrix} $		X <u>xX</u> <u>xX</u> X <u>xX</u>
52 20 8 NYSE X	14 30 22 8 x		28 10 20 X
DJIA <u>xxxxx</u> Xx x X		$\begin{array}{c c c c c c c c c c c c c c c c c c c $	 $ \underline{x} x \underline{X}$ 10
26 S&P500 X X X Xx 8 12	10 X X	x X X XX XX	XXXX
NASD X X			$\begin{array}{c c c c c c c c c c c c c c c c c c c $
STOX X x x X X X		x x x x x x	
9 10 WLBNKS X x X xx	x x x		 x <u>x</u>
		 17 21 22 23 24 27	
LEGEND: $x = CIT; x = In$	mportant CIT; X = V	Very Important CIT;	$\underline{\mathbf{X}}$ = Major CIT





JUNE 2022 STOCK MARKET FORECAST PLANETARY INDEX INVERTED **ASTRO-TREND**

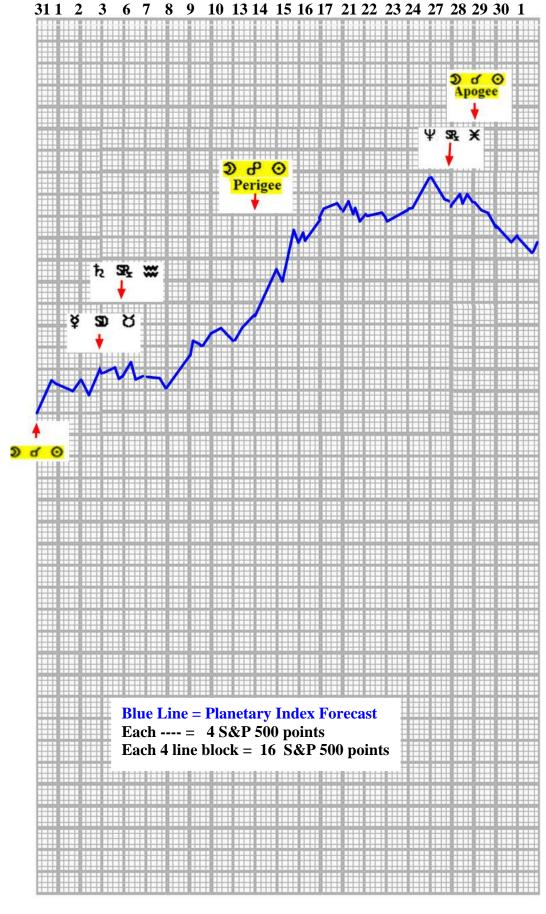
311 2

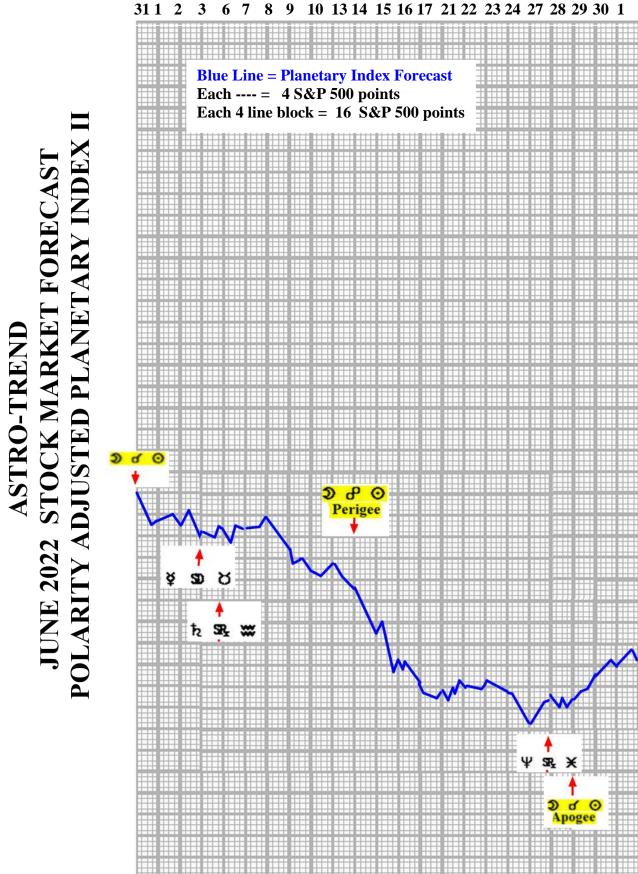
3 6



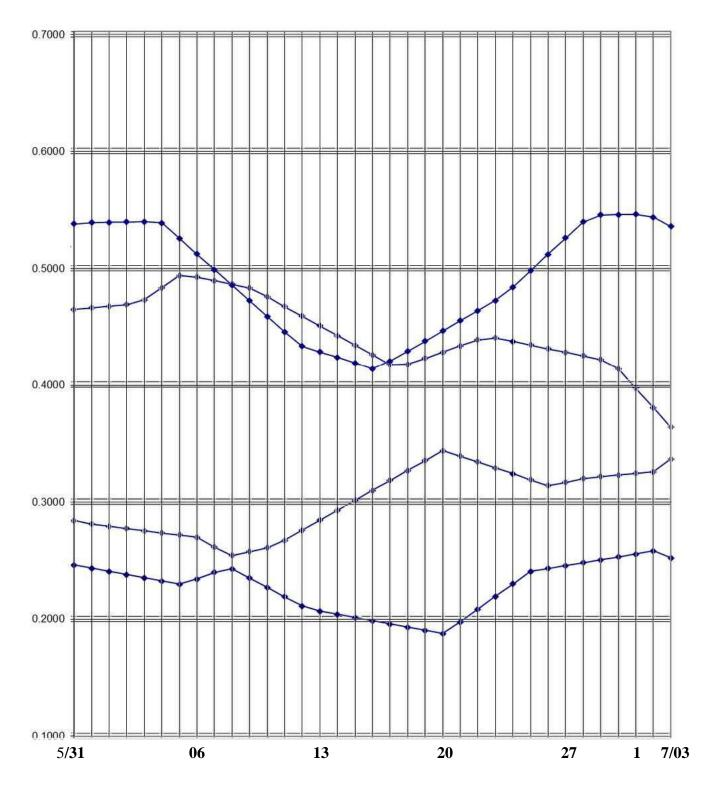
7 8 9 10 13 14 15 16 17 21 22 23 24 27 28 29 30 1

ASTRO-TREND JUNE 2022 STOCK MARKET FORECAST POLARITY ADJUSTED PLANETARY INDEX

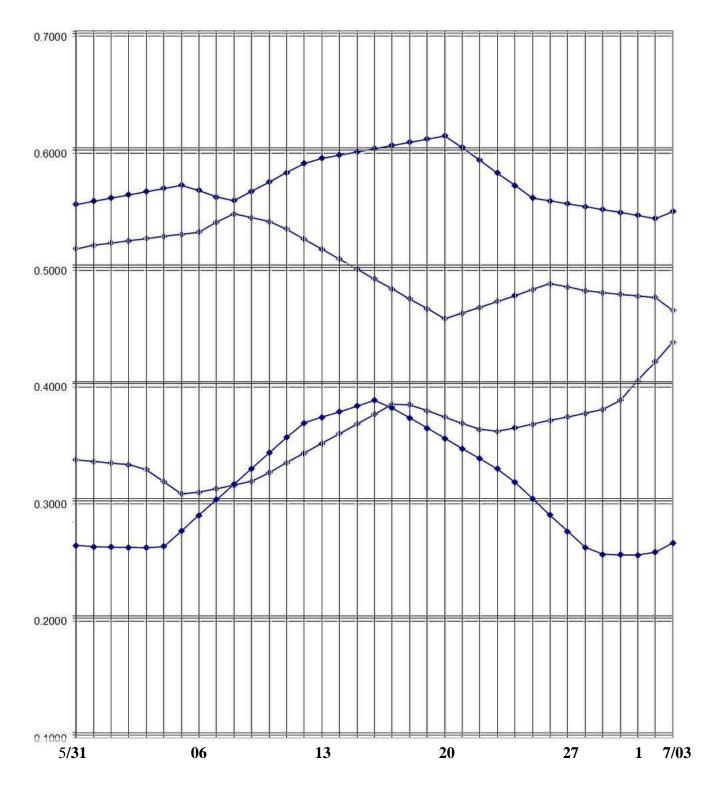




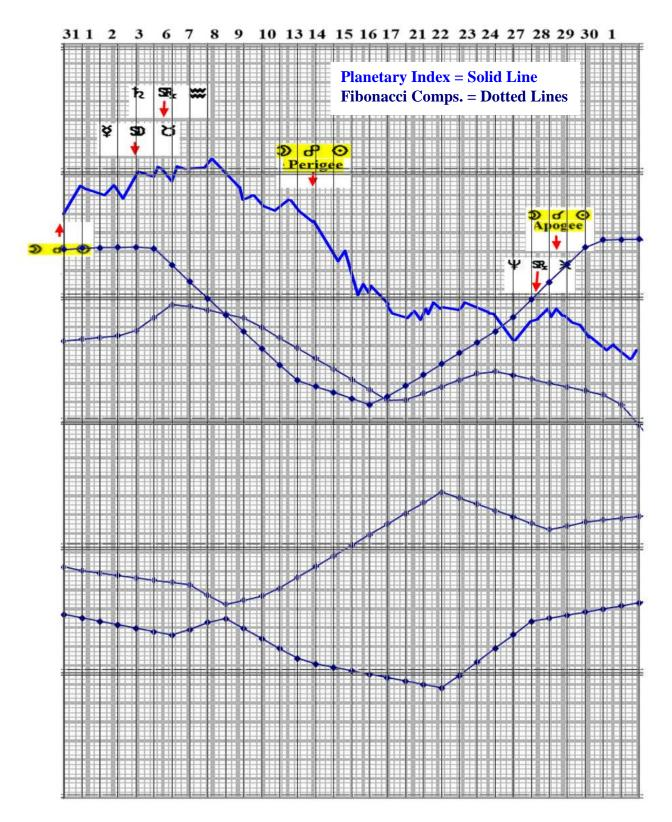
JUNE 2022



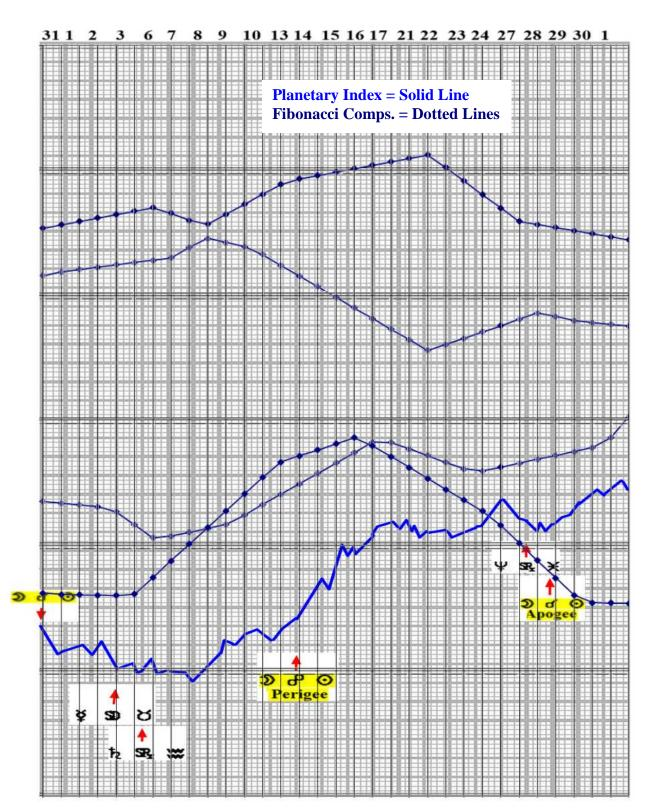
JUNE 2022



June 2022 Planetary Index & June 2022 Fibonacci Composite Averages

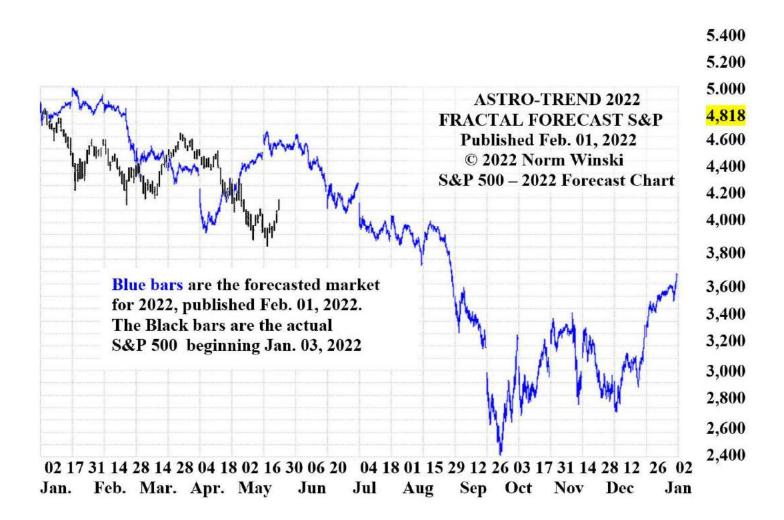


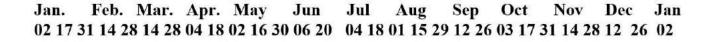


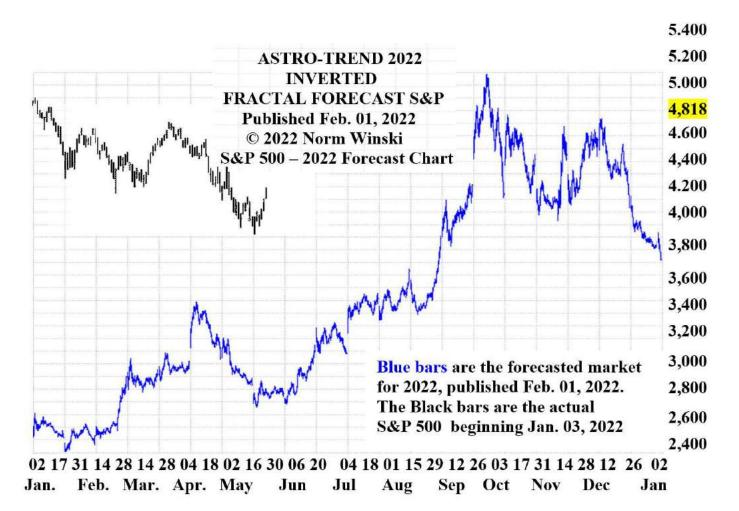


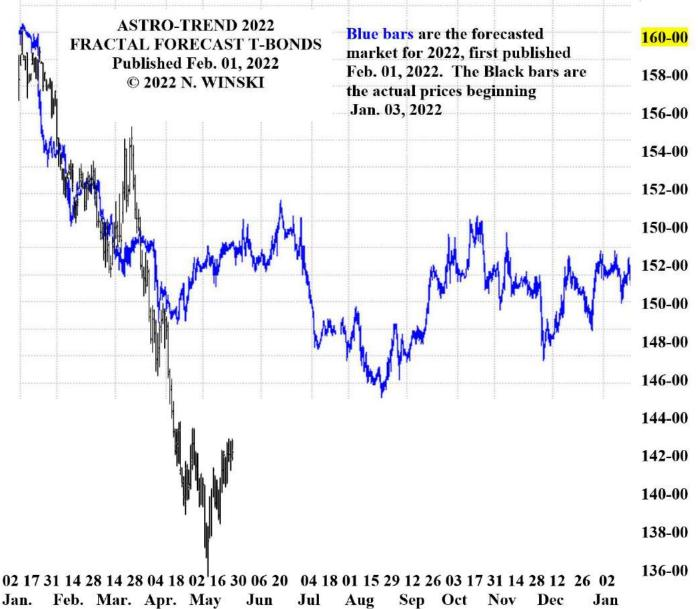
FUTURES AND OPTIONS TRADING IS NOT SUITABLE FOR ALL INVESTORS. THE RISK OF LOSS IS SUBSTANTIAL. AN INVESTOR COULD LOSE MORE THAN THE INITIAL INVESTMENT. PAST PERFORMANCE IS NOT NECESSARILY INDICATIVE OF FUTURE RESULTS.

Jan.Feb.Mar.Apr.MayJunJulAugSepOctNovDecJan021731142804180216300620041801152912260317311428122602









Jan.Feb.Mar.Apr.MayJunJulAugSepOctNovDecJan0217311428142804180216300620041801152912260317311428122602



FUTURES AND OPTIONS TRADING IS NOT SUITABLE FOR ALL INVESTORS. THE RISK OF LOSS IS SUBSTANTIAL. AN INVESTOR COULD LOSE MORE THAN THE INITIAL INVESTMENT.

PAST PERFORMANCE IS NOT NECESSARILY INDICATIVE OF FUTURE RESULTS.