

DECEMBER 2021

Norm Winski

6457 Autumn Woods Blvd. Naples, Florida 34109

[239] 594-3939 Skype: nwinski_1

nwinski@embargmail.com

All of the material contained herein is the sole opinion of Norm Winski, the publisher of Astro-Trend Publication. Norm Winski will not be held responsible for accidental oversights, typos, or incorrect information from any sources that generate any of the opinions and comments found in this publication. Futures, Options on futures, and Forex trading carry significant risk, and is not for every investor..Only risk capital should be used. Past performance is not necessarily indicative of future results. Any person who chooses to use this information as a basis for any of their trading assumes all the liability and risk for themselves and hereby and absolutely agrees to indemnify and hold harmless Norm Winski. Risk may be more than the funds deposited in a trading account.

November 26, 2021 DJIA Close: 34,899.34

DECEMBER 2021



MARKET WATCH

This month's letter covers November 29TH through January 2nd.

The December major planetary events can be sorted into four segments.

Editor's Note: Please assume Stocks are affected by all listed events, unless stated otherwise.

- 1. A. 11/26 AC Jupiter Parallel Latitude US Moon. Major change in trend US Stocks, T-Bonds, US Dollar.
 - B. 11/29 AC Saturn 120 US Uranus. Major change in trend US Stocks, T-Bonds, US Dollar.
 - C. 11/30 AC Neptune in Pisces turns Retrograde. Major change in trend COMMODITY INDEX & OIL
 - D. 12/03 AC Solar Eclipse in Sagittarius at Perigee. Major change in trend Financials, Grains, Precious Metals and especially Oats.
- 2. A. 12/10 AC Geo Mars enters Sagittarius. Important change in trend Oats.
 - B. 12/12 AC Jupiter 45 US Part of Fortune. Moderate change in trend US Stocks, T-Bonds, US Dollar.
 - C. 12/15 AC Jupiter 135 US Sun. Moderate change in trend US Stocks, T-Bonds, US Dollar.
- 3. A. 12/17 AC Saturn Contra-Parallel US North Node. Major change in trend US Stocks, T-Bonds, US Dollar.
 - B. 12/17 AC Full Moon/Lunar Eclipse in Gemini. Major Change in Trend Financials, Grains, & Precious Metals.
 - C. 12/17 AC Venus in Capricorn turns Retrograde. Major change in trend Cattle, Coffee, Copper, Cotton, Sugar, and Wheat.
 - D. 12/17 AC Mars 0 South Latitude. Major change in trend Corn, Gold, & OJ.
 - E. 12/17 AC Venus 0 North Latitude. Major change in trend Cattle, Coffee, Copper, Cotton, Sugar, & Wheat.

- 4. A. 12/22 AC Moon's North Node leaves Gemini and enters Taurus. Major change in trend Copper, Commodity Index, Oats, Oil, Soybeans, Sugar, & Wheat.
 - B. 12/23 AC Geo Saturn 90 Uranus. Major change in trend Cattle, Coffee, Copper, & Cotton.
 - C. 12/23 AC Moon's North Node 135 US Saturn. Moderate change in trend US Stocks, T-Bonds, US Dollar.
 - D. 12/27 AC Jupiter 90 Moon's North Node. Major change in trend Cattle, Copper, Cotton, Oats, & Silver.
 - E. 12/27 AC Jupiter 135 US Saturn. Moderate change in trend US Stocks, T-Bonds, US Dollar.
 - F. 12/28 AC Geo Jupiter enters Pisces. Major change in trend COMMODITY INDEX, Oats, OIL, Soybeans.
 - $G. 12/31 \ AC New Moon in Capricorn at Perigee. Major change in trend Financials, Grains, Precious Metals and especially Coffee.$

MAJOR EVENTS		
_Date	Events	Markets Effected
11/26 AC	Jupiter Lat. US Moon	Stocks, T-Bonds, US \$
11/29 AC	Saturn 120 US Uranus	Stocks, T-Bonds, US \$
11/30 AC	Neptune/Pisces Retrograde	C.I., OIL
12/03 AC	Solar Eclipse/Sag.+ Perigee	Financls, Grains, Prec.Metals, OATS
12/10 AC	Geo Mars > Sagittarius	Oats
12/12 AC	Jupiter 45 US PF	Stocks, T-Bonds, US \$
12/15 AC	Jupiter 135 US Sun	Stocks, T-Bonds, US \$
12/17 PM	Saturn # US N. Node	Stocks, T-Bonds, US \$
12/17 AC	Full Moon/Gemini + Apogee	Financials, Grains, Precious Metals,
12/17 AC	Venus/Capricorn Retrograde	Cattle, Coffee, Copper,
I		Cotton, Sugar, Wheat
12/17 AC	Mars 0 South Latitude	Corn, Gold, OJ
12/17 AC	Venus 0 North Latitude	Cattle, Copper, Cotton, Sugar, Wheat
12/22 AC	Moon's N.Node Lv.Gem.>Taur.	Copper, C.I. Oats, Oil,
I		Soybeans, Sugar, Wheat
12/23 AC	Geo Saturn 90 Uranus	Cattle, Coffee, Copper, Cotton
12/23 AC	Moon's N.Node 135 US Saturn	Stocks, T-Bonds, US \$
12/27 PM	Jupiter 90 Moon's N. Node	Cattle, Copper, Cotton, Oats, Silver
12/27 AC	Jupiter 135 US Saturn	Stocks, T-Bonds, US \$
12/28 AC	Geo Jupiter > Pisces	Cocoa, C.I. Hogs, OATS,
ĺ		OIL, Silver, Soybeans, T-Bonds
12/31 AC	New Moon/Capricorn+Perigee	Financls, Grains, Prc.Metals, Coffee
<u> </u>		

DECEMBER 2021 MARKET MONITOR LIST

The December planetary analysis indicates that the best areas to monitor this month are:

- 1) Stocks; 2) T-Bonds; 3) Oats; 4) Wheat; 5) US \$; 6) Oil; 7 tie) Gold & OJ; 8) Copper;
- 9) Corn; 10) Soybeans; 11) C.I../CRB; 12) Coffee; 13) Silver; 14) Sugar; 15 tie) Cattle & Cotton;
- 16) J-Bank; 17 tie) Cocoa & Hogs; and 18) DJIA.

SPECIAL REPORT - MOON'S NORTH NODE

The Moon's North Node Leaving Gemini and Entering Taurus

A node is a point of intersection. The Moon's Node is the point that the Moon crosses the ecliptic on its monthly orbit around the Earth. The North Node is the point the Moon crosses the ecliptic, while ascending or heading north. The South Node is always exactly 180 degrees in longitude from the North Node, but Astrological tradition dictates using the North Node as the primary reference point. Therefore our analysis will be primarily based on a north node perspective and references to the node, unless otherwise specified, will be referring to the Moon's North Node.

The Node takes 18.61 years to make a complete cycle through 360 degrees of longitude, thereby transiting all twelve signs of the Zodiac. That means that the Node spends an average of 1.5508333 years or 18.61 months in each sign. A cycle of 18.61 years, plus or minus 2.5%, is one of the most prominent cycles prevalent among the well respected research of the Foundation For The Study of Cycles (FSC).

FSC is an 81 year old not for profit research foundation. You can contact FSC on the internet at http://www.foundationforthestudyofcycles.org . FSC is considered the foremost cycles research organization in the world.

During each of the twelve transitional periods when the Node transits into the next astrological sign, an important rotational shift in different sectors of the economy and markets usually occur. Two glaring examples are: 1) January - February 1980, the Node leaves Virgo and enters Leo, Gold, Silver, and inflation top; 2) October - November 1987, Moon's North Node leaves Aries and enteres Pisces - Stocks – Bonds crash to a low and Grains finish major bottoming pattern to begin bull market fueled by the worst drought since the 1930's. 3) October 2001, North Node leaves Cancer and enters Gemini - Commodity prices via the CRB reaches multi year lows and stocks beginning bottoming process, leading to the 2007 peak in economic recovery and commodity boom.

The Node's normal progression is 'backwards' through the signs. December 22, 2021, the Node will leave Gemini and enter Taurus. It will then be transiting through Taurus for the next 18.61 months. Trends begun June 2020 are likely to culminate or come to an end this month. Trends beginning around December 22, 2021 are likely to culminate in July 2023. Near term, the areas potentially affected by the North Node Leaving Gemini are: Virgo – Soybeans; Libra – Sugar; Sagittarius – Oats; Aquarius – Copper; and Pisces – Oil.

Longer term, the primary areas to watch are: Taurus - Cattle, Cotton, Real Estate, and the Financial Area. Secondarily, the markets to watch are: Leo - Corn, Gold, Oj; Virgo - Soybeans; Scorpio - Cocoa, Hogs, & Bonds; Capricorn - Coffee; and Aquarius - Copper.

STOCKS

10/29 SPX CL 4605.38

11/26 SPX CL 4594.62

November Review – "The S&P had a good uptrend for most of October, contrary to the prophets of October doom. However, it is true that there is an historical seasonal pattern for a low in October. The fact that the S&P rallied to a new all-time high during October to defy this pattern, brings up the possible scenario for an inverted seasonal pattern, which occurs occasionally. Our Fractal Forecast model is showing that the S&P could be near the high of the year. Coincidentally, we have the possibility for a very interesting harmonic convergence for 11/1-11/2. Please see below "Market Math" and note 11/02 is 4,624 days from the MAJOR 3/06/2009 low. Now, consider that we have a triple change in trend window due for the 10/29 weekend, which spills into 11/1. The S&P 500 hit a new all-time high on 10/29 at 4608.08. If Friday's rally were to spill-over into Monday, the S&P could easily hit 4624. And if the rally stretched into Tuesday, 11/2, hitting 4624, it would be a perfect and rare Gann squaring of time and price at a square number via 4624 which is 68^2. For this to work, the market must get to close to that number, in that time window, and stop within a small margin of error. If it doesn't work send your complaints to W.D. Gann. LOL!

The top Astro events this month are: 10/29 AC – Venus Greatest Elongation; Pluto 90 US Mercury; and Geo Mars enters Scorpio. 11/04 AC – New Moon in Scorpio. 10/05 – Pluto Contra-Parallel US Sun. 11/09 – Saturn 180 US North Node. 11/18 AC – Lunar Eclipse in Taurus. 11/19 PM – Uranus 120 US Part of Fortune. 11/19 AC – Mercury 0 South Latitude. 11/26 AC – Jupiter Parallel Latitude US Moon. 11/29 – Saturn 120 US Uranus."

Stocks Continued -

Results -

Market Math -

11/02 - 4,624 Days (68^2) from the 3/06/2009 major low.

Score - 0 out of 1 good date = 0%

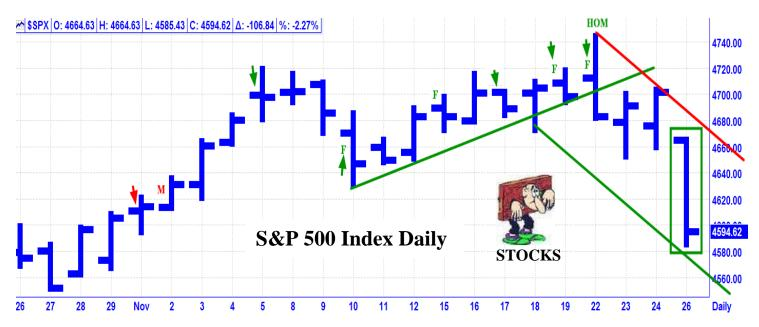
Fibonacci – 11/10, 11/15, 11/19-22, 11/26.

11/10 was the mid month low. 11/15 was a short term high. 11/19 was close in price and one day ahead of the high of the month. 11/22 was the exact high of the month. Score -4 out of 4 good dates = 100%.

Astro – 11/1, 11/5, 11/10, 11/17, 11/19, <u>11/22</u>, 11/26

11/1 was not effective. 11/5 was a very good high. 11/10 was the mid month low. 11/17 was a one day high. 11/19 was a one day high, and close in price and one day ahead of the high of the month. 11/22 was the exact high of the month. Score – 5 out of 6 good dates = 83.33%.

Total Score – 9 out of 11 good dates = 81.82%



LEGEND: If it is Green it is a winner. If it is Red it is a miss. A Green encircled bar at the end of the month, is still open to evaluation due to a lack of time. A Yellow Bar is a Pass. Astro Date = Arrow. D = DJIA. F = Fibonacci.

M = Market Math. N = NYSE. S = S&P. U = US Fed. B = BankEn/Fed. LOM = Low of the Month. HOM = High of the Month.

December Update – The S&P had a strong up trend for most of November, that is until the high on 11/22, with the market making it's peak within one hour of Mercury 0 South Latitude. The S&P, at a minimum, is now in a short term down trend, having totally wiped out the November rally, in a few days.

Looking ahead, we have a long list of huge Astro events. Here are some of the very top ones: 11/30 AC – Neptune in Pisces turns Retrograde: and 12/03 AC – Solar Eclipse at Perigee. The biggest cluster of this month and maybe for many months is over the 12/17 weekend: Saturn Contra-Parallel US North Node; Full Moon at Apogee: Venus in Capricorn turns Retrograde; Mars 0 South Latitude; and Venus 0 North Latitude. 12/22 – The Moon's North Node leaves Gemini and enters Taurus. 12/23 AC – Geo Saturn 90 Uranus. 12/28 AC – Geo Jupiter enters Pisces. 12/31 AC – New Moon in Capricorn at Perigee. WOW!!!

From all of that, there is the potential for some very large swings in the S&P. Stay Tuned!

Market Math -

11/29 – 5,161 Music Days from the major 10/11/2007 high.

11/30 – 7,921 (89²) from the major 3/24/2000 high.

12/26 - 676 Days (26^2) from the 2/19/2020 major high.

12/28 – 15,54 (112²) from the 8/25/1987 major high.

DJIA – 12/6, 12/13, 12/22, 12/29, 12/31 AC

Fibonacci – 12/3, 12/6, 12/10, 12/16, 12/20, 12/28, 12/30

Astro – 12/3, 12/6, 12/13, <u>12/20</u>, <u>12/27</u>, 12/28, 12/31 AC

T-BONDS

10/29 ZB H22 CL 159-09

11/26 ZB H22 CL 161-12

November Review – "T-Bonds traded in a wide sideways trading range for most of October and are now at the top of that range. Our Astro radar via the Monitor List indicates that T-Bonds is the top market to watch in November. The top Astro events for T-Bonds this month are: 10/29 – Pluto 180 US Mercury and Geo Mars enters Scorpio; 11/04 – New Moon is Scorpio; 11/05 AC – Pluto Contra-Parallel US Sun; 11/09 AC – Saturn 180 US North Node; 11/18 AC – New Moon; 11/19 PM – Uranus 120 US Part of Fortune; 11/26 AC – Jupiter Parallel Latitude US Moon. T-Bonds have been following our Fractal Model fairly well. If this pattern continues, T-Bonds should continue to move gradually higher into December. Key Dates – 11/1, 11/5, 11/8, 11/17, 11/19, 11/22, 11/23, 11/26"

Results -11/1, 11/5, and 11/26 was a sideways pass and therefore no signal. 11/8 was very close in price and one day past a short term high. 11/17 was a very good low. 11/19 was close in price and one day ahead of a very good high. 11/23 was close in price and one day ahead of the low of the month. Score -5 out of 5 good dates =100%.

December Update – T-Bonds spent most of the past month in a wide trading range, finishing 11/26 with a big rally day in reaction to the latest pandemic panic. The top Astro events for T-Bonds this month are:

11/26 AC – Jupiter Parallel US Moon; 11/29 AC – Saturn 120 US Uranus; 12/03 AC – Solar Eclipse at Perigee;

12/17 AC – Saturn Contra-Parallel US North Node, Full Moon at Apogee; 12/28 AC – Geo Jupiter enters Pisces; and 12/31 AC – New Moon at Perigee.

Key Dates – 11/29, 12/6, 12/13, <u>12/20</u>, 12/27, 12/31



US DOLLAR

10/29 DX H22 CL 94.061

11/26 DX H22 CL 96.034

November Review – "The US Dollar Index had a zig zag rally into mid month and then a zig zag decline into the end of the month with a huge up day on the last day of the month. The top Astro dates for the US Dollar are: 10/29 – Pluto 180 US Mercury; 11/04 – New Moon is Scorpio; 11/05 AC – Pluto Contra-Parallel US Sun; 11/09 AC – Saturn 180 US North Node; 11/18 AC – New Moon; 11/19 PM – Uranus 120 US Part of Fortune; 11/26 AC – Jupiter Parallel Latitude US Moon. Key Dates – 11/5, 11/8, 11/19, 11/22, 11/23"

Results -11/5 was a good short term high. 11/8 was close in price and one day past the 11/5 high. 11/19 was very close in price and one day past a good pull back low. 11/22 was sideways. 11/23 was close in price and one day ahead of the high of the month. Score -4 out of 4 good dates = 100%.

December Update – The US dollar had a strong uptrend for most of November. On 11/26, the market broke it's uptrend line, suggesting the possibility of a down trend. The top Astro events for the coming month are: 11/26 AC – Jupiter Parallel US Moon; 11/29 AC – Saturn 120 US Uranus; 12/03 AC – Solar Eclipse at Perigee; 12/17 AC – Saturn Contra-Parallel US North Node, Full Moon at Apogee; and 12/31 AC – New Moon at Perigee.

Key Dates – 11/29, 12/6, 12/13, 12/15, 12/20, 12/23, 12/27, 12/31



TOKYO STOCK EXCHANGE NIKKEI 225

10/29 NIK CL 28,892.69

11/26 NIK CL 28,751.62

November Review – "The Tokyo Stock Exchange has popped up on our Astro radar. We will use the Nikkei 225 Stock Market Index to monitor our results. Please see the chart below. The Nikkei had a good rally into the third week of October and then traded sideways into the end of the month. Key Dates -11/15, 11/22, 11/26 AC"

Results -11/15 was very close in price and one day ahead of the high of the month. 11/22 was sideways. Score -1 out of 1 good dates =100%



J-BANK NIKKEI 225 JAPANESE YEN

10/29 NIK CL 28,892.69 10/29 6J H22 CL 0.0087910 11/26 NIK CL 28,751.62 11/26 6J H22 CL 28,751.62

December New - The Japanese Central Bank (J-Bank) has popped up on our Astro radar. We will use the Nikkei 225 Stock Market Index and the Japanese Yen to monitor our results. Please see the Nikkei chart above and the Yen chart below.

J-Bank Key Dates – 12/20, 12/27



November Review – "The CRB had a good rally into mid month and then began to lose its upside momentum. Perhaps this is an indication that inflation may be slowing? Stay Tuned! Key Dates – 11/1, 11/5, 11/15, 11/22, 11/26"

Results -11/1 was a one day low. 11/5 was a very good low. 11/15 was sideways. 11/22 was very close in price and one day past a short term low. 11/26 was a very good high. Score -4 out of 4 good dates = 100%

December Update – The CRB was sideways for most of November. However, as hinted by the chart, it seemed to have lost its upside momentum, which may have lead to the big down on 11/26. The big Astro events for the CRB for the coming month are: 11/30 AC – Neptune in Pisces turns Retrograde. This is a double whammy because Neptune is the ruling planet for this market and Pisces is the ruling sign. 12/3 AC – Solar Eclipse at Perigee; 12/17 AC – Full Moon at Apogee; 12/22 AC – Moon's North Node at 0 Gemini is 90 to Pisces; 12/28 AC – Geo Jupiter enters Pisces; and New Moon at Perigee.

Key Dates – 12/1, 12/20, 12/27, 12/29, 12/31 AC



CRUDE OIL

10/29 CL G22 CL 79.98

11/26 CL G22 CL 67.87

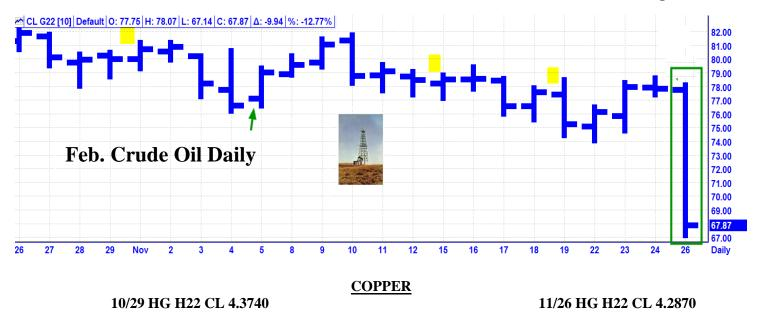
November Review – "Crude Oil rallied for almost all of October into a seven year high and pulled back into the bottom of its trading channel at the end of the month. The top Astro events for Oil this month are: 11/04 AC – New Moon & Saturn 135 US Neptune; and 11/18 AC – Lunar Eclipse. Key Dates – 11/1, 11/5, 11/15, 11/19, 11/26 AC"

Results -11/1, 11/15, and 11/19 were sideways. 11/5 was very close in price and one day past a very good low. 11/26 AC is too soon to evaluate. Score -1 out of 1 good date =100%.

December Update – Crude Oil traded sideways for most of November and then went off the cliff with a drop of \$10 on 11/26. The big Astro events for the Crude Oil for the coming month are: 11/30 AC – Neptune in Pisces turns Retrograde. This is a double whammy because Neptune is the ruling planet for this market and Pisces is the ruling sign. 12/3 AC – Solar Eclipse at Perigee; 12/17 AC – Full Moon at Apogee; 12/22 AC – Moon's North Node at 0 Gemini is 90 to Pisces; 12/28 AC – Geo Jupiter enters Pisces; and New Moon at Perigee.

Key Dates – 11/29, <u>12/1</u>, 12/14, 12/20, 12/27, 12/29, 12/31 AC



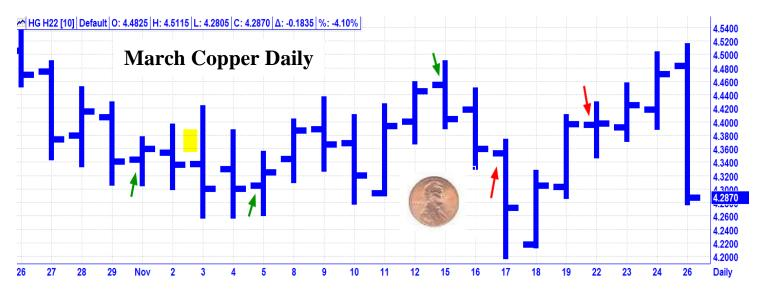


November Review – "Copper had a strong rally into mid month and then turned lower for the rest of October. The top Astro event for Copper is 10/29 AC – Venus Greatest Elongation. Venus is the co-ruling planet for Copper. Key Date – 11/1, 11/3, 11/5, 11/15, 11/17, 11/22"

Results -11/1 was a small short term low. 11/3 was sideways. 11/5 was very close in price and one day past a very good low. 11/15 was a very good high. 11/17 was the low day of the month, but our entry was too far away, therefore this was a miss. 11/22 was not effective. Score -3 out of 5 good dates =60%.

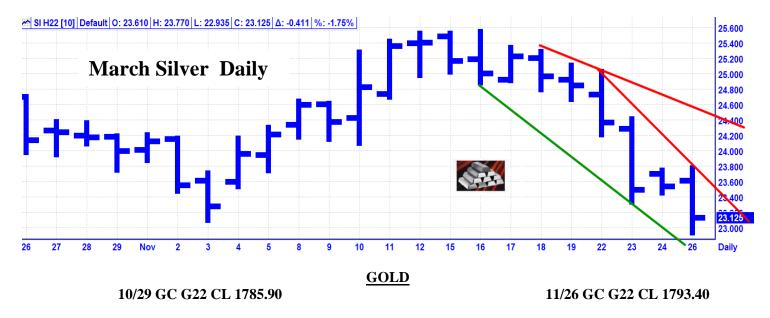
December Update – During the past month, Copper traded mostly in a wide sideways trading range. The top Astro events for the coming month are: 12/17 AC – Venus in Capricorn turns Retrograde and Venus 0 North Latitude. Venus is a co-ruling planet for Copper. 12/22 AC – Moon's North Node at 0 Gemini is 120 from Aquarius, the ruling sign for Copper. 12/23 – Geo Saturn in Aquarius 90 Uranus in Taurus. That's a double whammy, as Saturn is in Aquarius and Uranus is the ruling planet of Aquarius and a co-ruling planet for Copper. 12/27 PM – Jupiter in Aquarius 90 Moon's North Node.





December New – Following a mid November peak, Silver went into a strong down trend. The top Astro events for Silver this month are: 12/3 AC – Solar Eclipse at Perigee; 12/17 – Full Moon at Apogee; 12/27 PM – Jupiter 90 Moon's North Node; 12/28 - Geo Jupiter enters Pisces; and 12/31 AC New Moon at Perigee.

Key Dates – 12/6, 12/20, 12/28, 12/31 AC

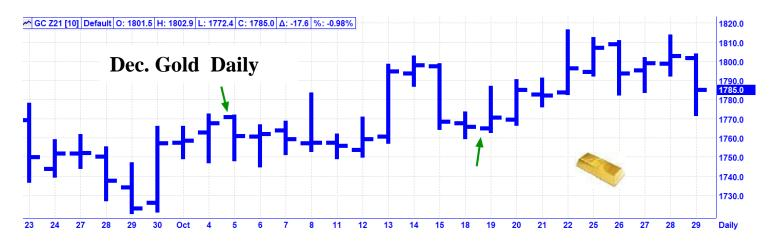


November Review - "Gold had a modest uptrend for most of October. However, on 10/29, it looks like it broke its uptrend line. The top Astro events for Gold this month are: 11/04 AC - New Moon and 11/18 AC - Lunar Eclipse. Key Dates - 11/5, 11/19"

Results -11/5 was very close in price and one day past a short term high. 11/19 was very close in price and one day past a very good low. Score -2 out of 2 good dates =100%.

December Update – Gold seems to be stuck in a wide trading range with a slight upward bias. The top Astro events for Gold this month are: 12/3 AC – Solar Eclipse at Perigee; 12/17 – Full Moon at Apogee; and 12/31 AC New Moon at Perigee.

Key Dates – 12/6, 12/20, 12/31 AC



November Review – "OJ had a strong down trend into the third week of October and then traded into a consolidation pattern, ending with weakness into the end of the month. The top Astro events for OJ this month are: 11/04 AC – New Moon and 11/18 AC – Lunar Eclipse. Key Dates – 11/5, 11/19"

Results -11/5 was very close in price, the last bar of a tight triple bottom, and within .15 of the low of the month, which was a very good low. 11/19 was a good short term low. Score -2 out of 2 good dates = 100%.

December Update – OJ had a good rally into mid month and then turned lower into the end of the month. The top Astro events for OJ this month are: 12/3 AC – Solar Eclipse at Perigee; 12/17 – Full Moon at Apogee; and 12/31 AC New Moon at Perigee.

Key Dates – 12/6, 12/20, 12/31 AC



10/29 KC H22 CL 206.65

11/26 KC H22 CL 241.50

December New - Coffee had a pullback into 11/09 and then began a huge rally that has lasted into the end of November. The top Astro events for Coffee this month are: 12/17 AC – Venus in Capricorn turns Retrograde; 12/23 AC – Geo Saturn 90 Uranus; and 12/31 AC New Moon in Capricorn at Perigee.

Key Dates - 12/13, 12/20, 12/27, 12/31 AC

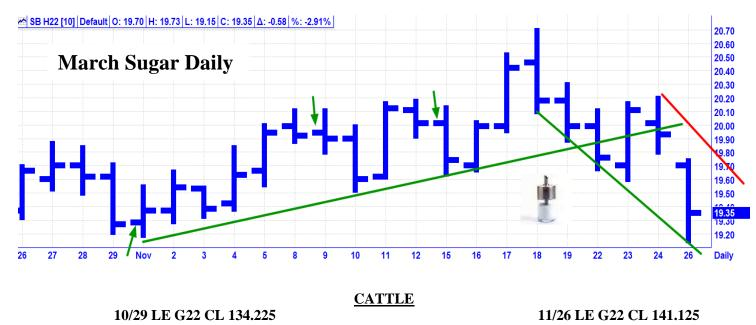


November Review – "Sugar rallied into a 10/11 high of the month, then declined into a 10/19 low of the month, and then recovered about half way into the end of the month. The top Astro event for Sugar for November is 10/29 - Venus Greatest Elongation East. Key Dates – 11/1, 11/9, 11/15"

Results -11/1 was a very good low and the low of the month until 11/26. 11/9 was the second bar of an exact double to, which led to a good one day dip. 11/15 was very close in price and one day past a short term high. Score -3 out of 3 good dates =100%

December Update – Sugar had a good rally into an 11/18 peak and then turned lower, giving back all of the month's gain. The top Astro events for Sugar this month are: 12/17 AC – Venus in Capricorn turns Retrograde and Venus 0 North Latitude; & 12/22 AC – Moon's North Node at 0 Gemini, which is 120 to Libra, the ruling sign for Sugar.

Key Dates – 12/13, <u>12/20</u>, 12/23

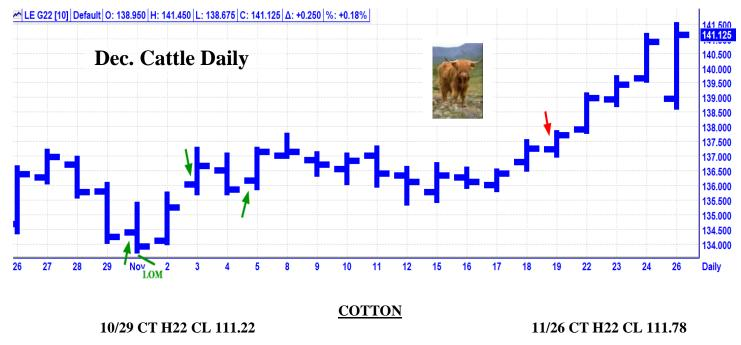


November Review – "Cattle had a zig zag uptrend for most of October and has now pulled back to the bottom of its trading channel. The top Astro events for Cattle this month are: 10/29 AC – Venus Greatest Elongation and 11/18 AC – Lunar Eclipse in Taurus. Venus is the ruling planet and Taurus the Bull is the ruling sign for Cattle. Given the 10/29 AC change in trend with Venus at Greatest Elongation, there is a good chance this will be a low. Key Dates – 11/1, 11/3, 11/5, 11/19"

Results -11/1 was the exact low of the month. 11/3 was a one day high. 11/5 was very close in price and one day past a short term low. 11/19 was not effective. Score -3 out of 4 good dates = 75%.

December Update – Cattle had a good start for a rally in the first week, then a shallow pullback into 11/12, followed by a strong stampede to much higher prices into an 11/26 high. The top Astro events for December are: 12/17 AC – Venus in Capricorn turns Retrograde and Venus 0 North Latitude; 12/22 AC Moon's North Node enters Taurus; 12/23 AC – Geo Saturn in Aquarius 90 Uranus in Taurus; and 12/27 AC – Jupiter in Aquarius 90 Moon's North Node in Taurus.

Key Dates – 12/8, 12/13, 12/20, 12/27, 12/28

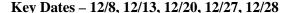


November Update – "Cotton rallied strongly into 10/8, reaching multi-year high prices. Following a pullback into 10/13, Cotton gradually recovered to approach the 10/8 high and the top of its trading channel. Given our 10/29 AC change in trend window, there is a good chance this will be a high. The top Astro events for Cotton this month are:

10/29 AC – Venus Greatest Elongation and 11/18 AC – Full Moon Lunar Eclipse in Taurus. Venus is the ruling planet and Taurus the Bull is the ruling sign for Cotton. Key Dates – 11/1, 11/3, 11/5, 11/19"

Results -11/1 was sideways. 11/3 was very close to a low and one day past the short term low. 11/5 was a good low. 11/19 was very close in price and one day past a short term low. Score -3 out of 3 good dates =100%.

December Update – During the past month, Cotton was in a mostly sideways trading range, until 11/26, when it severely broke support with a big drop, wiping out the entire month's gains. The top Astro events for December are: 12/17 AC – Venus in Capricorn turns Retrograde and Venus 0 North Latitude; 12/22 AC Moon's North Node enters Taurus; 12/23 AC – Geo Saturn in Aquarius 90 Uranus in Taurus; and 12/27 AC – Jupiter in Aquarius 90 Moon's North Node in Taurus.





GRAINS

The historical short term key to the grains, especially Corn and Soybeans, has been a combination of the lunar cycle and the movements of Mercury. These markets tend to make short term reversals on New Moons and Full Moons. Historically, Full Moons have been lows and New Moons have usually been highs. However, recently this pattern has been inverted. Mercury turns retrograde approximately every 120 days, for a period of about 21 days. Grains tend to make highs at Mercury Retrograde and lows when it turns Direct. Previously, Mercury turned Retrograde in Libra, 9/24 AC and turned Direct 10/18 AM.

An ideal lunar cycle setup is when a market has a sizeable move into a Full Moon or a New Moon. Recently, Grains have been responding to the monthly solar ingress, which is the day the Sun changes signs.

December Key Dates:

- 12/03 AC Solar Eclipse in Sagittarius at Perigee CORN, Oats, Soybeans, Wheat.
- 12/10 AC Geo Mars enters Sagittarius OATS, Soybeans
- 12/17 AC Full Moon in Gemini at Apogee Corn, Oats, Soybeans, Wheat.
- 12/17 AC Venus in Capricorn turns Retrograde WHEAT.
- 12/17 AC Mars 0 South Latitude CORN.
- 12/17 AC Venus 0 North Latitude WHEAT.
- 12/22 AC Moon's North Node at 0 Gemini Oats, Soybeans, Wheat.
- 12/27 AC Jupiter 90 Moon's North Node Oats.
- 12/28 AC Geo Jupiter enters Pisces Oats, Soybeans.
- 12/31 AC New Moon in Capricorn at Perigee Corn, Oats, Soybeans, Wheat.

CORN

10/29 ZC H22 CL 5762

11/26 ZC H22 CL 5916

November Review – "Following a sharp decline into a 10/13 low, Corn had a strong rally for the rest of October, to rally into the top of its trading channel. The top Astro events for Corn this month are:

11/04 AC – New Moon in Scorpio; 11/18 AC – Full Moon Lunar Eclipse in Taurus; and

11/19 AC – Mercury 0 South Latitude. Key Dates – 11/5, 11/15, 11/19, <u>11/22</u>, 11/26, 11/26 AC"

Results -11/5 was not effective. 11/15 was very close in price and one day past a short term high. 11/19 was a good low. 11/22 was very close in price and one day past the 11/19 low. 11/26 was a very good low. Score -4 out of 5 good dates =80%.

December Update – Corn traded mostly in a sideways trading range in November. The top Astro events for Corn are: 12/03 AC – Solar Eclipse in Sagittarius at Perigee; 12/17 AC – Full Moon in Gemini at Apogee; 12/17 AC – Mars 0 South Latitude; and 12/31 AC – New Moon in Capricorn at Perigee.

Key Dates – 11/29, 12/3, 12/6, 12/20, 12/31 AC



Please see Oats in the Martian Market New section, later in this letter.

SOYBEANS

10/29 ZS H22 12596

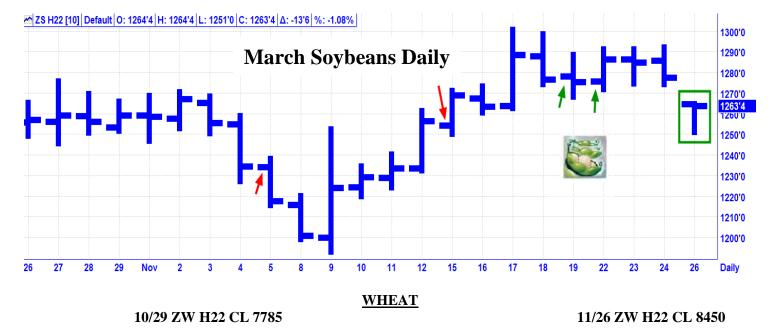
11/26 ZS H22 12634

November Update – "Soybeans had a strong decline into a 10/13 low of the month. From that low, Soybeans recovered about half way into the third week and then traded sideways into the end of the month. The top Astro events for Soybeans for November are: 11/04 AC – New Moon in Scorpio; 11/18 AC – Full Moon Lunar Eclipse in Taurus; and 11/19 AC – Mercury 0 South Latitude. Key Dates – 11/5, 11/15, 11/19, 11/22, 11/26, 11/26 AC"

Results -11/5 and 11/15 were not effective. 11/19 was a short term low. 11/22 was very close in price and one day past the 11/19 low. 11/26 is too soon to evaluate. Score -2 out of 4 good dates =50%

December Update – Soybeans had a good dip into an 11/9 low which led to a strong rally into an 11/17 peak. The top Astro events for the coming month are: 12/03 AC – Solar Eclipse in Sagittarius at Perigee; 12/10 AC – Geo Mars enters Sagittarius; 12/17 AC – Full Moon in Gemini at Apogee; 12/22 AC – Moon's North Node at 0 Gemini; 12/28 AC – Geo Jupiter enters Pisces; and 12/31 AC – New Moon in Capricorn at Perigee.

Key Dates – 11/29, 12/3, 12/6, 12/20, 12/29, 12/31 AC



November Review – "Wheat made a sharp rally peak on 10/4, then a decline into a 10/13 low, and then had a strong rally to new highs into the end of the month. The top Astro events for Wheat in November are: 10/29 AC – Venus Greatest Elongation East; 11/04 AC – New Moon in Scorpio; 11/18 AC – Full Moon Lunar Eclipse in Taurus; and 11/19 AC – Mercury 0 South Latitude. Key Dates – 11/1, 11/5, 11/15, 11/19, 11/22, 11/26"

Results -11/1 was sideways. 11/5 was very close in price and one day ahead of the low of the month, which led to a very good rally. 11/15 was a short term high. 11/19 was a very good short term low. 11/22 was very close in price and one day past the 11/19 low. 11/26 was a good low. Score -5 out of 5 good dates = 100%.

December Update – Wheat had a pullback into an 11/8 low and then a good rally into an 11/24 high. The top Astro events for the coming month are: 12/03 AC – Solar Eclipse in Sagittarius at Perigee; 12/17 AC – Full Moon in Gemini at Apogee; 12/17 AC – Venus in Capricorn turns Retrograde; 12/17 AC – Venus 0 North Latitude; 12/22 AC – Moon's North Node at 0 Gemini; and 12/31 AC – New Moon in Capricorn at Perigee.

Key Dates – 11/29, 12/3, 12/6, 12/13, 12/20, 12/23, 12/31 AC

MARTIAN MARKETS OF THE MONTH REVIEW

10/29 AC – Geo Mars entered Scorpio. Scorpio is the ruling sign for Cocoa, Hogs, and T-Bonds. Secondarily, Scorpio is harmonically related to: Aquarius – Copper; Pisces – Commodity Index & Oil; Taurus – Cattle & Cotton; Cancer – Silver; and Leo – Corn, Gold, & OJ.

11/08 AC – Helio Mars entered Scorpio. Scorpio is the ruling sign for Cocoa, Hogs, and T-Bonds. Secondarily, Scorpio is harmonically related to: Aquarius – Copper; Pisces – Commodity Index & Oil; Taurus – Cattle & Cotton; Cancer – Silver; and Leo – Corn, Gold, & OJ.

Please see T-Bonds toward the front of the letter in the financial section.

COCOA

10/29 CC H22 CL 2580

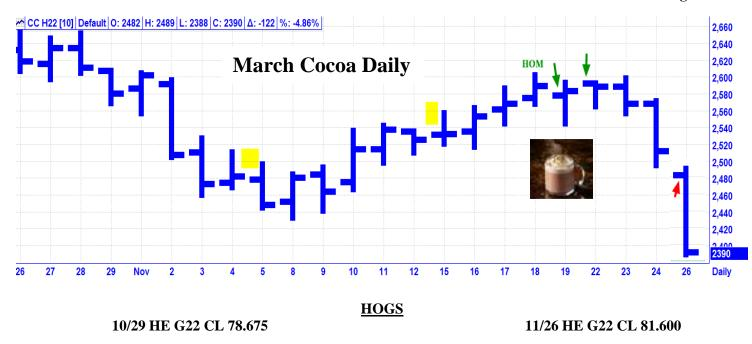
11/26 CC H22 CL 2390

November Review – "Cocoa rallied into an early October high and then went into a strong downtrend. There was a bounce in the last week, but that rally seems to have fizzled and the market is now testing the low of the month. The top Astro events for the month are: 10/29 AC – Geo Mars enters Scorpio and 11/04 AC – New Moon in Scorpio. Key Dates – 11/5, 11/15, 11/19, 11/22, 11/26"

Results -11/5 and 11/15 were sideways. 11/19 was close in price and one day past the high of the month. 11/22 was very close in price and one day ahead of a very good high. 11/26 was not effective. Score -2 out of 3 good dates =66.67%

December Update – Cocoa declined into a 11/8 low and then had a strong rally into an 11/18 high of the month. This was followed by a sharp decline on 11/26. The top Astro event for the coming month is 12/28 AC – Geo Jupiter enters Pisces.

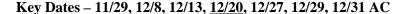
Key Dates – 11/29, 12/8, 12/13, 12/20, 12/27, 12/29, 12/31 AC



November Review – "Hogs made an early October high and then went into a strong downtrend, reaching their trough 10/27-28. The top Astro events for the month are: 10/29 AC – Geo Mars enters Scorpio and 11/04 AC – New Moon in Scorpio. Scorpio is the ruling sign for Hogs. Key Dates – 11/5, 11/15, 11/19, 11/22, 11/26"

Results -11/5 was very close in price and one day past a good high. 11/15 was not effective. 11/19 was sideways. 11/20 was a good short term low. 11/26 was the exact high of the month, which led to a big decline on 11/26. Score -3 out of 4 good dates =75%.

December Update – Hogs had an early November rally peak, then a pullback into an 11/10 low, and then a momentum high around 11/17, a brief pullback, and then a final surge into the 11/26 high. The top Astro event for the coming month is 12/28 AC – Geo Jupiter enters Pisces.





MARTIAN MARKETS OF THE MONTH NEW

12/10 AC – Geo Mars enters Sagittarius. Sagittarius is the ruling sign for Oats. Secondarily, Sagittarius is harmonically related to Leo – Corn, Gold, Oj; Virgo – Soybeans; and Pisces – Commodity Index & Oil.

OATS

10/29 ZO H22 CL 7046

11/26 ZO H22 CL 7560

November Review – "You might call Oats the Moonshot market of the month with a strong uptrend for most of October. This rally has taken Oats to new all-time high prices. Prices are so high, the two horses in Wyoming who trade Oats, had to apply for government assistance. LOL What will stop this rally? Stay tuned! The top Astro events for Oats in November are: 11/04 AC – New Moon in Scorpio; 11/18 AC – Full Moon Lunar Eclipse in Taurus; and 11/19 AC – Mercury 0 South Latitude. Key Dates – 11/5, 11/15, 11/19, 11/22, 11/26, 1126 AC"

Results -11/5 was close in price and one day past a good high. 11/15 was sideways. 11/19 was close in price and one day ahead of the high of the month. 11/22 was the exact high of the month. 11/26 was a good low. Score -4 out of 4 good dates =100%

December Update – Oats had an early November rally peak, then pulled back into an 11/9 low. From that low, the market rallied into an 11/22 high. From that high, the market had a pullback and consolidation into the end of the Thanksgiving week. The top Astro events for the coming month are:

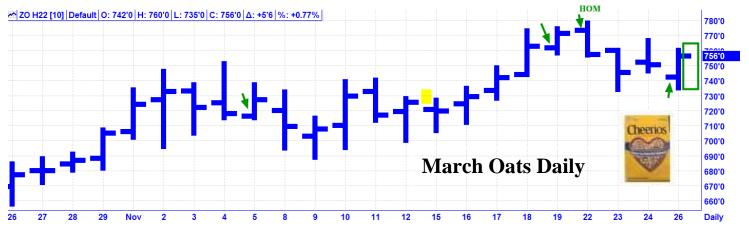
12/03 AC - Solar Eclipse in Sagittarius at Perigee; 12/10 AC - Geo Mars enters Sagittarius;

12/17 AC - Full Moon in Gemini at Apogee; 12/22 AC - Moon's North Node at 0 Gemini;

12/27 AC – Jupiter 90 Moon's North Node; 12/28 AC – Geo Jupiter enters Pisces;

12/31 AC - New Moon in Capricorn at Perigee.

Key Dates – <u>11/29</u>, 12/3, <u>12/6</u>, 12/20, 12/29, <u>12/31 AC</u>



SPECIAL ANNOUNCEMENTS

GET THE FRACTAL FUTURES FORECAST NOW!

FREE! - The 2020 Fractal Futures Forecasts Results is available now FREE, just for asking! This covers approximately 27 major futures markets. You can also get a free 10 minute class to explain how you can use these charts. Many of these charts are amazingly accurate. It's educational! It's simple! It's free! It comes with a money back guarantee. Call Today!

The 2021 Fractal Forecast is available now! Subscribers can get this for 75% off = \$30 for 27 markets for the rest of 2021. You can get a free 10 minute class on how to use this. Contact me today!

Time Zone – As of November 07, 2021, 2:00 AM, we are observing Eastern Standard Time (GMT -5)

Holiday Schedule - Friday, December 24, 2021 will be a US market holiday in observance of Christmas.

Publishing Schedule – The January letters will be published the late night of Sunday, January 02, 2022.

Wishing You a Happy, Healthy, Holiday Season!!!

Contact - Please note that our direct telephone number is 239-594-3939. International clients can call me for free on Skype at nwinski_1 . You can reach me during market hours, or leave a message any time and I will call you back as soon as possible. I look forward to helping you.

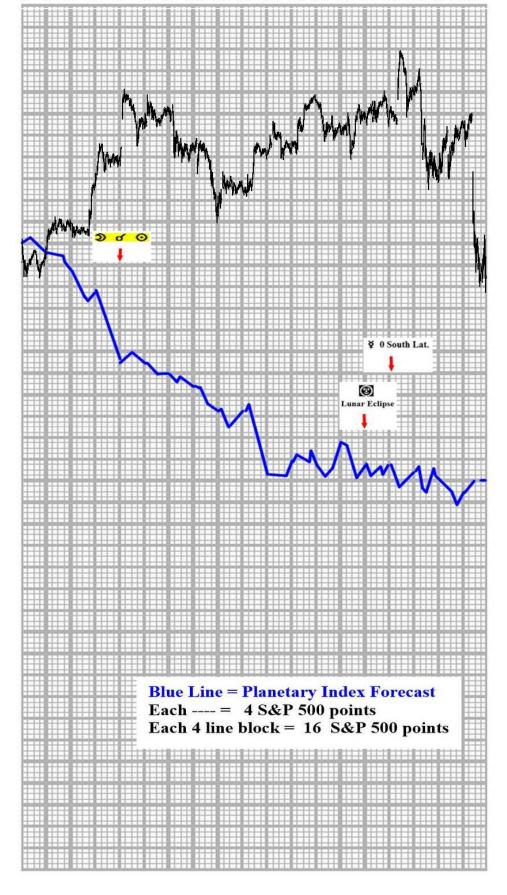


Thank You!

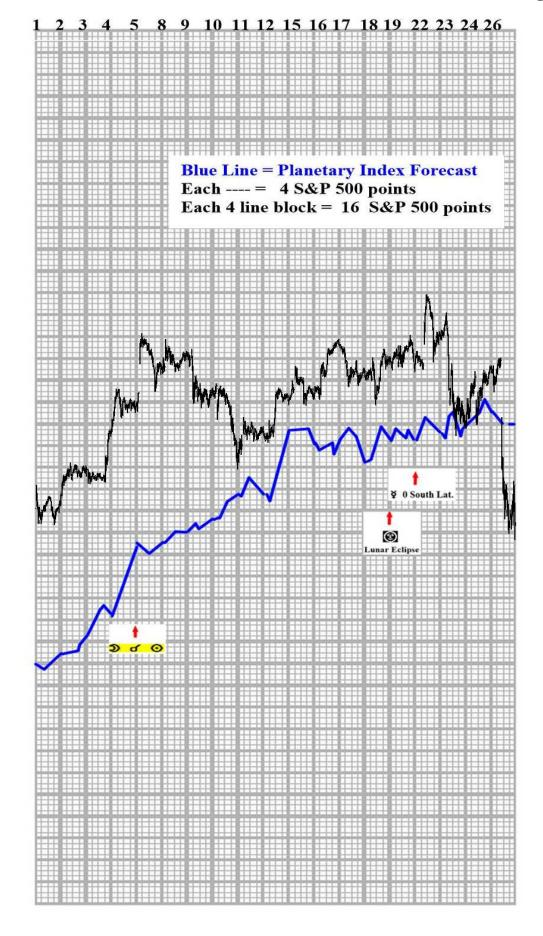
GOOD TRADING!

All of the material contained herein is the sole opinion of Norm Winski, the publisher of Astro-Trend Publication. Norm Winski will not be held responsible for accidental oversights, typos, or incorrect information from any sources that generate any of the opinions and comments found in this publication. Futures, Options on futures, and Forex trading carry significant risk, and is not for every investor. Only risk capital should be used. Past performance is not necessarily indicative of future results. Any person who chooses to use this information as a basis for any of their trading assumes all the liability and risk for themselves and hereby and absolutely agrees to indemnify and hold harmless Norm Winski. Risk may be more than the funds deposited in a trading account.

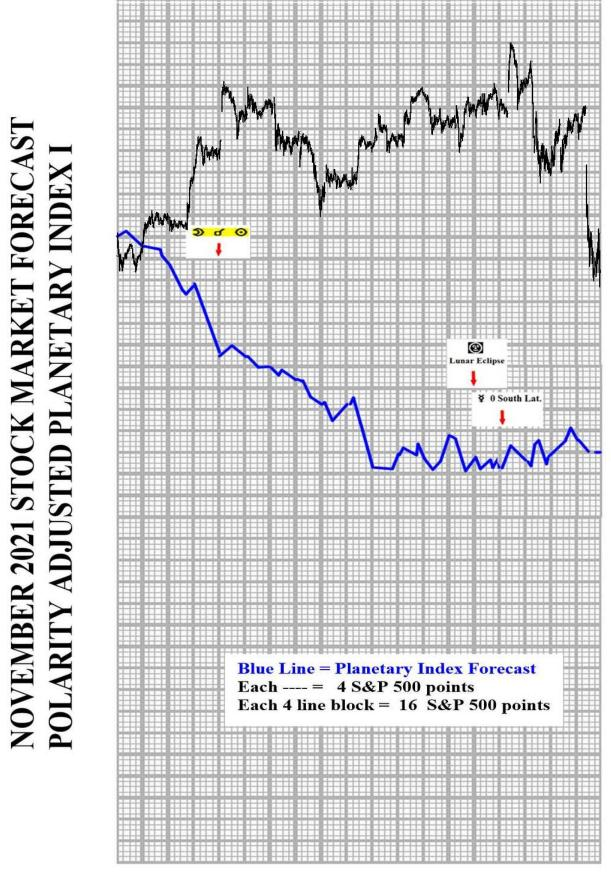
ASTRO-TREND NOVEMBER 2021 STOCK MARKET FORECAST PLANETARY INDEX



ASTRO-TREND NOVEMBER 2021 STOCK MARKET FORECAST PLANETARY INDEX INVERTED

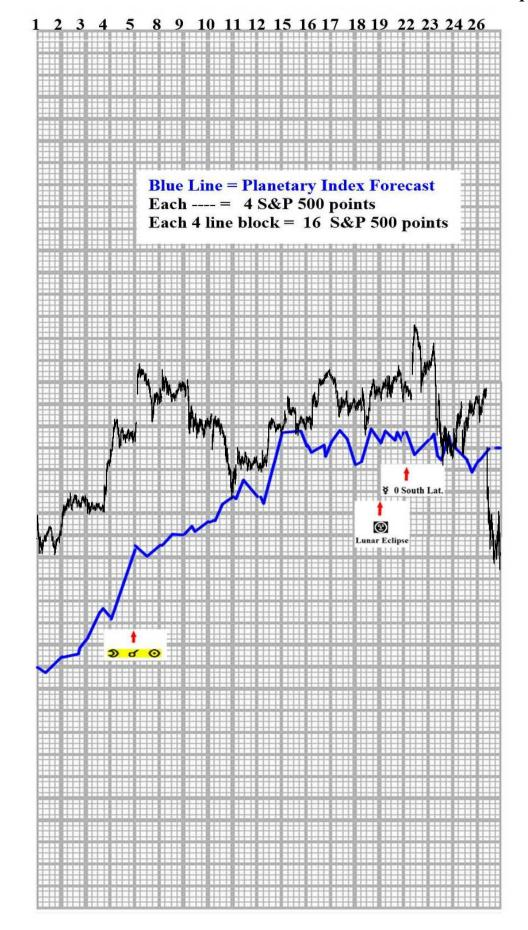


1 2 3 4 5 8 9 10 11 12 15 16 17 18 19 22 23 24 26



ASIKO-IKEND

NOVEMBER 2021 STOCK MARKET FORECAST POLARITY ADJUSTED PLANETARY INDEX I ASIKO-IKEND



November 2021 Planetary Index &

November 2021 Fibonacci Composite Averages



Inverted November 2021 Planetary Index &

November 2021 Fibonacci Composite Averages

11 12 15 16 17 18 19 22 23 24 26 **Planetary Index = Solid Line Fibonacci Comps. = Dotted Lines S&P 500 10 min. = Black Bars** ¥ 0 South I

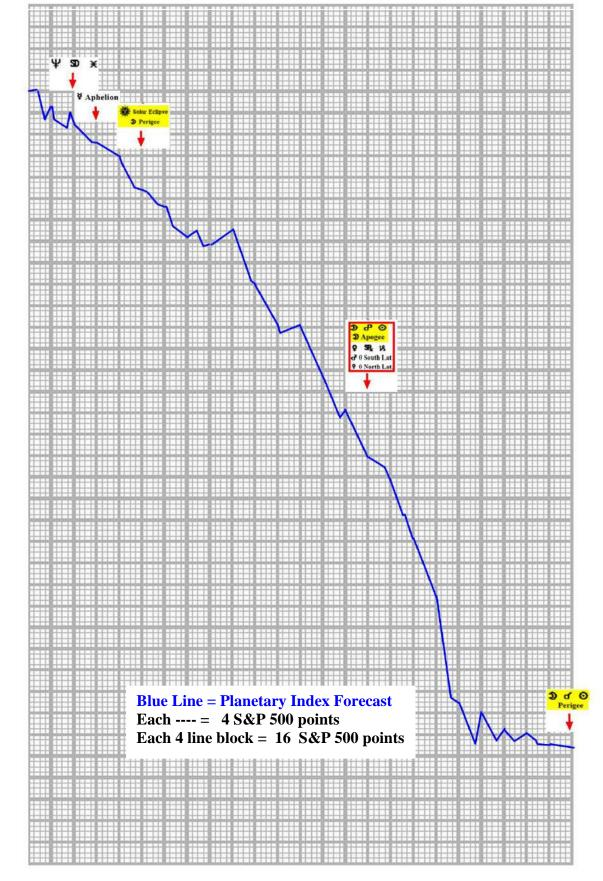
December 2021

ASTRO-TREND KEY DATE ACTIVITY CALENDAR 30 2 17 20 27 29 1 6 14 15 16 21 22 23 28 30 31 <u>x</u> | CATTLE <u>×</u> | Х X $\mathbf{x}\mathbf{x}$ Х X xx X X \mathbf{x} X X X \mathbf{x} X X $\mathbf{x}\mathbf{x}\mathbf{x}$ X x 8 8 8 12 8 8 12 8 16 46 24 COCOA X X Х X X X X \mathbf{x} <u>x</u> | x x x \mathbf{x} X \mathbf{x} $1\overline{2}$ $1\overline{2}$ $2\overline{2}$ 10 8 12 8 <u>x</u> COFFEE Х Х Х Х Х Х X Х Х Х Х \mathbf{x} x \mathbf{x} \mathbf{x} \mathbf{x} 8 $1\overline{2}$ 28 32 8 8 26 20 <u>x</u> X COPPER Х Х Х Х Х Х $\mathbf{x}\mathbf{x}$ Х x \mathbf{x} \mathbf{x} Х x \mathbf{x} x x $\mathbf{x}\mathbf{x}$ x x \mathbf{x} 12 $1\overline{2}$ 16 $1\overline{2}$ 46 16 8 44 16 <u>x</u> 36 <u>x</u> 8 xxX<u>x</u> | 2<u>x</u> CORN <u>×</u> X X X X x x X $1\overline{2}$ 20 $1\overline{0}$ <u>2</u>6 20 X х COTTON Хх Х Х Х Х Х X Х Х $\mathbf{x}\mathbf{x}$ X \mathbf{x} \mathbf{x} Х \mathbf{x} XXX x x $1\overline{2}$ Ī 12 8 8 8 8 8 16 8 46 24 16 CI/CRB <u>x</u> X Х Х Х Х X \mathbf{x} x x \mathbf{x} $\mathbf{x}\mathbf{x}$ x Х x Х 8 32 8 12 20 18 34 14 20 GOLD Х Х <u>x</u> | Х x x \mathbf{x} x 32 <u>1</u>8 20 HOGS Х Х Х \mathbf{x} \mathbf{x} Х \mathbf{x} Х Х Х x Х Х $1\overline{2}$ $1\overline{2}$ $1\overline{2}$ 8 8 22 10 JUPITER x LUNAR Х X X X 8 8 MARS x x MERCURY NEPTUNE x 15 16 17 20 21 29 30 8 9 10 13 14 22 23 27 28 29 30 <u>x</u> OATS Х X Х Х Х Х x Х Х Х Х $\mathbf{x}\mathbf{x}$ Х Х Х Х \mathbf{x} Х Х 10 $1\overline{2}$ $1\overline{4}$ 32 36 24 8 14 10 30 20 24 <u>X</u> 8 OIL X X Х <u>×</u> Х X Х Х x \mathbf{x} x Х \mathbf{x} Х $|\mathbf{x}|$ $\mathbf{x}\mathbf{x}$ \mathbf{x} 32 14 10 20 12 20 18 30 OPEC Х X Х $\mathbf{x}\mathbf{x}$ X \mathbf{x} $\mathbf{x}\mathbf{x}$ x x 12 8 | OJ Х \mathbf{x} Х \mathbf{x} Х 32 20 18 SILVER X Х <u>x</u> | Х Xx Х 16 20 24 8 20 <u>×</u> <u>×</u> Х Х SOYBNS. Х Х Х Х xxXХ \mathbf{x} Х x 20 $1\overline{2}$ 28 20 $\frac{-}{24}$ 16 18 xx xxХ Х Х Х Х STOCKS XxxXХ Х \mathbf{x} $\mathbf{X} \times \mathbf{X}$ \mathbf{x} \mathbf{x} XXХ Х xxxX $\mathbf{x}\mathbf{x}$ $\mathbf{x}\mathbf{x}$ $\mathbf{x}\mathbf{x}$ Х Х $1\overline{6}$ 32 20 <u>1</u>8 14 92 74 32 $2\overline{0}$ 44 18 8 42 18 26 14 50 24 20 24 12 24 X Х X Х Х SUGAR x \mathbf{x} x x x x x Х x <u>x</u> x Х \mathbf{x} 8 $1\overline{2}$ 16 8 Х X Х X T-BONDS Xx Xx X Х Х Х xx XХ xxxxXX Х Х $\mathbf{x}\mathbf{x}$ \mathbf{x} \mathbf{x} Х <u>6</u>2 12 10 10 40 34 56 8 18 24 14 <u>x</u> **VENUS** x WHEAT X xx x X Х X \mathbf{x} <u>x x | </u> Х X Х x X Х $|\mathbf{x}\mathbf{x}\mathbf{X}|$ $X \times X$ Х Х Х Х 52 8 20 32 12 16 8 | 16 14 12 2 3 9 10 13 14 15 16 17 20 21 22 23 27 28 29 8 30 = Important CIT; X = Very Important CIT; X = Major CIT LEGEND: x = CIT;

December 2021

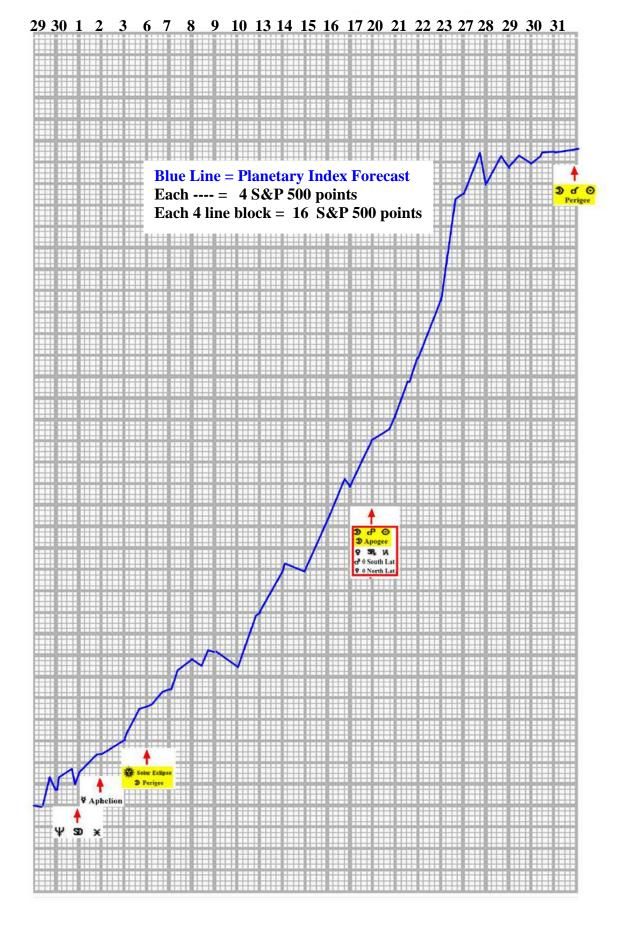
ASTRO-TREND KEY DATE ACTIVITY CALENDAR 3 6 15 16 22 23 27 AUSTRL. X Х Х xxX x 12 10 10 12 Х <u>x</u> 8 10 **AUSSIE**\$ \mathbf{x} x xX-XX Х Х Х 8 16 8 X CANADA Х Х x 10 C-BANK Х Х Х x Х Х x 8 **GERMNY** Х x Х x Х XX XX Х 14 10 12 **EURO** Х XX xxx+X++X+X+X <u>| x</u> 8 8 8 | 8 8 **EURBNK** Х x x X $\mathbf{x}\mathbf{x}$ x Х х Х 8 **JAPAN** Х Х Х X x 12 X xX J-BANK Х <u>x</u> | \mathbf{x} \mathbf{x} Х Х \mathbf{x} \mathbf{x} x $1\overline{4}$ 20 J.YEN X x х Х x 8 <u>x</u> | X TK.S.E. X \mathbf{x} Х Х Х \mathbf{x} \mathbf{x} x Х X |X 8 8 8 8 $1\overline{4}$ 16 X SWITZ. <u>x</u> 8 X <u>x</u> | X x |X x x <u>x</u> | $\mathbf{x}\mathbf{x}$ $|\mathbf{x}|$ x \mathbf{x} \mathbf{x} 10 SF Х Х Х \mathbf{x} \mathbf{x} \mathbf{x} \mathbf{x} \mathbf{x} \mathbf{x} x x 14 30 10 22 27 9 14 15 16 17 20 21 23 28 29 30 6 8 13 31 UK X -x X x x Х 8 8 18 X BNK.EN. Х X x 10 12 BnkE/Fd X Х Х Х x X 8 12 10 US Х х х x X x x x 8 X X X х xxUS FED Х Х X X x x x 12 8 POWELL X Х x 14 <u>X</u> 8 Х US \$ xx XxX X X Х XxX xxxХ Х Х $\mathbf{x}\mathbf{x}$ X Х X Х $\mathbf{x}\mathbf{x}$ Х $\mathbf{x}\mathbf{x}$ x \mathbf{x} $\mathbf{x}\mathbf{x}$ 12 $\overline{1}01\overline{0}$ 16 30 14 8 28 12 24 44 14 16 26 10 NYSE х X <u>×</u> | х x Х X x $1\overline{0}$ DJIA $X \times X$ Х X X X $\frac{\mathbf{x}}{|}$ $\frac{\mathbf{x}}{\mathsf{T}}$ X Х <u>x</u> | \mathbf{x} x x x $\mathbf{x}\mathbf{x}$ x $1\overline{2}$ 12 $1\overline{0}$ 14 $\overline{1}_{2}$ S&P500 xXX Х X x <u>x</u> | $\mathbf{x}\mathbf{x}$ X X x x \mathbf{x} x 8 16 10 8 NASD xX X X x <u>x</u> | \mathbf{x} 8 $\overline{1}0$ 10 STOX Х Х Х Х Х $\mathbf{x}\mathbf{x}$ X X x XXX \mathbf{x} x x x 8 WLBNKS Х x xXХ x \mathbf{x} \mathbf{x} \mathbf{x} x x x x x x \mathbf{x} $\mathbf{x}\mathbf{x}$ 8 10 13 14 15 16 17 20 21 22 27 28 30 23 Important CIT; X = Very Important CIT; X

29 30 1 2 3 6 7 8 9 10 13 14 15 16 17 20 21 22 23 27 28 29 30 31

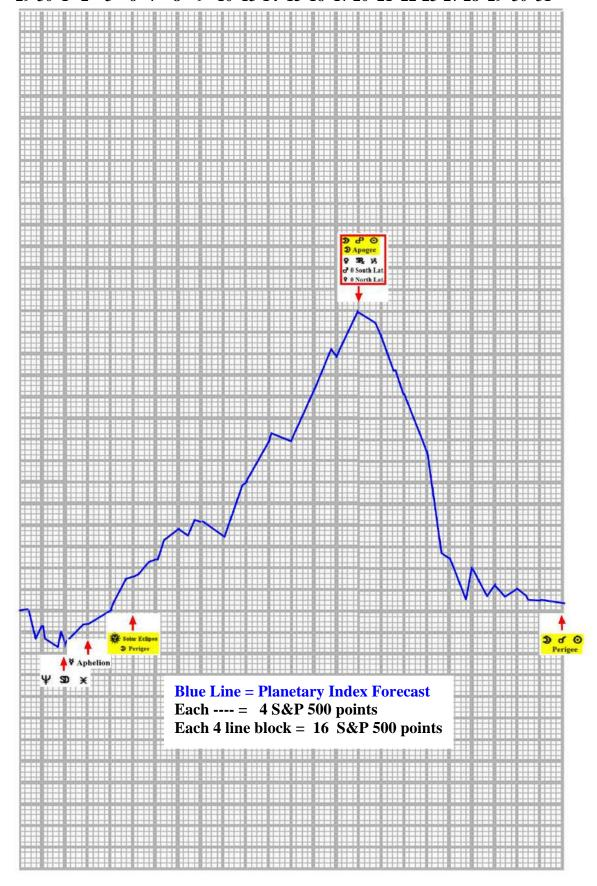


ASTRO-TREND
DECEMBER 2021STOCK MARKET FORECAST
PLANETARY INDEX

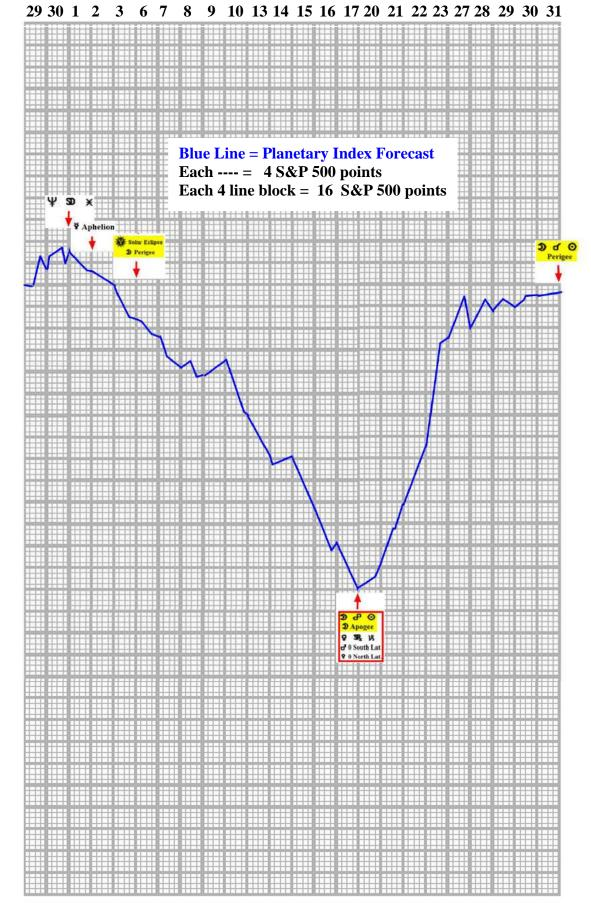
DECEMBER 2021STOCK MARKET FORECAST PLANETARY INDEX INVERTED **ASTRO-TREND**



ASTRO-TREND DECEMBER 2021STOCK MARKET FORECAST POLARITY ADJUSTED PLANETARY INDEX I

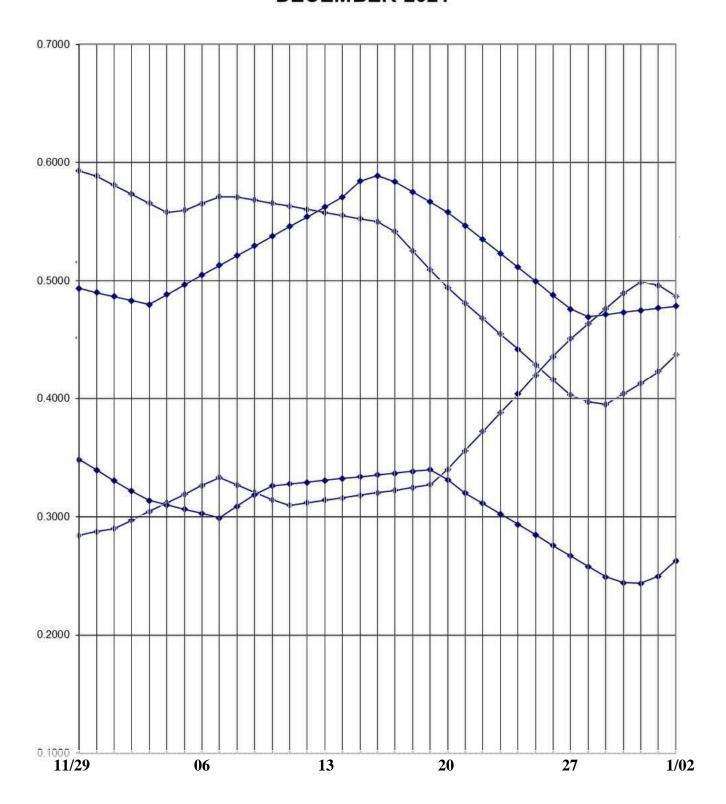


ASTRO-TREND DECEMBER 2021STOCK MARKET FORECAST POLARITY ADJUSTED PLANETARY INDEX II



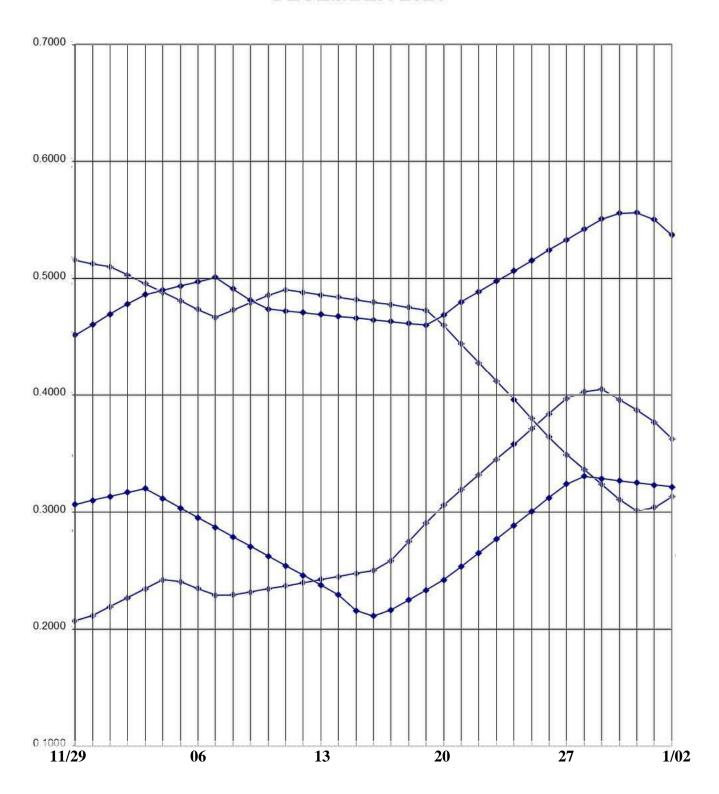
FIBONACCI COMPOSITE AVERAGE

DECEMBER 2021



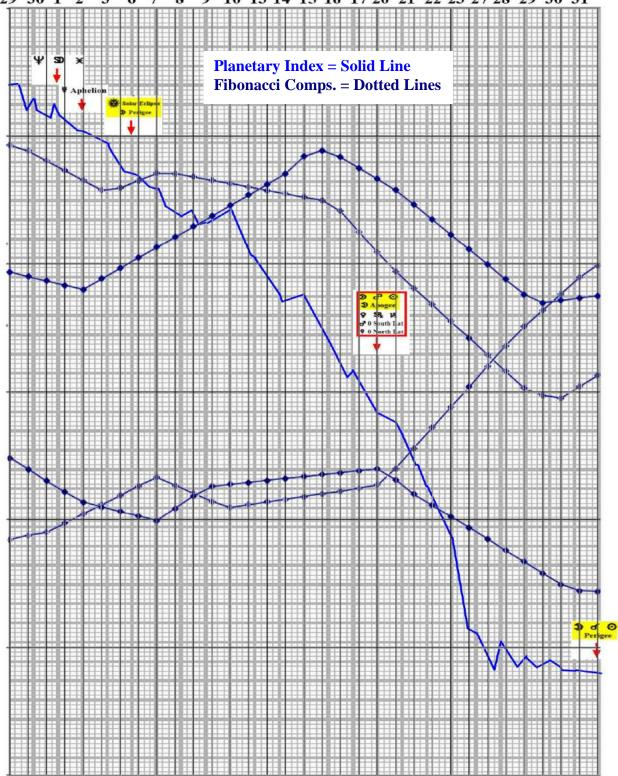
INVERTED FIBONACCI COMPOSITE AVERAGES

DECEMBER 2021



December 2021 Planetary Index & December 2021 Fibonacci Composite Averages

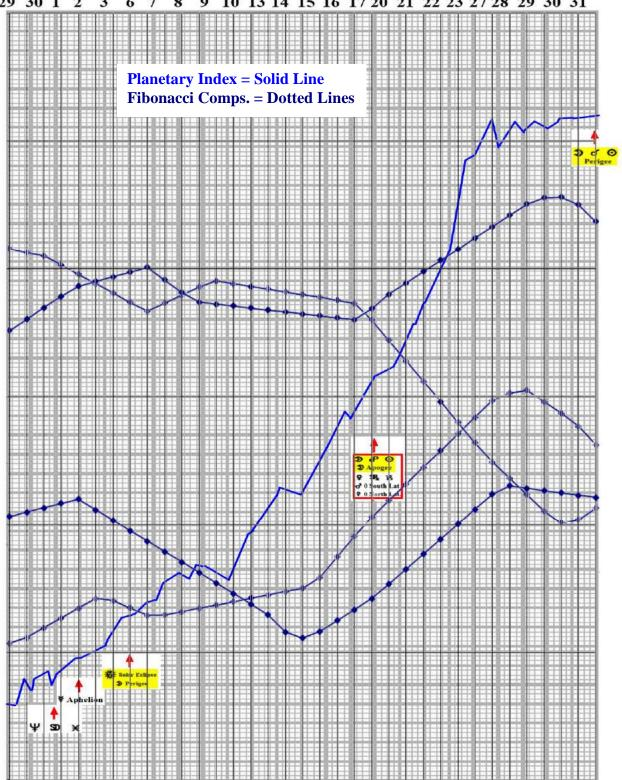
29 30 1 2 3 6 7 8 9 10 13 14 15 16 17 20 21 22 23 27 28 29 30 31



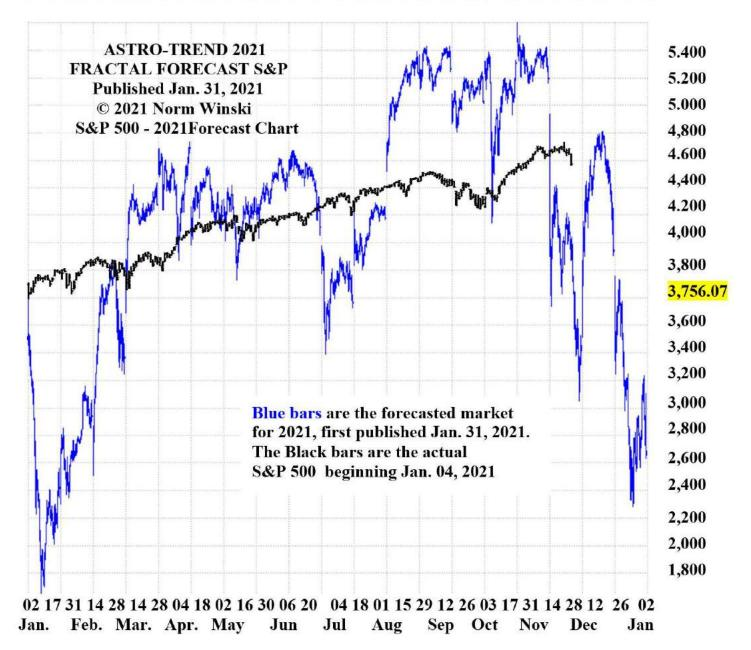
Inverted December 2021 Planetary Index &

December 2021 Fibonacci Composite Averages

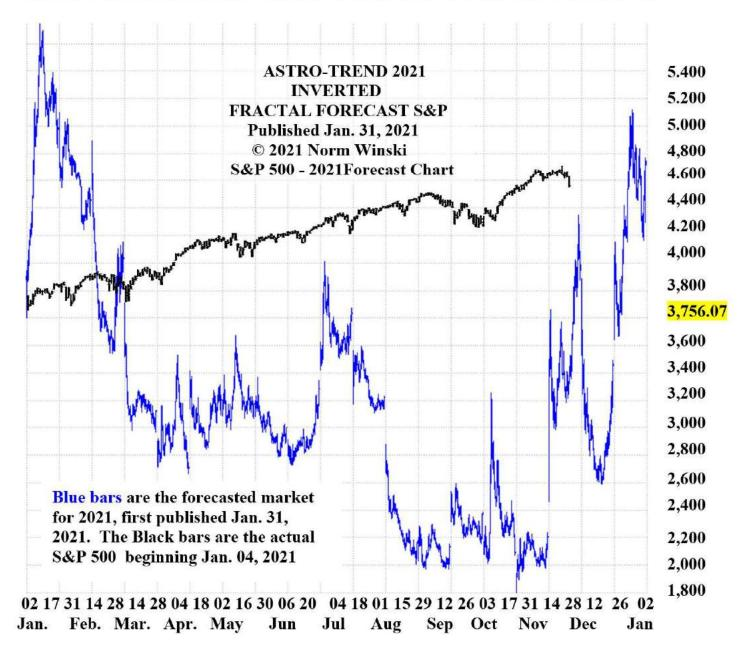
29 30 1 2 3 6 7 8 9 10 13 14 15 16 17 20 21 22 23 27 28 29 30 31



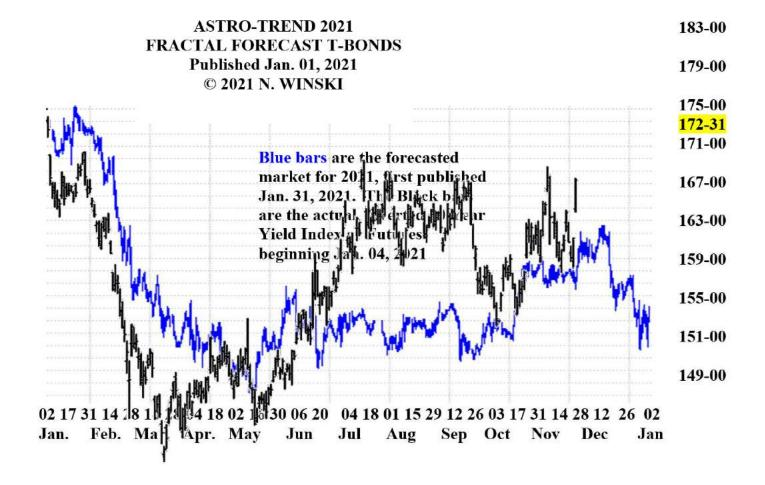
Jan. Feb. Mar. Apr. May Jun Jul Aug Sep Oct Nov Dec Jan 02 17 31 14 28 14 28 04 18 02 16 30 06 20 04 18 01 15 29 12 26 03 17 31 14 28 12 26 02



Jan. Feb. Mar. Apr. May Jun Jul Aug Sep Oct Nov Dec Jan 02 17 31 14 28 14 28 04 18 02 16 30 06 20 04 18 01 15 29 12 26 03 17 31 14 28 12 26 02

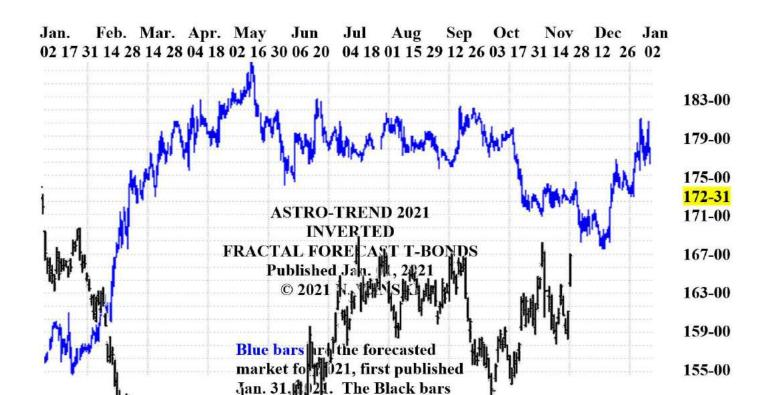


Jan. Feb. Mar. Apr. May Jun Jul Aug Sep Oct Nov Dec Jan 02 17 31 14 28 14 28 04 18 02 16 30 06 20 04 18 01 15 29 12 26 03 17 31 14 28 12 26 02



151-00

149-00



tual inverted 30 Year

02 17 31 14 28 1 25 04 18 02 16 30 06 20 04 18 01 15 29 12 26 03 17 31 14 28 12 26 02 Jan. Feb. Mar. Apr. May Jun Jul Aug Sep Oct Nov Dec Jan

hdex or Futures ng Jan. 04, 2021